### New York Annual Poverty Report

New York State Community Action Association

### **Helping People**



**Changing Lives** 



### New York State Community Action Association's

### **Board of Directors**

The NYSCAA board of Directors is made up of dedicated individuals from NYSCAA's member agencies. Board members are Executive Directors and key staff from New York State Community Action Agencies, and a representative from the New York State Weatherization Directors Association.

**Officers:** 

President – Laura Rossman, Pro Action of Steuben & Yates, Inc. Vice President – Lindy Glennon, Cortland county Community Action Program, Inc. Treasurer – Mike Bobbitt, NYC Department of Youth and Community Development Secretary – Laurie Piccolo, Cayuga/Seneca Community Action Agency, Inc. Immediate Past President – Alan Jones, Adirondack Community Action Programs, Inc.

At Large:

Elizabeth Carlton Spira, Community Action Partnership for Dutchess County, Inc. Janelle Cooper, Wayne County Action Agency, Inc. Diane Cooper-Currier, Oswego county Opportunities, Inc. Lee A. Dillon, Tompkins Community Action, Inc. Ed Fancher, Community Action of Orleans and Genesee L. Nathan Hare, Community Action Organization of Erie County, Inc. Dan Maskin, Opportunities for Otsego, Inc. Debra Schimpf, Schenectady Community Action Program, Inc. Naimah Sierra, Action for a Better Community, Inc. Tina Sharpe, Columbia Opportunities, Inc. Amy Turner, Mohawk Valley Community Action Agency, Inc. Denis Wilson, Fulmont Community Action Agency, Inc.

NYSWDA Representative:

Joe Maggiore, Delaware Opportunities, Inc.



Dear Colleague:

We are pleased to release this 11<sup>th</sup> Annual New York State Poverty Report. This Report is designed to be a useful resource for New York's Community Action Agencies, community based organizations, policy makers, advocates, community coalitions, and the general public. While the Report is not designed to recommend specific policy or system changes, it does provide essential data that we believe will inform dialogue about how to address the complex issue of poverty. It is our goal to provide the information needed to enhance the capacity of agencies to serve as effective, responsive community resources in the fight against poverty.

The key to the data is found on page two and also page 114. This Report is based on the American Communities Survey data that the US Census Bureau aggregates in five year reports. This report relied on the 2012-2016 reports.

Please note: many schools in high poverty districts have adopted the Community Eligibility Provision (CEP), making all students eligible for free lunch, the 100% eligibility rates for those schools may impact county rates.

A digital copy of the Report can be found on the NYSCAA website at https://nyscommunityaction.org/poverty-in-new-york/povertydata/. Please feel free to download the entire report or specific county profiles.

As always, we welcome your feedback about the Report and can be reached directly from our homepage at www.nyscommunityaction.org or by phone at 518.690.0491.

Sincerely,

Karla M. Digerolamo

Karla Digirolamo, CEO New York State Community Action Association

#### Maps:

On each county profile page, the map of NYS is included, with the county highlighted in red. The inset map shows the county map with the county seat noted. On city profile pages, the map of NYS is again included, with the county highlighted in grey and the cities noted in red. Inset map is the county, with cities noted.

#### **Population Data:**

The population is the official count of people from the US Census Bureau's (USCB) BO1003 report.

The Population for Whom Status is Determined reflects the size of census samples and is provided in USCB report S1701.

#### **Poverty Data:**

The poverty rate includes all individuals living in poverty. The numbers are then broken down in three other categories: children under 18, adults over 25 and adults over 65.

The percentage of each group living in poverty is followed by the number of individuals that percentage represents.

Families in Poverty Data is from USCB Report S1702 and indicates the percentage of all families with a female head of household and at least one child under 18 who is living in poverty.

ALL Census Reports cited are from the American Communities Survey FIVE year estimates (2012 - 2016). Access these reports at: <u>factfinder2.census.gov</u>



#### Please see <u>census.gov</u> for more specific definitions for any of the data sourced from USCB reports.

### Race & Poverty Data

Data on race is based on self-identification. There are a minimum of five categories from which to select, including White and Black/African American. People are able to selfidentify as more than one race. People who identify their origin as Hispanic, Latino or Spanish may be of any race. The data is from USCB Report S1701.



**Education & Poverty Data** 



The top numbers provided, next to the dark blue squares, indicate the total for each category, as a percentage of the entire population and number of individuals. The number below, next to the lighter square, shows the percentage of all people in that category living in poverty and total number of individuals that indicates. This data is from USCB Report S1701.

### **Income** & Poverty Data



**Median Income** - Total income is the sum of the amounts reported for wage/salary income, self employment income, interest, dividends, rental income, royalty income, income from estates or trusts, Social Security or Railroad Retirement income, Supplementary Social Security, public assistance or welfare payments, retirement/survivor/disability pensions and all other income. The data is from USCB Report S1501.

Living Wage - The wage listed is the wage an individual would need to earn as the sole provider for a household consisting of themselves and one child based on the typical expenses in that county or city. This wage is a minimum estimate of the cost of living for a low wage family. Data from Massachusetts Institute of Technology Living Wage Calculator (livingwage.mit.edu), released in January, 2018.

**Hourly Wage -** The hourly rate listed is that which one person would need to earn working year round, 40 hours per week in order to afford a two bedroom apartment at the fair market rate (FMR) for that county, assuming 30% of income is spent on housing. Data is provided by the National Low Income Housing Coalition's report: Out of Reach 2016 (www.nlihc.org).

### Health & Poverty

Based on self reporting this includes people who have: insurance from a current/former employer, insurance purchased directly from an insurance company, Medicare, Medicaid, Medical Assistance, any government assistance plan for people with low income or disability, TRICARE or military health care, VA, Indian Health Service or any other type of health insurance or health coverage plan. Data from USCB Report S2701.

### Free/Reduced



Of students who attend public schools where National School Lunch Program (NSLP) is o ered, the percentage of enrollment that is eligible for free or reduced lunches. This does not represent those attending charter schools or schools that do not administer NSLP. Data from New York State Education Department (NYSED), reporting students eligible for NSLP during January 2017.

**Female Head of Household** Of all households with a female head of household and children under 18, this is the percentage living in poverty. The data is from USCB Report S1702.

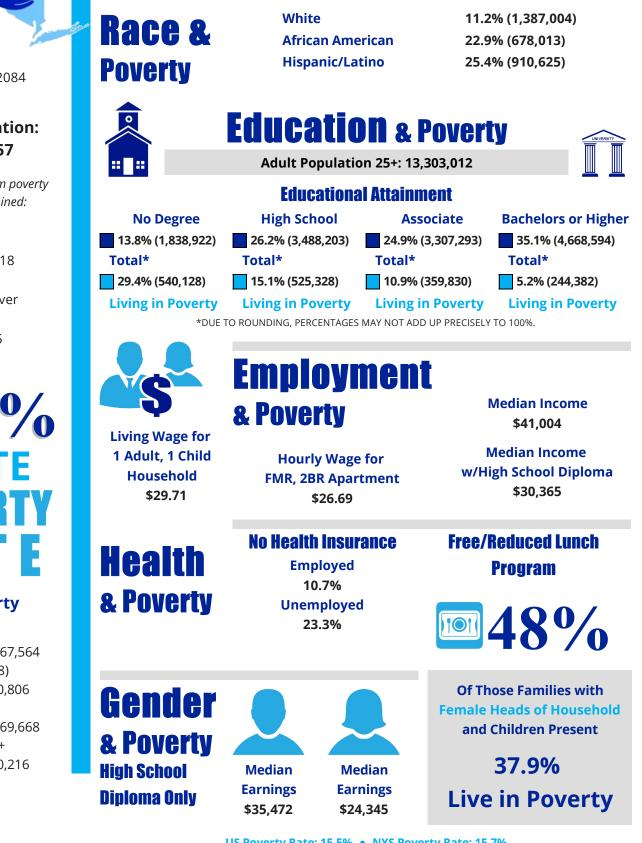
### New York State Profile



### New York State

### **New York State Community Action Association**

www.nyscommunityaction.org



2 Charles Blvd. Guilderland, NY 12084 518-690-0491

#### **State Population:** 19,697,457

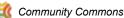
Population for whom poverty status is determined: Overall 19.186.062 Population Under 18 4,154,193 Population 25 & Over 13,303,012 Population over 65 2,797,589



#### **Living In Poverty**

Individuals 15.5% 2,967,564 Children (Under 18) 21.9% 910,806 Adults 25+ 12.6% 1,669,668 Senior Citizens 65+ 11.5% 320,216

US Poverty Rate: 15.5% • NYS Poverty Rate: 15.7%



### **County Profiles**



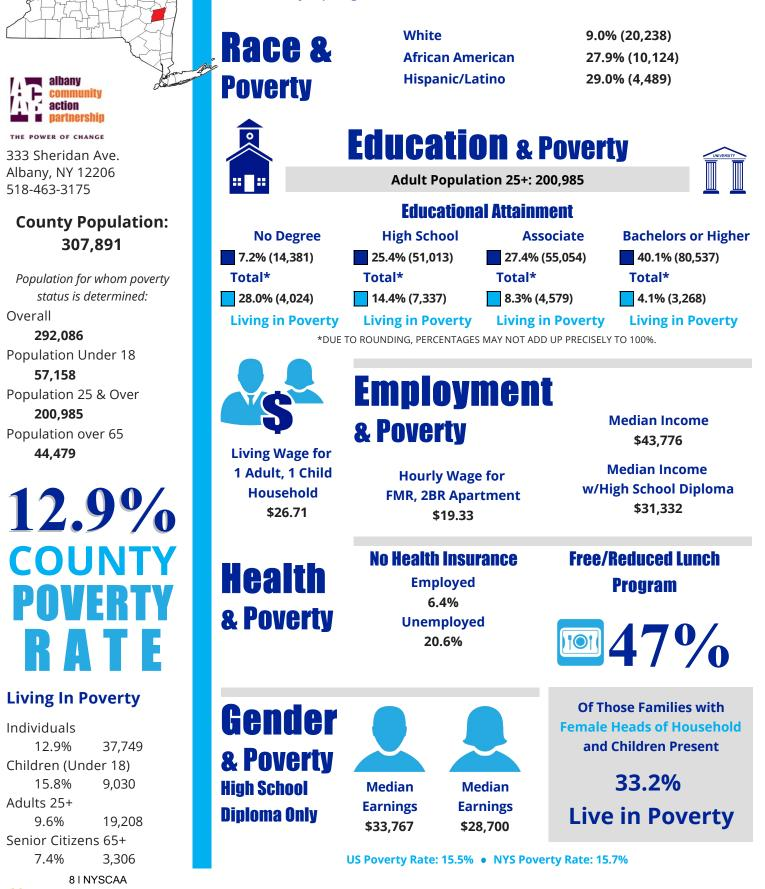
### **Albany County** Albany Community Action Partnership

www.albanycap.org

Albany

ALBANY

Community Commons





ACCORD Corporation 84 Schuyler Street Belmont, NY 14813

585-268-7605

County Population: 47,700

Population for whom poverty status is determined: Overall **42,669** Population Under 18 **9,517** 

Population 25 & Over **29,971** Population over 65 **7,687** 

17.1% County poverty R A T E

#### **Living In Poverty**

Individuals 17.1% 7,284 Children (Under 18) 26.6% 2,529 Adults 25+ 12.5% 3,753 Senior Citizens 65+ 7.9% 607

	Allegany (	County						
	ACCORD Corporation							
	•							
	www.accordcorp.	org						
		White		16 9%	(7,021)			
	Race &	African Am	nerican	27.7%				
AS R	2	Hispanic/L		50.1%				
	Poverty							
<b>Education</b> & Poverty								
Adult Population 25+: 29,971								
	Educational Attainment							
	No Degree 10.9% (3,262)	High School 37.5% (11,239)	ASSOCIA 30.9% (9,27	_	Bachelors or Higher 20.7% (6,199)			
	Total*	Total*	Total*	)	Total*			
	25.9% (845)	14.5% (1,624)	11.2% (1,03	34)	4.0% (250)			
	Living in Poverty	Living in Poverty		-	Living in Poverty			
*DUE TO ROUNDING, PERCENTAGES MAY NOT ADD UP PRECISELY TO 100%.								
	Employment							
Madie					edian Income			
		& Poverty		\$30,512				
	Living Wage for							
	1 Adult, 1 Child	Hourly Wag		Median Income				
	Household	FMR, 2BR Apa		w/High School Diploma \$26,778				
	\$24.58	\$12.65		Ψ <b>20,</b> //0				
		No Health Insu	Irance	Free/Reduced Lunch				
	Health	Employed		Program				
		9.7%	-					
	& Poverty	Unemploye	ed 🖉					
	_	20.2%		10063%				
					se Families with			
	Gender				eads of Household			
					nildren Present			
	& Poverty							
	High School	Median M	ledian	4	7.2%			
	Diploma Only	Earnings Ea	rnings		n Poverty			
		\$35,126 \$1	18,833	LIVEI	roverty			
		US Poverty Rate: 15.5%	• NYS Poverty	Rate: 15.7%	6			



# BRONX

Department of Youth & Community Development

2 Lafayette St. 18th Fl. New York, NY 10007 646-343-6450

#### County Population: 1,436,785

Population for whom poverty status is determined: Overall

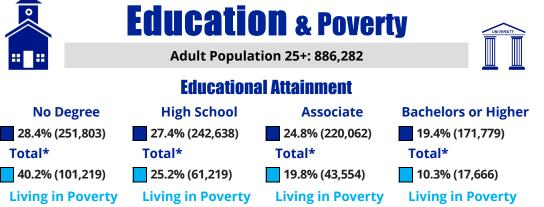
1,400,996 Population Under 18 358,865 Population 25 & Over 886,282 Population over 65 152,671

### 30.5% COUNTY POVERTY R A T E

#### **Living In Poverty**

Individuals 30.5% 427,715 Children (Under 18) 42.8% 153,664 Adults 25+ 25.2% 223,658 Senior Citizens 65+ 24.4% 37,185 10 I NYSCAA Community Commons

# Bronx County NYC Department of Youth & Community Development www.nyc.gov/html/dycd Race & Vhite 23.3% (65,956) African American 27.2% (125,936) Hispanic/Latino 35.9% (281,599)



\*DUE TO ROUNDING, PERCENTAGES MAY NOT ADD UP PRECISELY TO 100%.

Employment



Living Wage for 1 Adult, 1 Child Household \$30.86

### Hourly Wage for FMR, 2BR Apartment \$30.21

& Poverty

**Health** & Poverty No Health Insurance Employed 17.7% Unemployed 23.4%





#### \$30,396 Median Income

Median Income

Median Income w/High School Diploma \$25,902

### Free/Reduced Lunch Program



Of Those Families with Female Heads of Household and Children Present

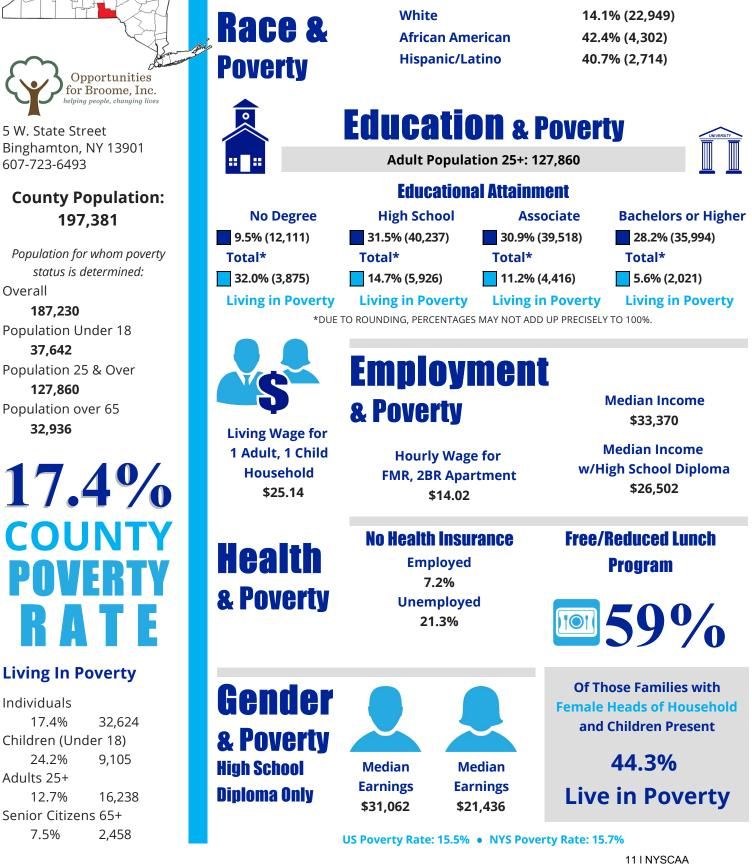
50.0% Live in Poverty

US Poverty Rate: 15.5% • NYS Poverty Rate: 15.7%

### **Broome County**

**Opportunities for Broome, Inc.** 

www.ofbonline.org



ROOME

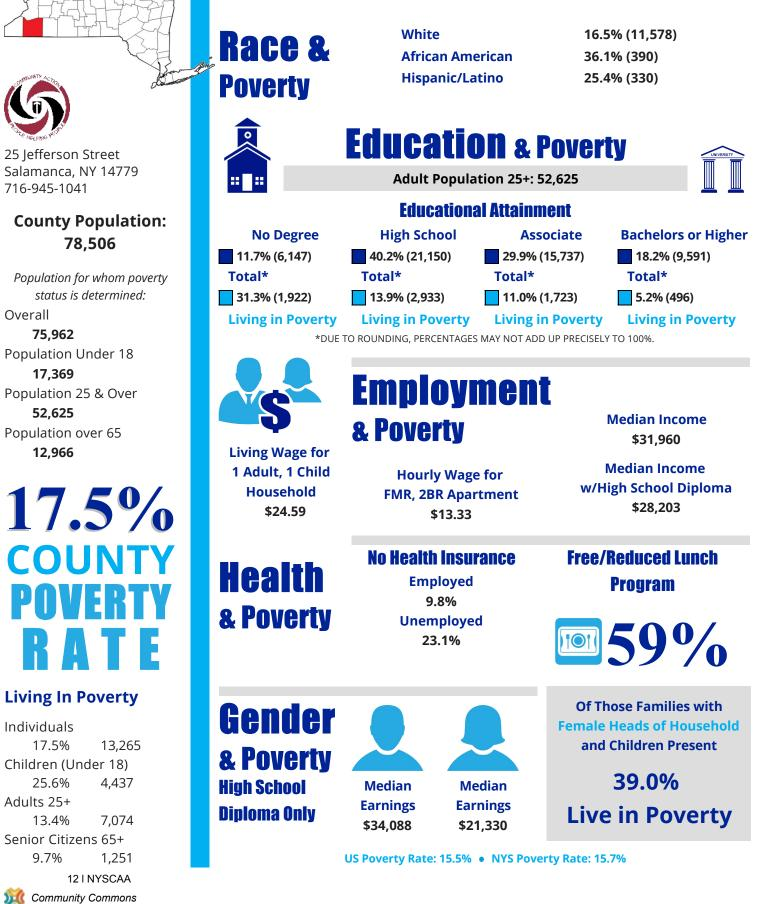
### Cattaraugus County

**Cattaraugus Community Action, Inc.** 

www.ccaction.org

CATTARAUGUS

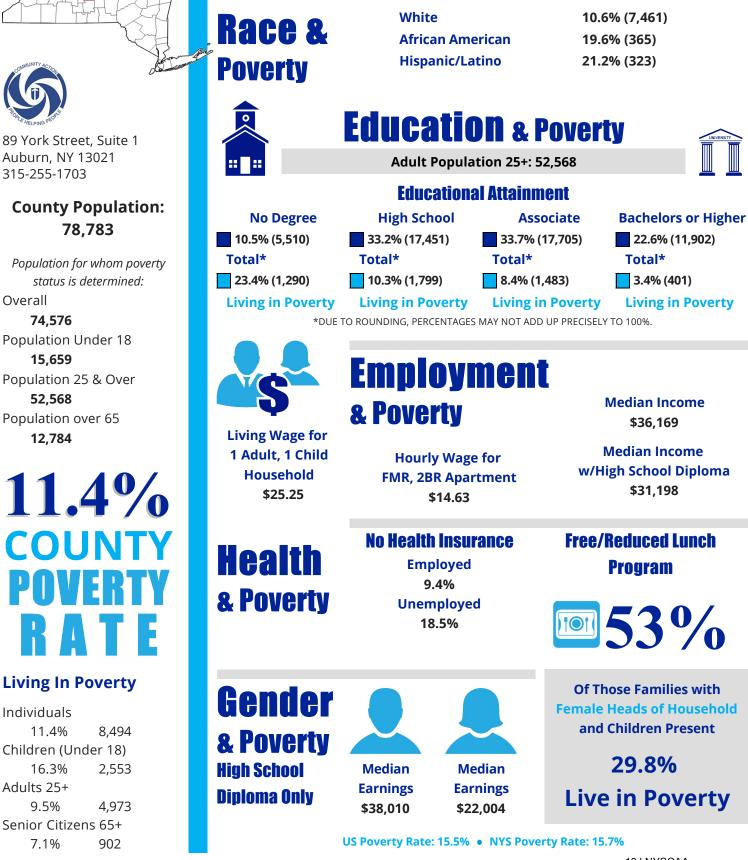
Little Valle



### Cayuga County

Cayuga/Seneca Community Action Agency, Inc.

www.cscaa.com

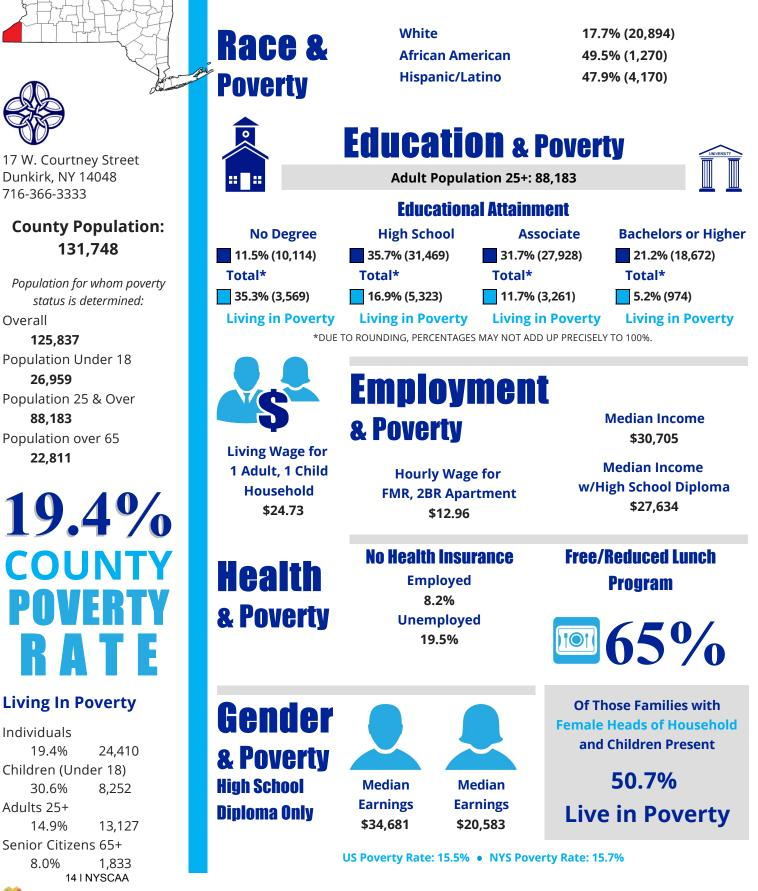


Overall

### Chautauqua County

Chautauqua Opportunities, Inc.

www.chautauquaopportunities.com

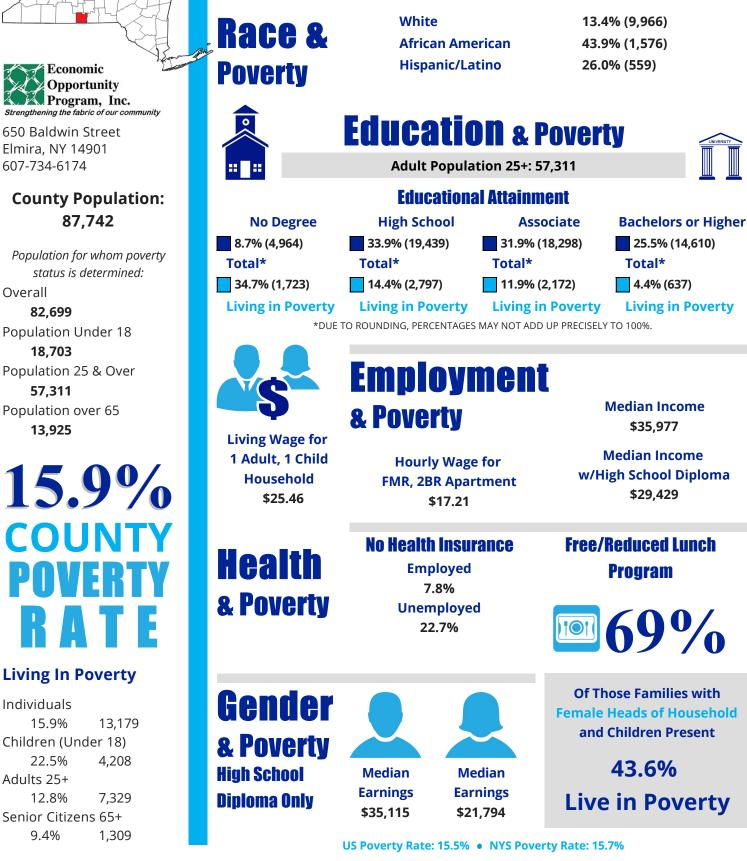


Community Commons

CHAUTAUQUA

### Chemung County

**Economic Opportunity Program, Inc. of Chemung and Schuyler Counties** www.cseop.org



Individuals

Adults 25+

15.9%

22.5%

12.8%

9.4%

HEMUN

Overall

82,699

18,703

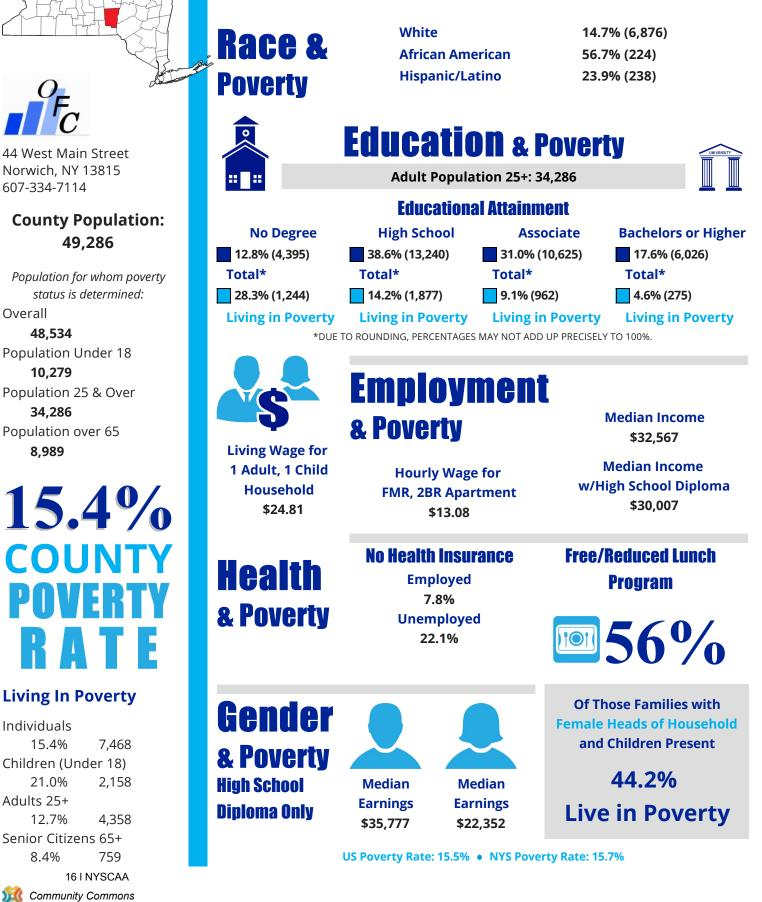
57.311

13,925

### Chenango County

**Opportunities for Chenango, Inc.** 

www.ofcinc.org

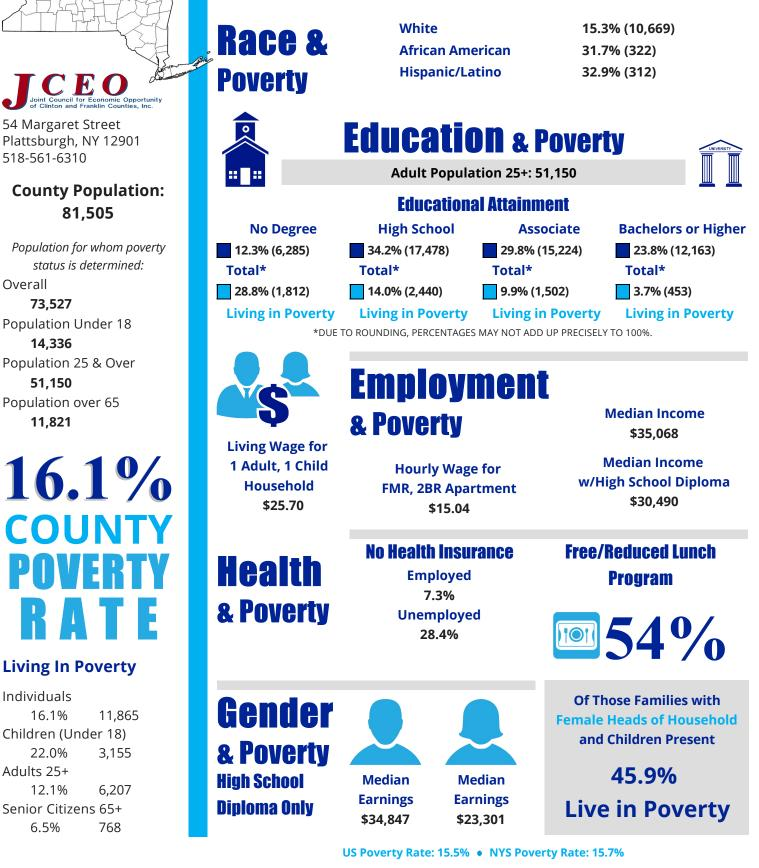


HENANGO

### **Clinton County**

JCEO of Clinton and Franklin Counties, Inc.

www.jceo.org



6.5%

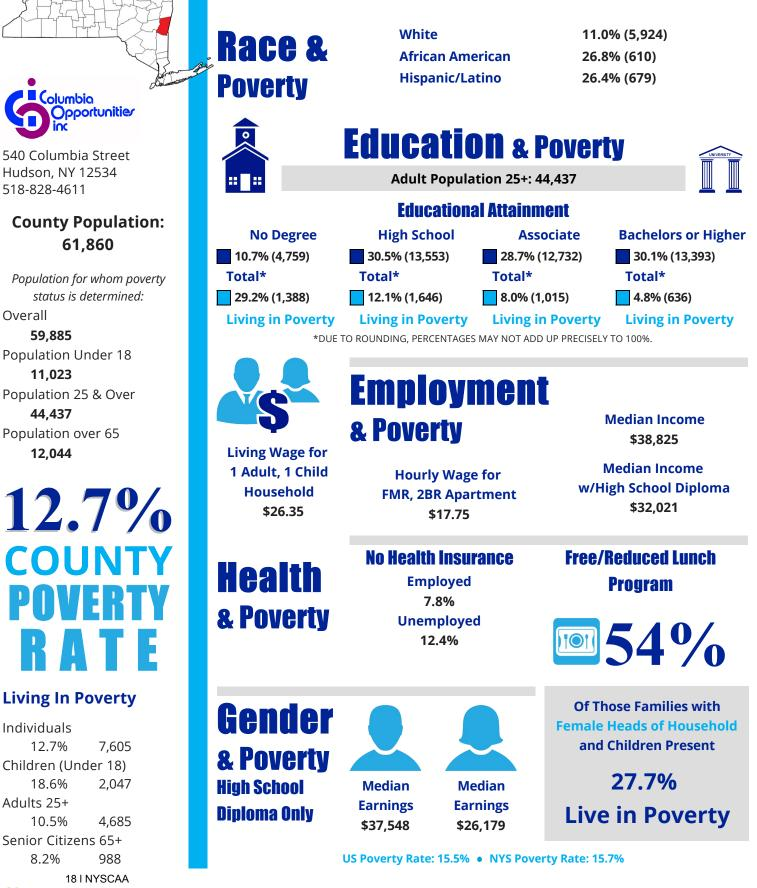
Plattsburgh CLINTON

Overall

### Columbia County

Columbia Opportunities, Inc.

www.columbiaopportunities.org



Community Commons

### **Cortland County CAPCO Cortland County Community Action Program, Inc.**

www.capco.org





ORTLAND

32 N. Main Street Cortland, NY 13045 607-753-6781

#### **County Population:** 48.713

Population for whom poverty status is determined: Overall

45,150 Population Under 18 9.350 Population 25 & Over 30,104 Population over 65 7.088

# 13.8% COUNTY

#### **Living In Poverty**

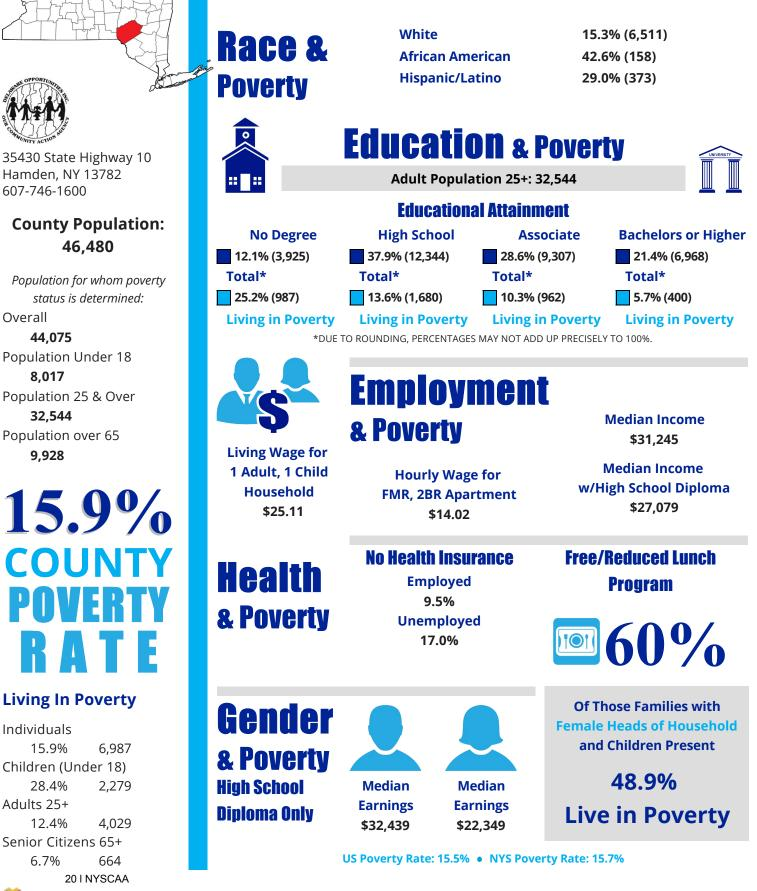
Individuals 13.8% Children (Under 18) 15.3% Adults 25+ 9.6% Senior Citizens 65+ 9.3%

Community Commons

### Delaware County

**Delaware Opportunities, Inc.** 

www.delawareopportunities.org

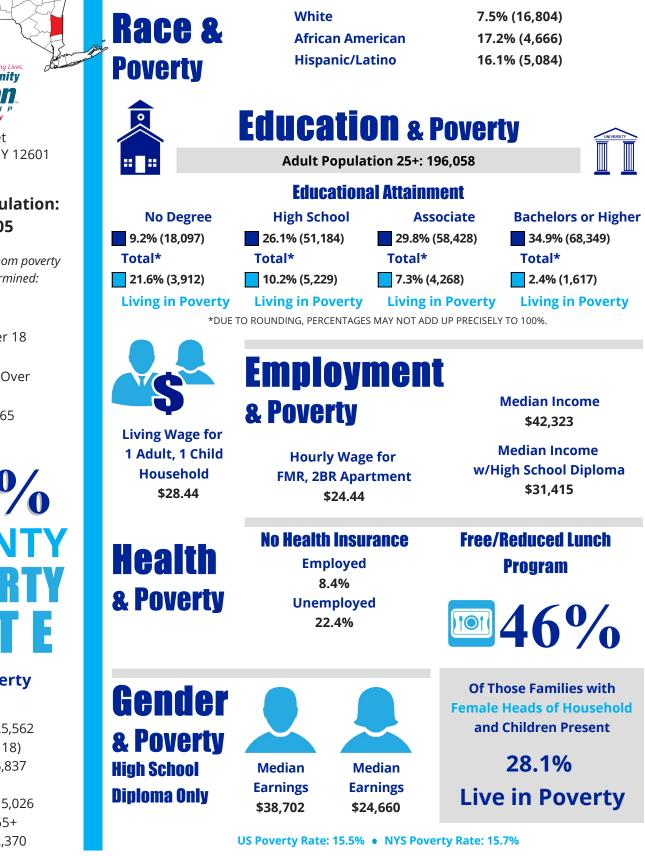


🕻 Community Commons

### Dutchess County

**Community Action Partnership for Dutchess County** 

www.dutchesscap.org





DUTCHESS

77 Cannon Street Poughkeepsie, NY 12601 845-452-5104

### County Population: 295,905

Population for whom poverty status is determined: Overall

279,264 Population Under 18 58,490 Population 25 & Over 196,058 Population over 65 43,967

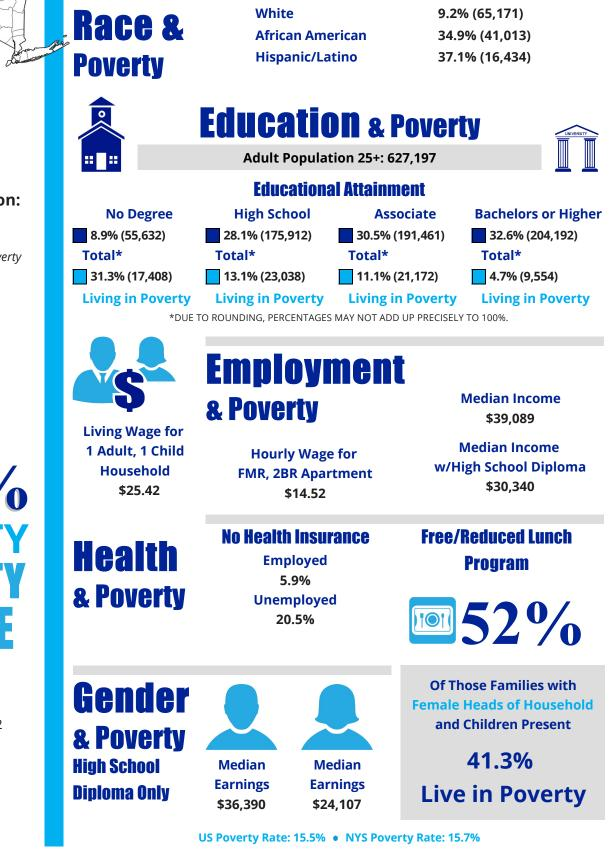
### 9.2% COUNTY POVERTY R A T E

#### **Living In Poverty**

Individuals 9.2% 25,562 Children (Under 18) 11.7% 6,837 Adults 25+ 7.7% 15,026 Senior Citizens 65+ 5.4% 2,370

Community Commons

### **Erie County Community Action Organization of Erie County, Inc.** www.caoec.org



45 Jewett Ave, Ste 150 Buffalo, NY 14214

716-881-5150

**County Population:** 922,129

Population for whom poverty status is determined: Overall 895.999 Population Under 18

188,447 Population 25 & Over 627,197 Population over 65 147,324

14.7% COUNTY E

#### Living In Poverty

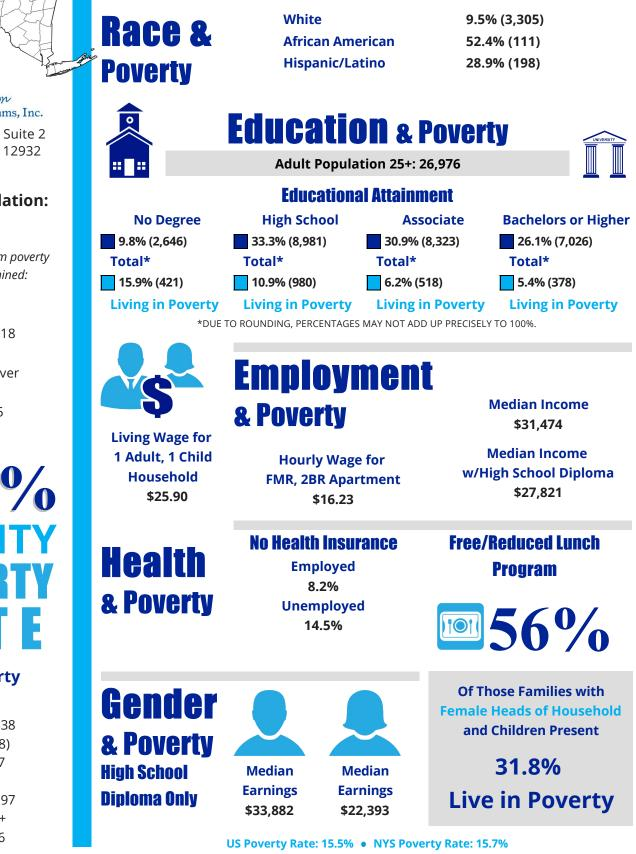
Individuals 14.7% 132.072 Children (Under 18) 22.1% 41,601 Adults 25+ 11.4% 71,172 Senior Citizens 65+ 8.5% 12.468 22 I NYSCAA Community Commons



### Essex County

Adirondack Community Action Programs, Inc.

www.acapinc.org



Adirondack Action Community Programs, Inc.

ESSEX

7572 Court Street, Suite 2 Elizabethtown, NY 12932 518-873-3207

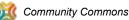
### County Population: 38,598

Population for whom poverty status is determined: Overall **36,118** Population Under 18 **6,514** Population 25 & Over **26,976** Population over 65 **7,881** 

10.1% County poverty R A T E

#### **Living In Poverty**

Individuals 10.1% 3,638 Children (Under 18) 13.2% 857 Adults 25+ 8.5% 2,297 Senior Citizens 65+ 5.5% 436



JCEO of Clinton and Franklin Counties, Inc

**Franklin County** 

www.jceo.org

Opportunity nties, Inc.

54 Margaret Street Plattsburgh, NY 12901 518-561-6310

#### **County Population:** 51,007

Population for whom poverty status is determined: Overall 45,272 **Population Under 18** 9,782 Population 25 & Over 31,968 Population over 65 7,477

19.2% COUNT RA

#### **Living In Poverty**

Individuals 19.2% 8,706 Children (Under 18) 27.1% 2,654 Adults 25+ 15.5% 4,960 Senior Citizens 65+ 10.3% 767

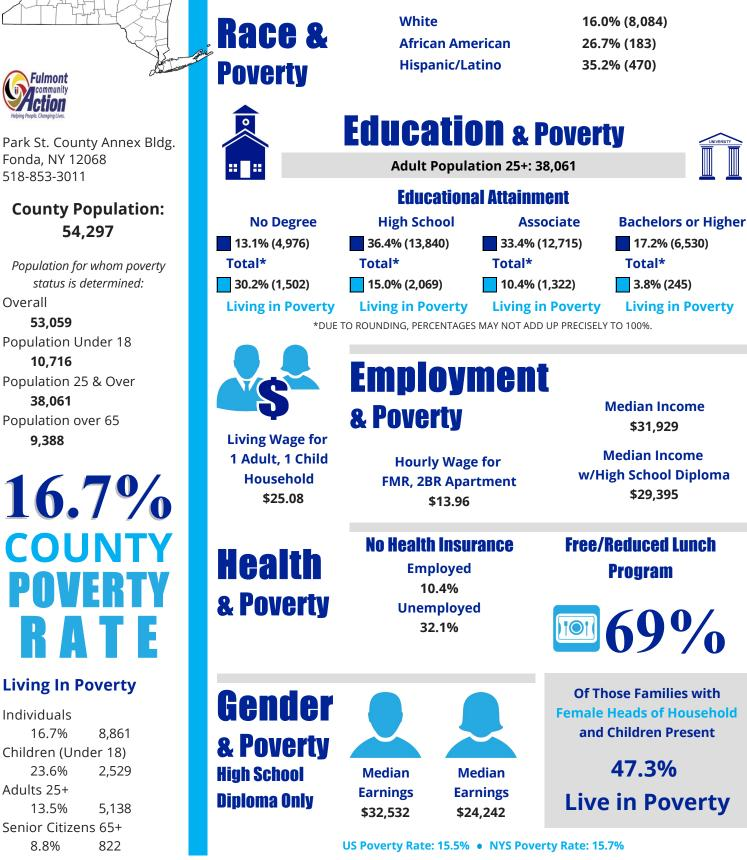
> 24 I NYSCAA Community Commons

<u>www.jceo.org</u>							
Raca o	White	18	.5% (7,404)				
<b>Race &amp;</b>	African Ame	erican 70	.9% (278)				
Poverty	Hispanic/La	tino 17	.9% (131)				
	<b>Education</b> & Poverty						
:: <b>:</b> ::	Adult Population 25+: 31,968						
<b>Educational Attainment</b>							
No Degree	High School	Associate	Bachelors or Higher				
12.0% (3,843)	34.4% (10,992)	33.1% (10,584)	20.5% (6,549)				
Total*	Total*	Total*	Total*				
36.6% (1,405)	16.8% (1,846)	13.0% (1,373)	5.1% (336)				
Living in Poverty							
*DUE TO ROUNDING, PERCENTAGES MAY NOT ADD UP PRECISELY TO 100%.							
	Employi	IICIIL					
	& Poverty		Median Income				
- Living Wago for	& FUVGILY		\$35,059				
Living Wage for 1 Adult, 1 Child	Li e contro M/e ere		Median Income				
Household	Hourly Wage FMR, 2BR Apar	14/I	w/High School Diploma				
\$24.98	FINIK, 20K APAT \$14.37	unent	\$28,761				
	No Health Insur	ance Free	Free/Reduced Lunch				
Health	Employed		Program				
	9.1%						
& Poverty	Unemployee	d Contraction					
	30.8%		53%				
Oender		Of T	hose Families with				
Gender		Female	e Heads of Household				
o Dovortv		and	d Children Present				
& Poverty			E2 60/				
High School		dian	52.6%				
Diploma Only	-	nings I,327	e in Poverty				
l	-						
US Poverty Rate: 15.5% • NYS Poverty Rate: 15.7%							
		Ĩ					

### **Fulton County**

Fulmont Community Action Agency, Inc.

www.fulmont.org





FULTOP

#### **County Population:** 54.297

Population for whom poverty status is determined: Overall

53,059 Population Under 18 10.716 Population 25 & Over 38,061 Population over 65 9.388

# **16.7%** COUNTY

#### **Living In Poverty**

Individuals 16.7% Children (Under 18) 23.6% Adults 25+ 13.5% Senior Citizens 65+ 8.8%

## GENESEE Batavia



409 East State Street Albion, NY 14411 585-589-5606

### County Population: 59,053

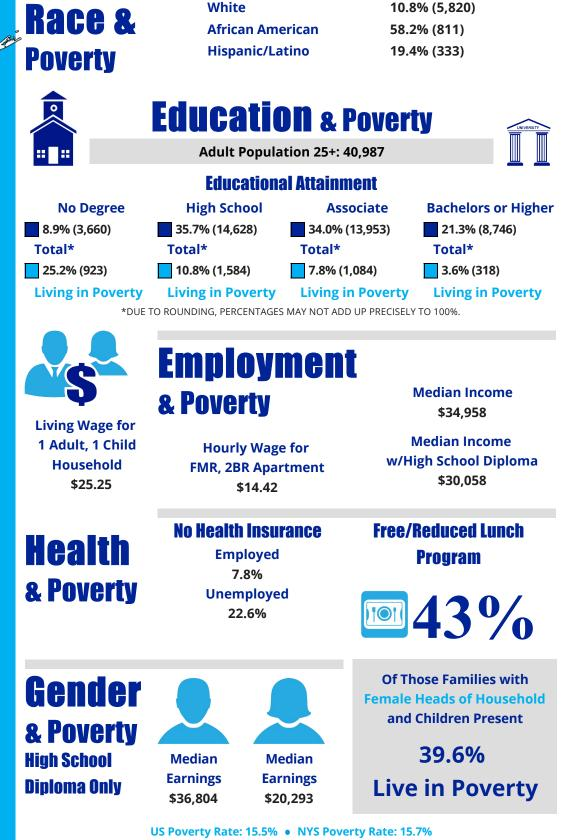
Population for whom poverty status is determined: Overall 58,177 Population Under 18 11,961 Population 25 & Over 40,987 Population over 65 9.894

12.5% COUNTY POVERTY R A T E

#### **Living In Poverty**

Individuals 12.5% 7,245 Children (Under 18) 19.6% 2,342 Adults 25+ 9.5% 3,909 Senior Citizens 65+ 7.3% 717 26 I NYSCAA Community Commons

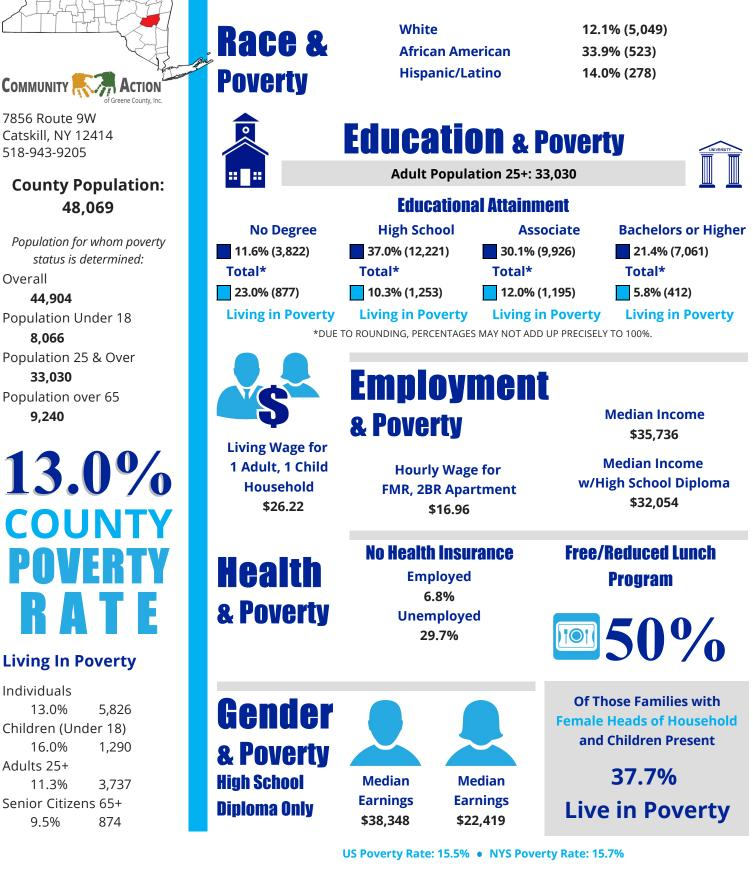
### Genesee County Community Action of Orleans & Genesee www.caoginc.org



### Greene County

Community Action of Greene County, Inc.

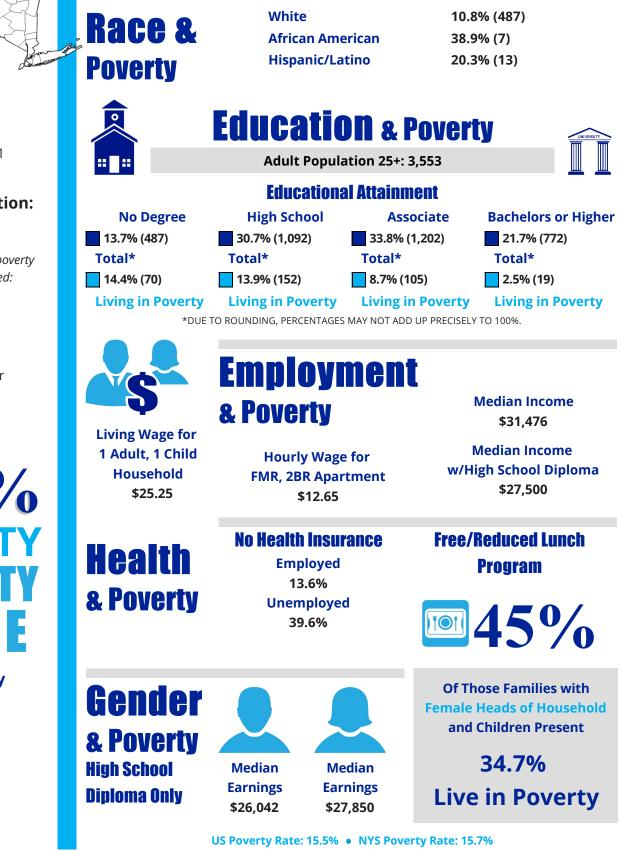
www.cagcny.org



### Hamilton County

Warren/Hamilton Counties Community Action Agency

www.wahacaa.org





190 Maple Street Glens Falls, NY 12801 518-793-0638

#### **County Population:** 4,697

Population for whom poverty status is determined: Overall

4.665 Population Under 18 735 Population 25 & Over 3,553 Population over 65 1.253

# 11.3% COUNTY

### **Living In Poverty**

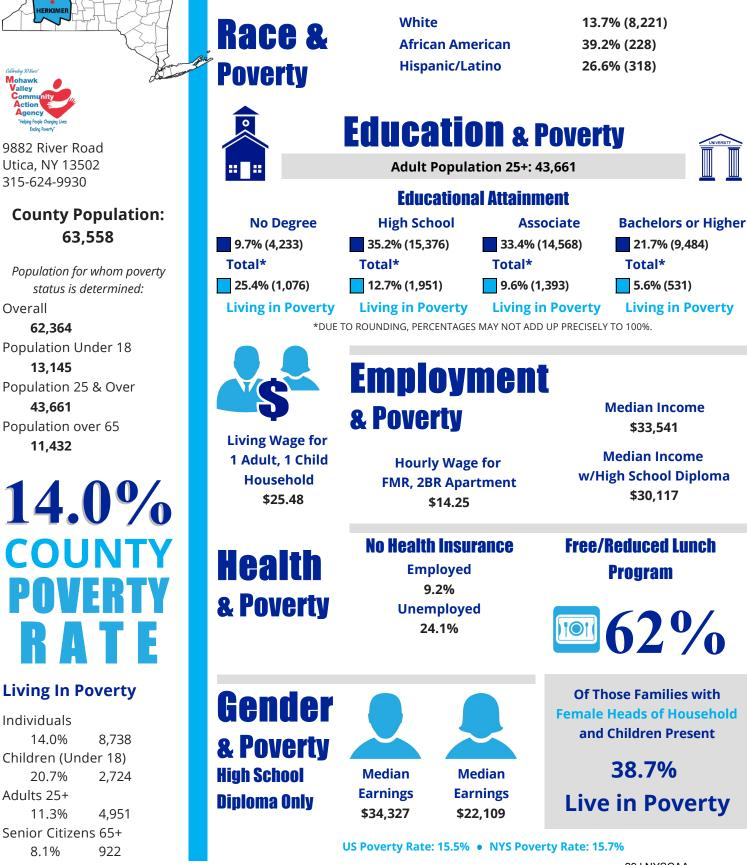
Individuals 11.3% 526 Children (Under 18) 12.2% 90 Adults 25+ 9.7% 346 Senior Citizens 65+ 5.9% 74 28 I NYSCAA Community Commons



### Herkimer County

Mohawk Valley Community Action Agency, Inc.

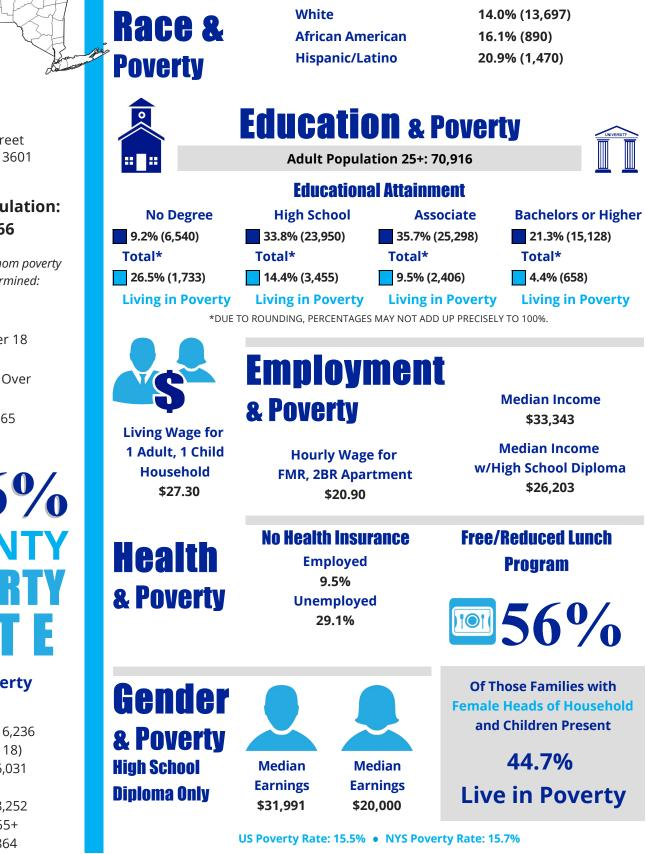
<u>www.mvcaa.com</u>



### Jefferson County

**Community Action Planning Council of Jefferson County, Inc.** 

www.capcjc.org



518 Davidson Street Watertown, NY 13601 315-782-4900

#### **County Population:** 117,966

Population for whom poverty status is determined: Overall

111,373 Population Under 18 28.549 Population 25 & Over 70,916 Population over 65 13,911

### 14.6% COUNTY NVFR' ВАТЕ

#### **Living In Poverty**

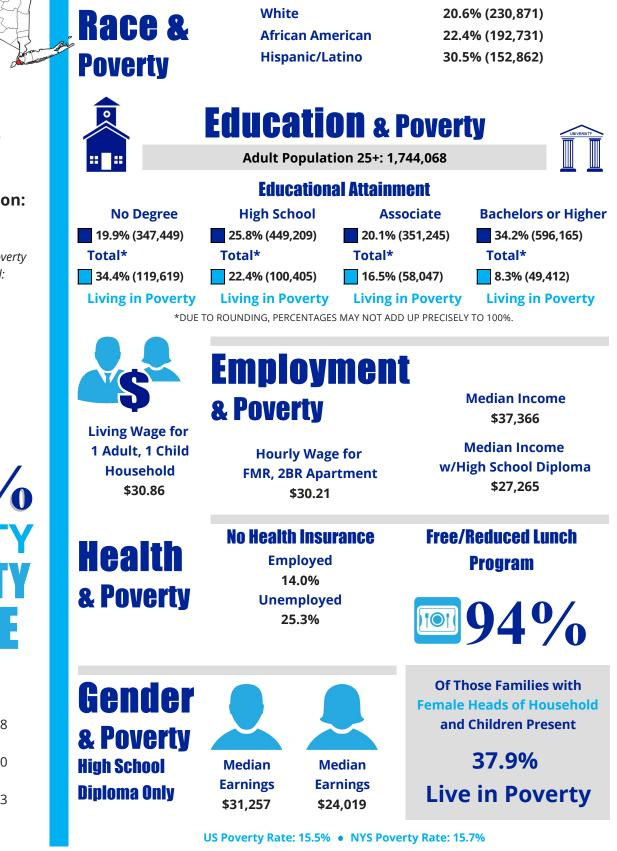
Individuals 14.6% 16,236 Children (Under 18) 21.1% 6,031 Adults 25+ 11.6% 8,252 Senior Citizens 65+ 6.2% 864 30 I NYSCAA Community Commons



### Kings County

NYC Department of Youth & Community Development

www.nyc.gov/html/dycd



Department of Youth & Community Development

2 Lafayette St. 18th Fl. New York, NY 10007 646-343-6450

### County Population: 2,606,852

Population for whom poverty status is determined: Overall

2,584,686 Population Under 18 600,541 Population 25 & Over 1,744,068 Population over 65 312,259

### 22.7% COUNTY POVERTY R A T E

### **Living In Poverty**

Individuals 22.7% 587,518 Children (Under 18) 32.1% 192,520 Adults 25+ 18.8% 327,483 Senior Citizens 65+ 22.6% 70,477

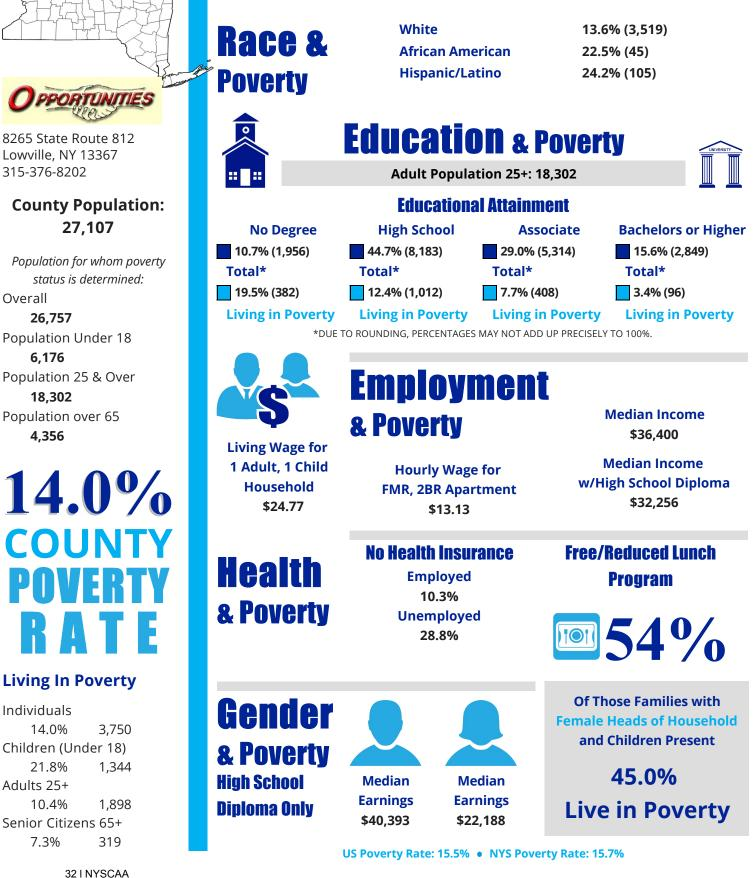
#### Community Commons



### Lewis County

Lewis County Opportunities, Inc.

www.lewiscountyopportunities.com

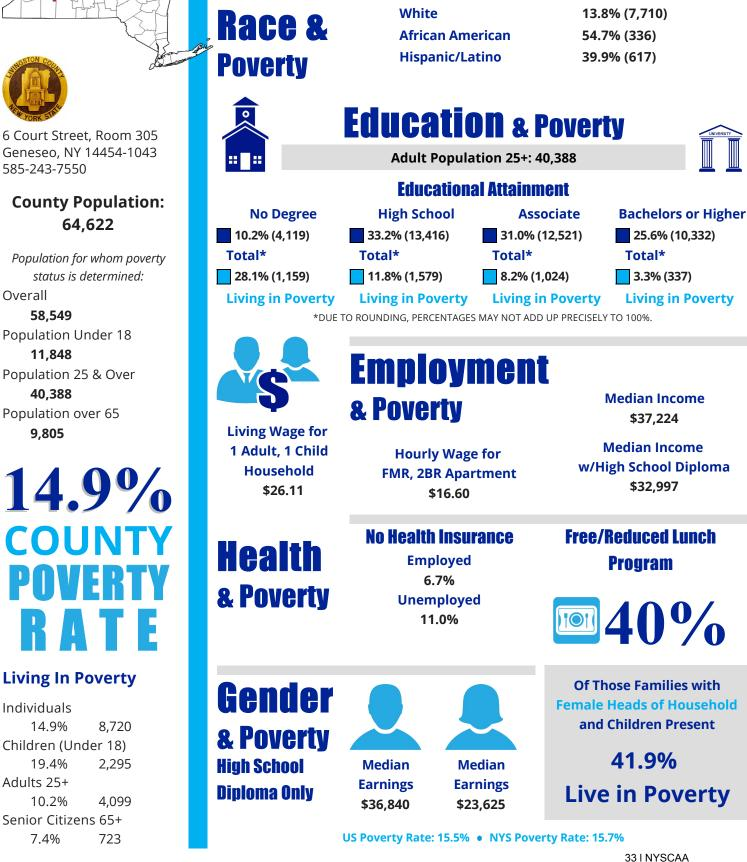


LEWIS

### Livingston County

**Office of Workforce Development** 

co.livingston.state.ny.us/planning.htm



### Madison County

**Community Action Partnership for Madison County, Inc.** 

www.capmadco.org

Overall

11.9%

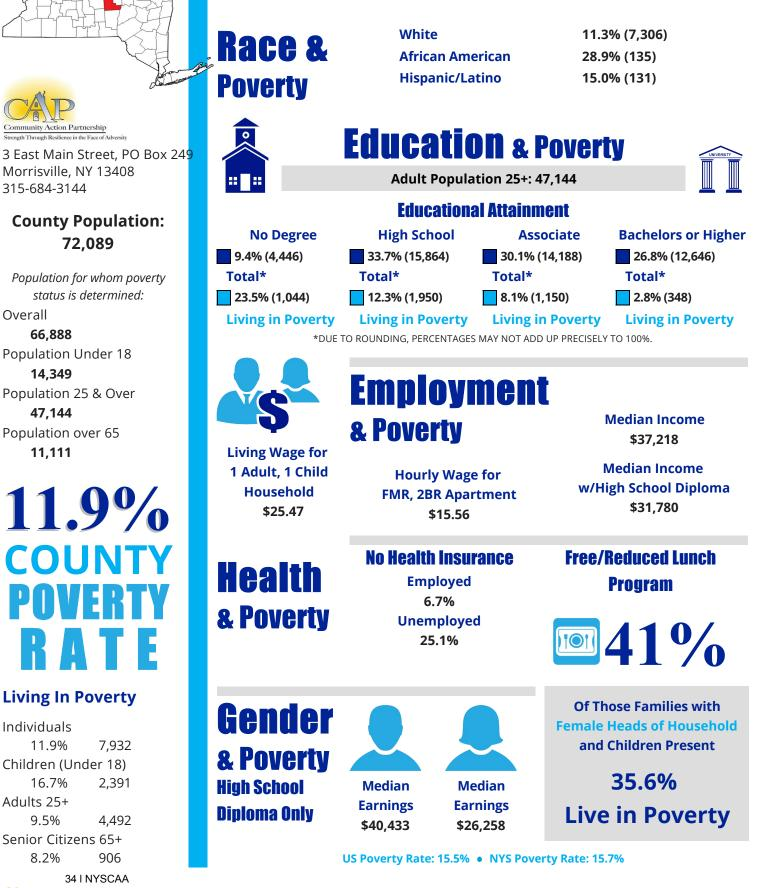
16.7%

9.5%

8.2%

Community Commons

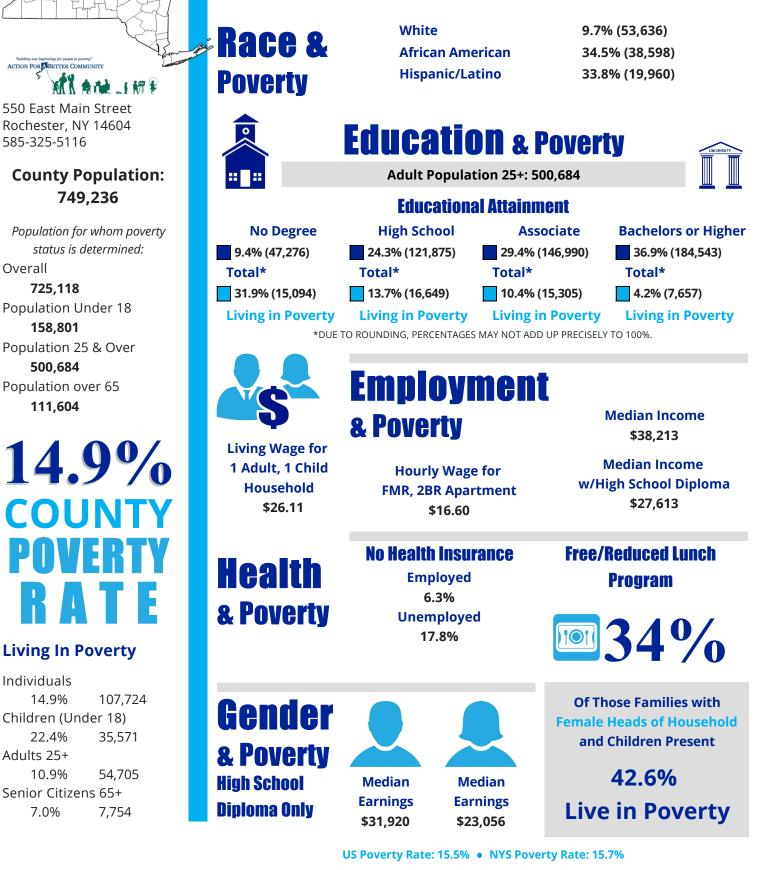
Adults 25+



### Monroe County

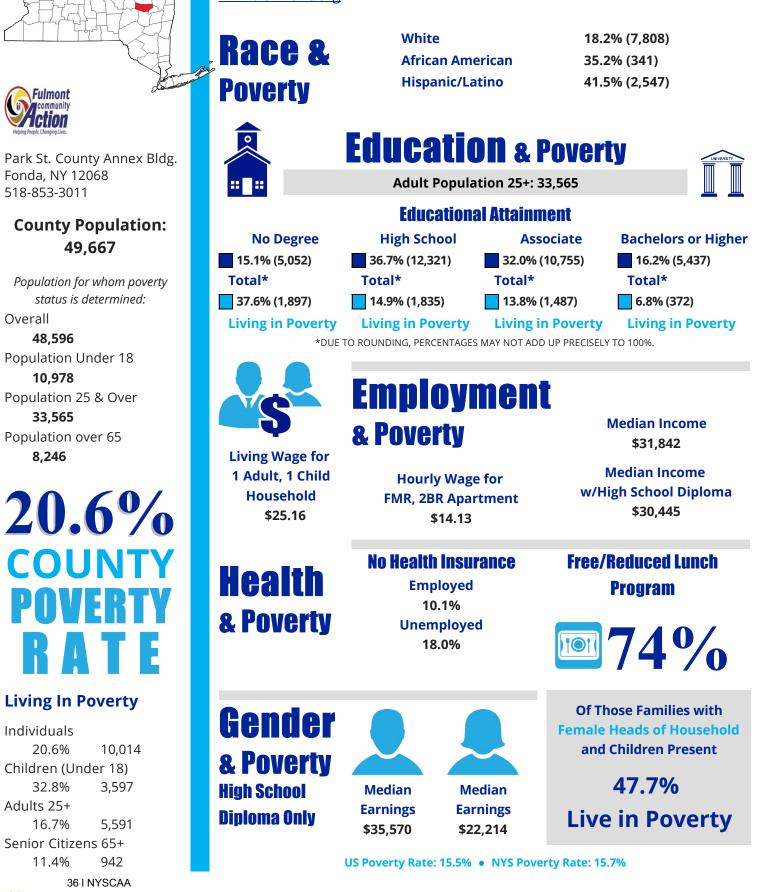
Action for a Better Community, Inc.

www.abcinfo.org



#### **Montgomery County** Fulmont Community Action Agency, Inc.

www.fulmont.org



Community Commons



e c e-e-c e c

134 Jackson Street Hempstead, NY 11550 516-292-9710

## County Population: 1,356,801

Population for whom poverty status is determined: Overall

1,336,993 Population Under 18 297,465 Population 25 & Over 926,094 Population over 65 216,478

# 6.0% COUNTY POVERTY R A T E

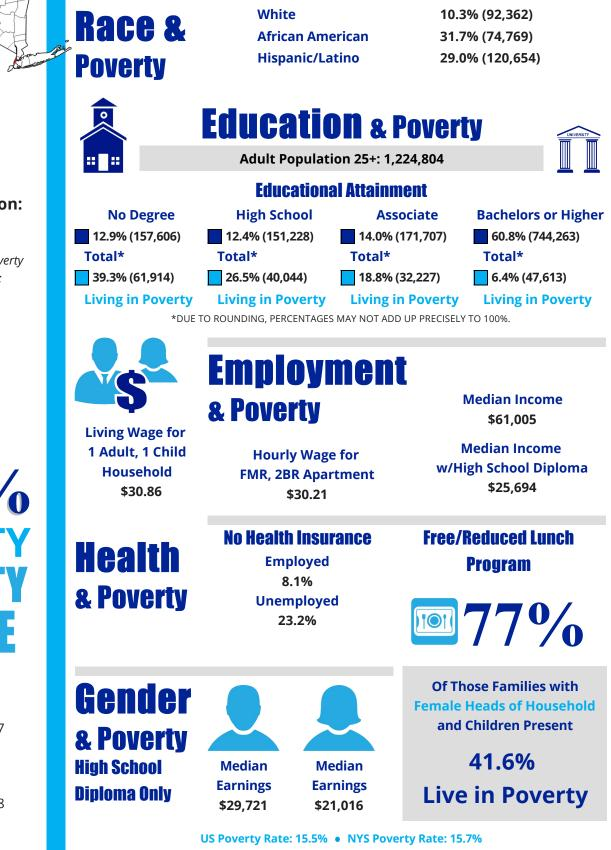
#### Living In Poverty

Individuals 6.0% 80,282 Children (Under 18) 8.0% 23,791 Adults 25+ 5.1% 47,445 Senior Citizens 65+ 4.7% 10,119

	Nassau Co	ounty							
	EOC of Nassau County								
	www.eoc-nassau.o	-							
	<u></u>	<u>518</u>							
	Dooo o	White		4.3%	(39,981)				
R	Race &	African Ar	nerican	9.5%	(14,373)				
A A A A A A A A A A A A A A A A A A A	Poverty	Hispanic/	Latino	12.9%	6 (27,666)				
	ruvcity								
	<b>Education</b> & Poverty								
		LUUCAL		Povert					
	<b></b>	Adult Popul	ation 25+: 9	26,094					
		Educatio	nal Attainn	ient					
	No Degree	High School	Ass	ociate	<b>Bachelors or Higher</b>				
	9.0% (83,455)	23.5% (217,503)	23.7%	219,545)	43.8% (405,591)				
	Total*	Total*	Total*		Total*				
	14.6% (12,140)	7.0% (15,191)	4.5% (9	,860)	2.5% (10,254)				
	Living in Poverty	Living in Povert		n Poverty	Living in Poverty				
	*DUE <sup>-</sup>	TO ROUNDING, PERCENTAC	SES MAY NOT ADI	OUP PRECISELY T	O 100%.				
		Employ	men	[					
					edian Income				
		& Poverty		\$52,105					
	Living Wage for 1 Adult, 1 Child	Llauwha M/a		Median Income					
	Household	Hourly Wa FMR, 2BR Ap	0	w/High School Diploma					
	\$32.45	FINIR, 2BR AP		\$36,097					
		+2012	-						
		No Health Ins	urance	Free/Reduced Lunch					
	Health	Employe	d	P	rogram				
		7.9%							
	& Poverty	Unemployed							
		21.4%		32%					
				Of Tho	se Families with				
	Gender				eads of Household				
	_				hildren Present				
	& Poverty								
	High School		<b>/ledian</b>		22.4%				
	Diploma Only	-	arnings	Live	in Poverty				
		\$43,841 \$	28,023						
	US Poverty Rate: 15.5% • NYS Poverty Rate: 15.7%								



## **New York County** NYC Department of Youth & Community Development www.nyc.gov/html/dycd



Department of Youth & Community Development

2 Lafayette St. 18th Fl. New York, NY 10007 646-343-6450

#### **County Population:** 1,634,989

Population for whom poverty status is determined: Overall

1.587.909 Population Under 18 236,203 Population 25 & Over 1,224,804 Population over 65 229,444

# 17.6% COUNTY КАТЕ

#### **Living In Poverty**

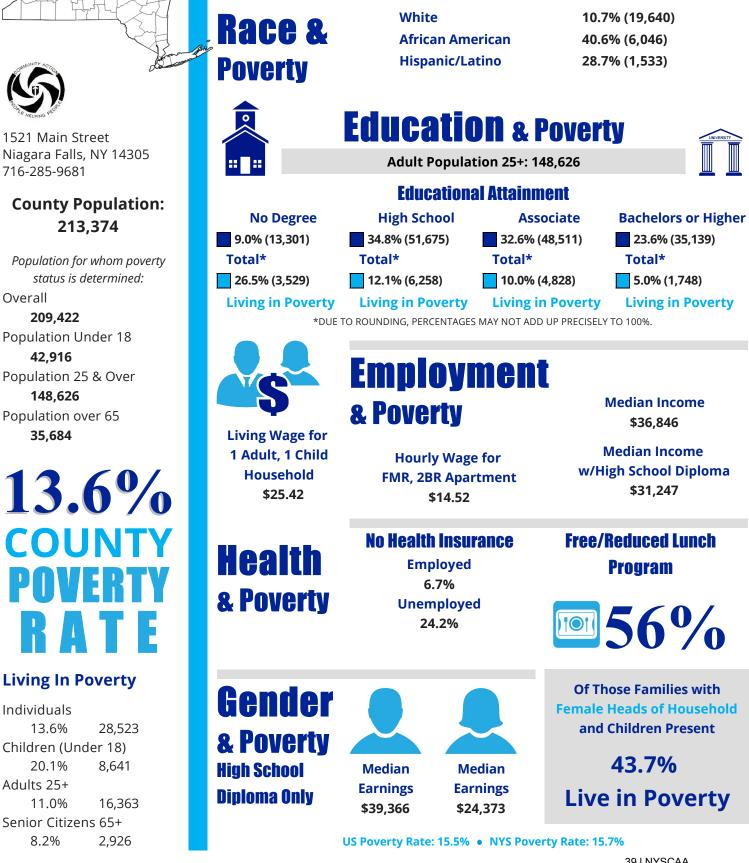
Individuals 17.6% 279.847 Children (Under 18) 23.7% 55,996 Adults 25+ 14.8% 181.798 Senior Citizens 65+ 18.2% 41,718 38 I NYSCAA Community Commons



## Niagara County

Niagara Community Action Program, Inc.

www.niagaracap.org

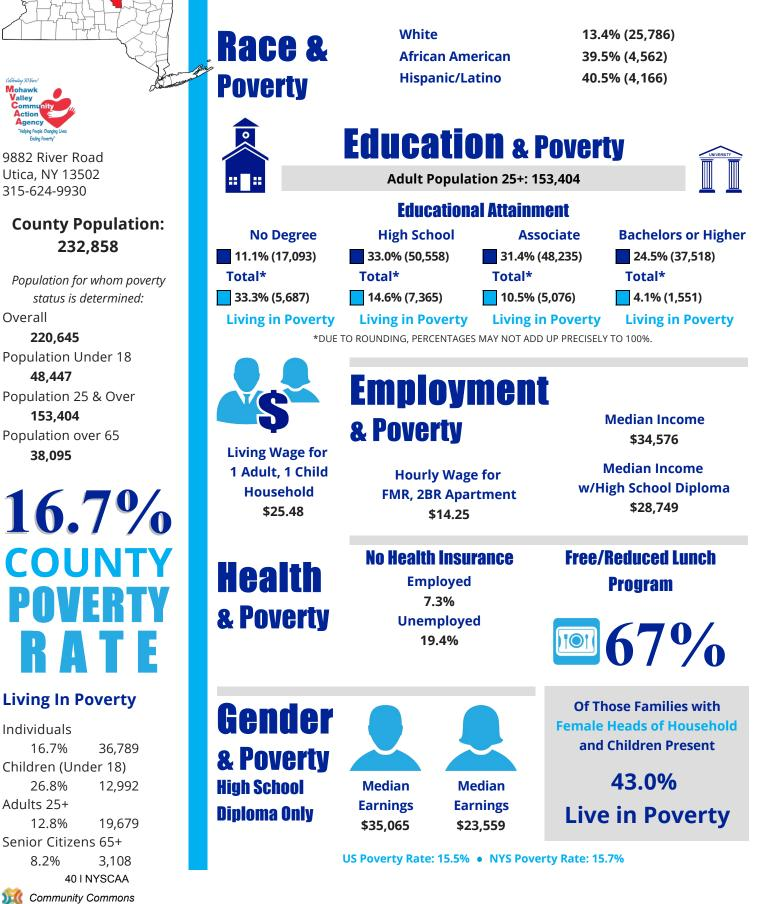


Community Commons

## **Oneida County**

Mohawk Valley Community Action Agency, Inc.

www.mvcaa.com



ONEIDA

**Onondaga County** 

# Syracuse ONONDAGA

217 S Salina Street, 2nd Floor Syracuse, NY 13202 315-470-3300

2

## County Population: 468,050

Population for whom poverty status is determined: Overall 449,650 Population Under 18 100,800 Population 25 & Over 310,623 Population over 65 68,794

15.2% County poverty R A T E

#### Living In Poverty

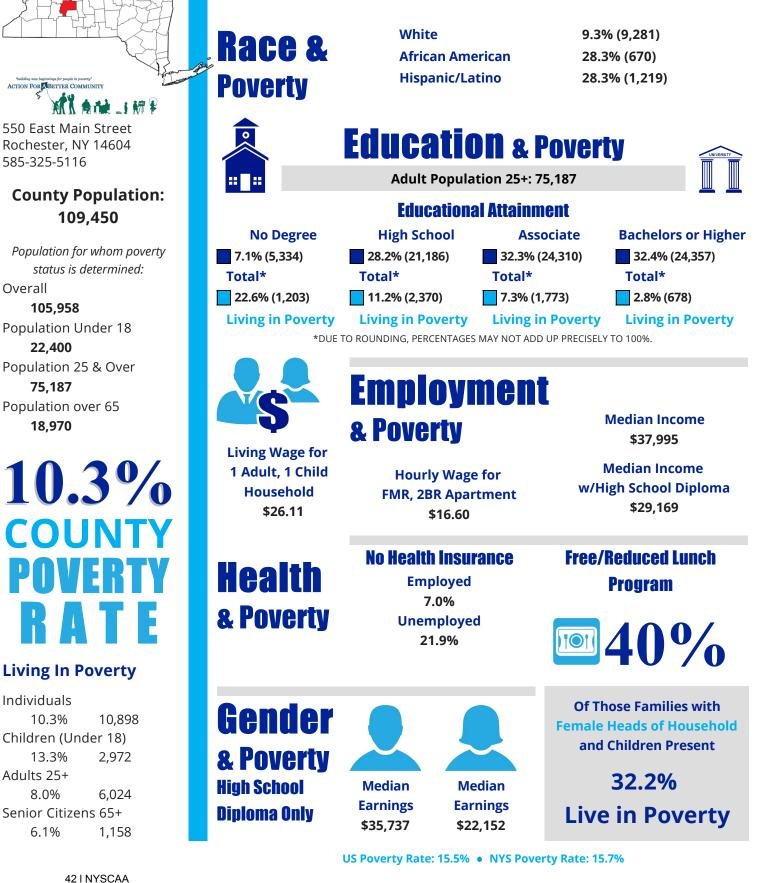
Individuals 15.2% 68,285 Children (Und= 18) 21.9% 22,064 Adults 25+ 11.4% 35,417 Senior Citizens 65+ 8.4% 5,791

\$25.47	· · · ·	u <b>rance</b> d		\$30,652 Reduced Lunch Program $54\frac{9}{0}$	
	· · · ·	6		\$30,652	
Living Wage for 1 Adult, 1 Child Household	-	r <b>iy</b> Wage for		Median Income \$40,022 Median Income igh School Diploma \$30,652	
	14.2% (11,282)       10.4% (9,870)       4.5% (4,820)         Living in Poverty       Living in Poverty       Living in Poverty         D ROUNDING, PERCENTAGES MAY NOT ADD UP PRECISELY TO 100%.         Employment			Living in Poverty	
No Degree 9.3% (28,802) Total*	High School 25.7% (79,666) Total*	30.5% (9 Total*	<b>ciate</b> 4,650)	Bachelors or High 34.6% (107,505) Total*	
	Educati Adult Popul	<b>ON &amp; P</b> ation 25+: 31			
Race & Poverty	White African An Hispanic/L		38.19	% (37,328) % (18,801) % (6,173)	

## Ontario County

Action for a Better Community, Inc.

www.abcinfo.org

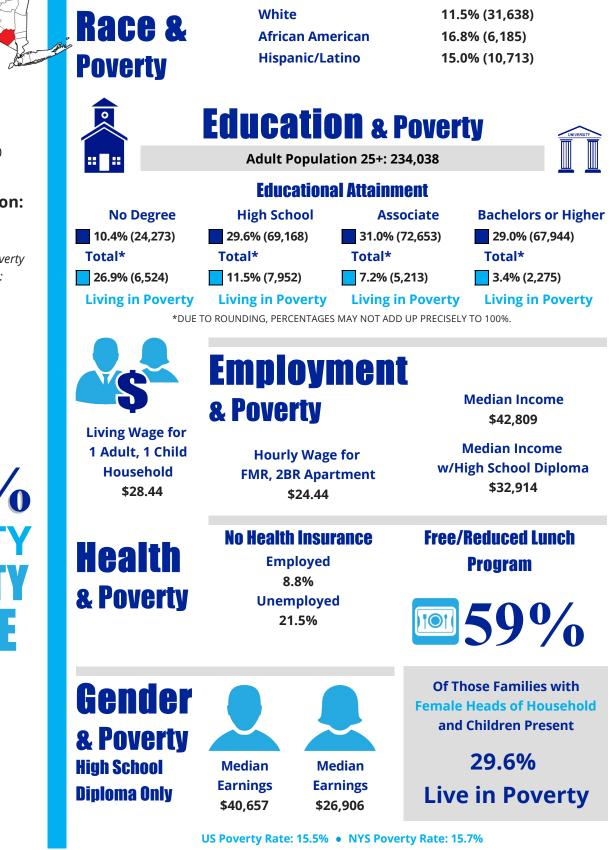


Community Commons

### **Orange County**

Regional Economic Community Action Program, Inc. (RECAP)

www.recap.org





40 Smith Street Middletown, NY 10940 845-342-3978

#### County Population: 376,242

Population for whom poverty status is determined: Overall

**366,404** Population Under 18 **96,874** Population 25 & Over **234,038** Population over 65 **45,738** 

# 12.7% COUNTY POVERTY R A T E

#### **Living In Poverty**

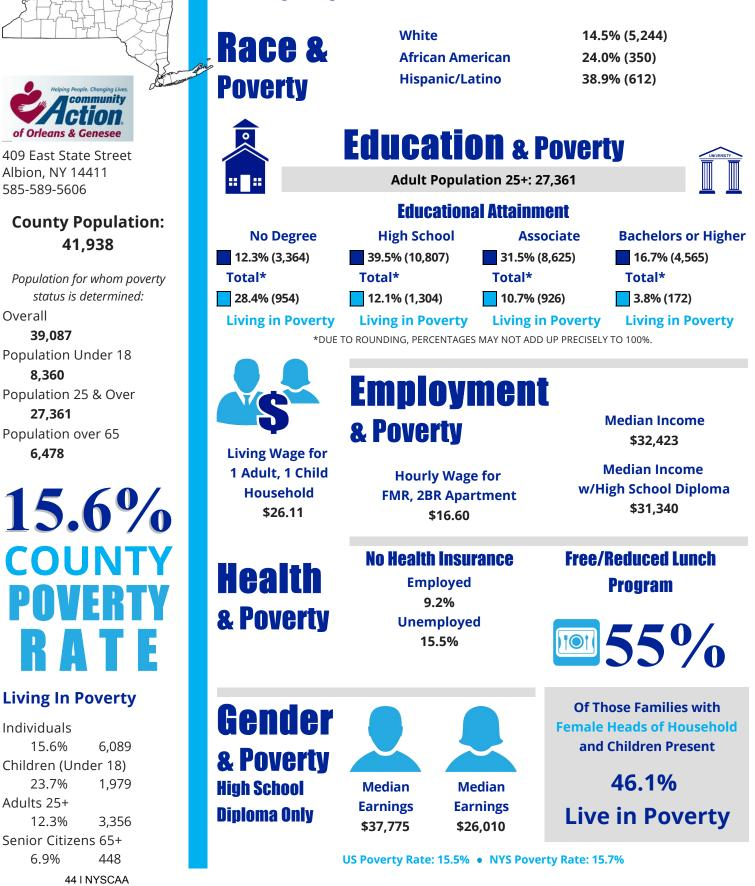
Individuals 12.7% 46,342 Children (Under 18) 20.3% 19,693 Adults 25+ 9.4% 21,964 Senior Citizens 65+ 7.3% 3,317

#### Community Commons

## Orleans County

**Community Action of Orleans & Genesee** 

www.caoginc.org



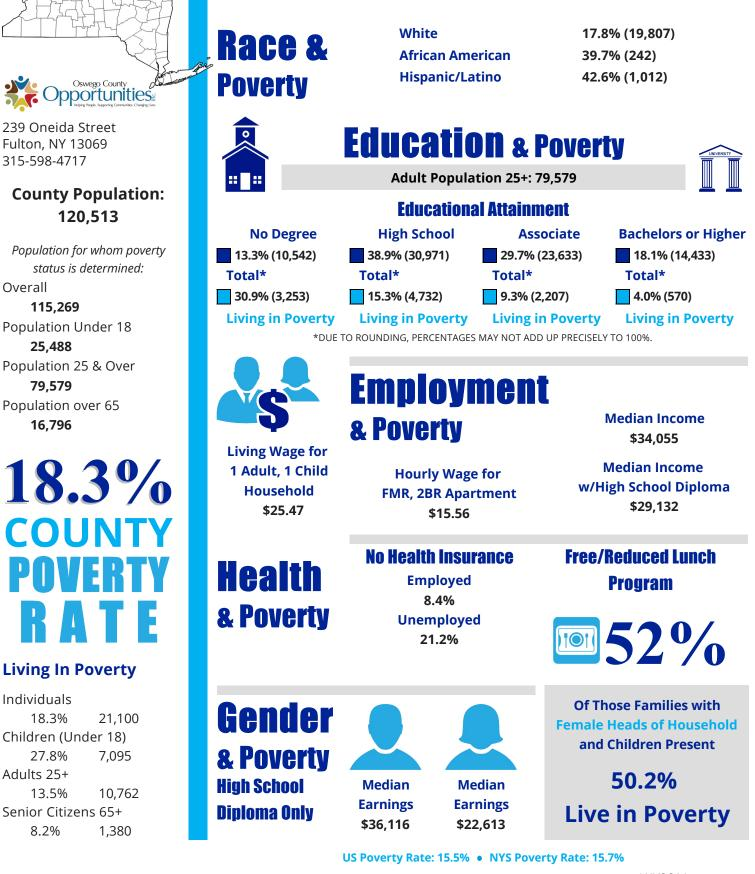
🕺 Community Commons

ORLEANS

## Oswego County

**Oswego County Opportunities, Inc.** 

www.oco.org



## Cooperstown OTSEGO B Cooperstown

Opportunities

3 West Broadway Oneonta, NY 13820 607-433-8000

## County Population: 60,979

Population for whom poverty status is determined: Overall **55,801** Population Under 18 **10,022** Population 25 & Over **39,362** Population over 65 **10,920** 

16.3% COUNTY POVERTY R A T E

#### **Living In Poverty**

Individuals 16.3% 9,106 Children (Under 18) 17.8% 1,788 Adults 25+ 10.9% 4,290 Senior Citizens 65+ 7.3% 797

**High School** 

**Diploma Only** 

Otsego Co Opportunitie	<b>DUNTY</b> s for Otsego, Inc.				
<b>Race &amp;</b> Poverty		White African American Hispanic/Latino			
	Education & Poverty Adult Population 25+: 39,362				
	Educational	<b>Attainment</b>			
No Degree 9.3% (3,657) Total* 24.1% (880) Living in Poverty *DU		33.1% (13,033)     28.9% (11,391)       Total*     Total*			
Living Wage for 1 Adult, 1 Child Household \$25.71	<b>Employn</b> & Poverty Hourly Wage FMR, 2BR Apart \$15.83	for	Median Income \$31,516 Median Income w/High School Diploma \$27,272		
<b>Health</b> & Poverty	<b>No Health Insura</b> Employed 8.9% Unemployed 14.5%	_	Free/Reduced Lunch Program		
<b>Gender</b> & Poverty			Of Those Families with nale Heads of Household and Children Present		

40.2% Live in Poverty

US Poverty Rate: 15.5% • NYS Poverty Rate: 15.7%

Median

**Earnings** 

\$21,902

**Median** 

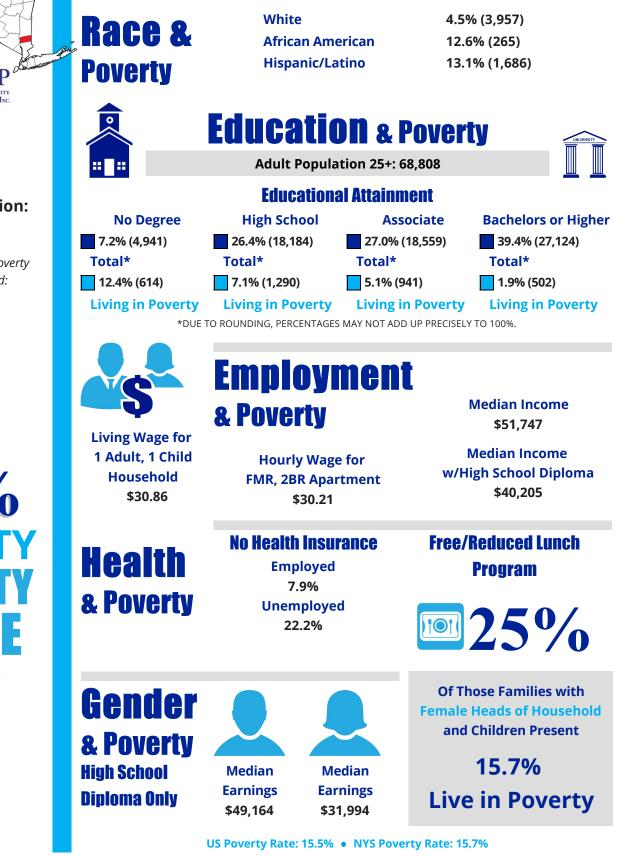
**Earnings** 

\$32,121

## **Putnam County**

Westchester Community Opportunity Program, Inc. (WestCOP)

www.westcop.org



WESTCHESTER COMMUNITY OPPORTUNITY PROGRAM, INC.

2 Westchester Plaza Elmsford, NY 10523 914-592-5600

#### County Population: 99,408

Population for whom poverty status is determined: Overall

**98,085** Population Under 18 **21,153** Population 25 & Over **68,808** Population over 65 **14,553** 

# 5.2% COUNTY POVERTY R A T E

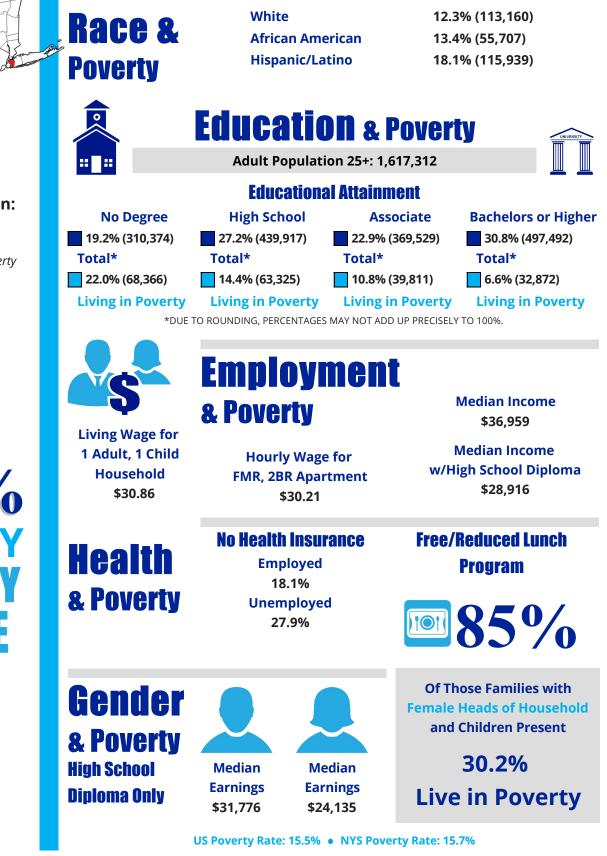
#### **Living In Poverty**

Individuals 5.2% 5,061 Children (Under 18) 4.5% 956 Adults 25+ 4.9% 3,347 Senior Citizens 65+ 3.7% 531

## **Queens County**

NYC Department of Youth & Community Development

www.nyc.gov/html/dycd





2 Lafayette St. 18th Fl. New York, NY 10007 646-343-6450

#### **County Population:** 2,310,011

Population for whom poverty status is determined: Overall

2,284,528 Population Under 18 465.301 Population 25 & Over 1,617,312 Population over 65 305,700

# 14.6% COUNTY RATI

#### **Living In Poverty**

Individuals 14.6% 334,149 Children (Under 18) 19.8% 92.276 Adults 25+ 12.6% 204,374 Senior Citizens 65+ 13.9% 42,356 48 I NYSCAA Community Commons



# RENSELAER RENSELAER

2231 Fifth Avenue

Troy, NY 12180-2221 518-272-6012

#### County Population: 159,959

Population for whom poverty status is determined: Overall

**154,158** Population Under 18 **31,969** Population 25 & Over **108,539** Population over 65 **23,051** 

## 12.4% COUNTY POVERTY R A T E

#### **Living In Poverty**

Individuals 12.4% 19,064 Children (Under 18) 19.2% 6,152 Adults 25+ 8.9% 9,637 Senior Citizens 65+ 5.3% 1,223

## **Rensselaer County**

www.ceoempowers.org

CEO

	Race &	White		9.8% (13,174)		
BR	, nalt a	African Ame	erican	34.1% (3,267)		
	<b>Poverty</b>	Hispanic/La	tino	28.6% (1,962)		
		<b>Education &amp; Pov</b> Adult Population 25+: 108,539				
		Educationa	al Attainment			
	No Degree	High School	Associate	Bachelors or Higher		
	8.4% (9,162)	28.3% (30,751)	33.6% (36,509	) 29.6% (32,117)		
	Total*	 Total*	 Total*	Total*		
	24.4% (2,232)	10.4% (3,184)	8.3% (3,041)	3.7% (1,180)		
	Living in Poverty			erty Living in Poverty		
	*DUE	TO ROUNDING, PERCENTAGES	MAY NOT ADD UP PRE	CISELY TO 100%.		
		<b>Employmen</b> & Poverty		<b>Median Income</b> \$41,840		
	Living Wage for 1 Adult, 1 Child			Median Income		
	Household \$26.71	Hourly Wage FMR, 2BR Apar \$19.33		w/High School Diploma \$34,983		
	No Health Ins		rance Fr	ee/Reduced Lunch		
	Health	Health Employed		Program		
		5.7%		riogram		
	& Poverty	Unemploye 27.2%	d	<b>51%</b>		
	<b>Gender</b> & Poverty		Fen	Of Those Families with nale Heads of Household and Children Present		
	High School	Median Me	edian	40.9%		
	Diploma Only	Earnings Ear	nings	Live in Poverty		
		US Poverty Rate: 15.5%	• NYS Poverty Rate: 15.7%			



**Richmond County** 

Department of Youth & Community Development

2 Lafayette St. 18th Fl. New York, NY 10007 646-343-6450

#### **County Population:** 473,324

Population for whom poverty status is determined: Overall

467,740 Population Under 18 104.888 Population 25 & Over 320,908 Population over 65 66,552

# 12.9% COUNTY KΔ1

#### Living In Poverty

Individuals 12.9% 60,530 Children (Under 18) 17.6% 18,476 Adults 25+ 11.2% 35,939 Senior Citizens 65+ 11.3% 7,499 50 I NYSCAA Community Commons

#### NYC Department of Youth & Community Development www.nyc.gov/html/dycd White 9.7% (34,064) Race & **African American** 25.8% (12,411) **Hispanic/Latino** 23.6% (19,919) **Poverty Education** & Poverty Adult Population 25+: 320,908 **Educational Attainment No Degree High School** Associate **Bachelors or Higher** 31.3% (100,453) 10.9% (34,885) 26.3% (84,260) 31.6% (101,310) Total\* Total\* Total\* Total\* 29.5% (10,302) 13.6% (13,639) 8.7% (7,327) 4.6% (4,671) **Living in Poverty** Living in Poverty Living in Poverty Living in Poverty \*DUE TO ROUNDING. PERCENTAGES MAY NOT ADD UP PRECISELY TO 100% Employment Median Income & Poverty \$50.199 **Living Wage for Median Income** 1 Adult, 1 Child **Hourly Wage for** w/High School Diploma Household FMR, 2BR Apartment \$36,077 \$30.86 \$30.21 **No Health Insurance Free/Reduced Lunch** Health Employed Program 7.8% & Poverty Unemployed Data not available 18.8% **Of Those Families with** Gender Female Heads of Household and Children Present & Povertv 37.3% **High School** Median Median **Earnings Earnings Live in Poverty Diploma Only**

US Poverty Rate: 15.5% • NYS Poverty Rate: 15.7%

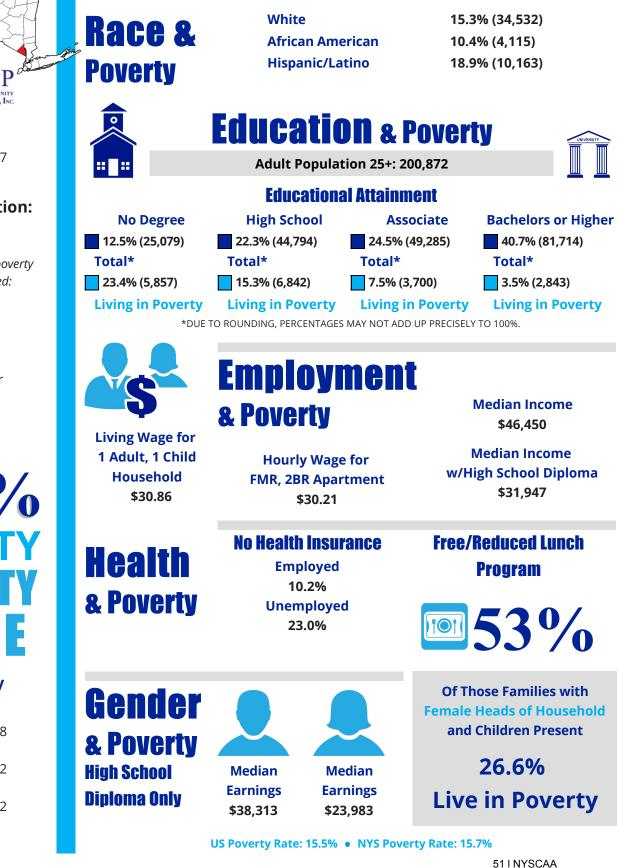
\$25,719

\$47,195

## **Rockland County**

Westchester Community Opportunity Program, Inc. (WestCOP)

www.westcop.org





37 Clove Avenue Haverstraw, NY 10927 845-553-9118

## County Population: 322,642

Population for whom poverty status is determined: Overall

**317,915** Population Under 18 **88,680** Population 25 & Over **200,872** Population over 65 **46,647** 

# 14.5% COUNTY POVERTY R A T E

#### **Living In Poverty**

Individuals 14.5% 46,128 Children (Under 18) 25.3% 22,392 Adults 25+ 9.6% 19,242 Senior Citizens 65+ 6.4% 2,992



# SARATOGA Ballston Spa

39 Bath Street

Ballston Spa, NY 12020 518-288-3206

## County Population: 224,929

Population for whom poverty status is determined: Overall

220,619 Population Under 18 47,146 Population 25 & Over 156,645 Population over 65 34,554

6.4% COUNTY POVERTY R A T E

#### **Living In Poverty**

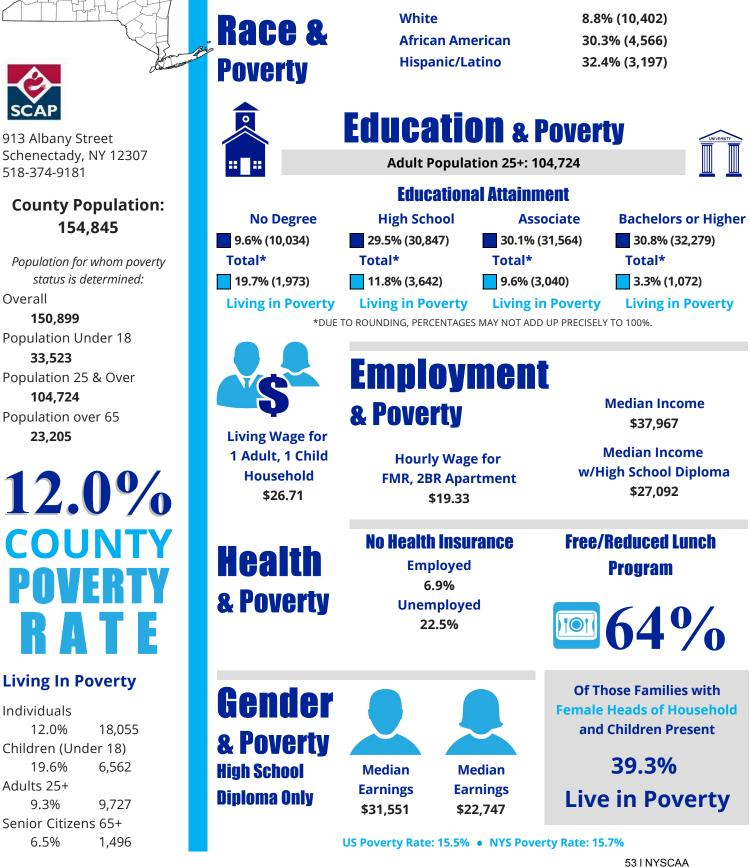
Individuals 6.4% 14,193 Children (Under 18) 7.4% 3,478 Adults 25+ 5.8% 9,046 Senior Citizens 65+ 5.4% 1,877 52 | NYSCAA Community Commons

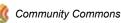
#### Saratoga County Saratoga County EOC, Inc. www.saratogaeoc.org White 6.3% (12,946) Race & African American 17.8% (591) **Hispanic/Latino** 11.4% (703) **Poverty Education** & Poverty Adult Population 25+: 156,645 **Educational Attainment No Degree High School** Associate **Bachelors or Higher** 25.1% (39,334) 5.9% (9,231) 29.1% (45,593) 39.9% (62,487) Total\* Total\* Total\* Total\* 22.2% (2,053) 8.5% (3,322) 5.4% (2,459) 1.9% (1,212) **Living in Poverty** Living in Poverty Living in Poverty Living in Poverty \*DUE TO ROUNDING. PERCENTAGES MAY NOT ADD UP PRECISELY TO 100% Employment Median Income & Poverty \$47.207 **Living Wage for Median Income** 1 Adult, 1 Child **Hourly Wage for** w/High School Diploma Household FMR, 2BR Apartment \$32,400 \$26.71 \$19.33 **No Health Insurance Free/Reduced Lunch** Health Employed Program 5.2% & Poverty Unemployed <u>∞24%</u> 15.4% **Of Those Families with** Gender Female Heads of Household and Children Present **& Poverty** 23.3% **High School** Median Median **Earnings Earnings Diploma Only Live in Poverty** \$41,348 \$26,982 US Poverty Rate: 15.5% • NYS Poverty Rate: 15.7%

### **Schenectady County**

Schenectady Community Action Program, Inc.

www.scapny.org



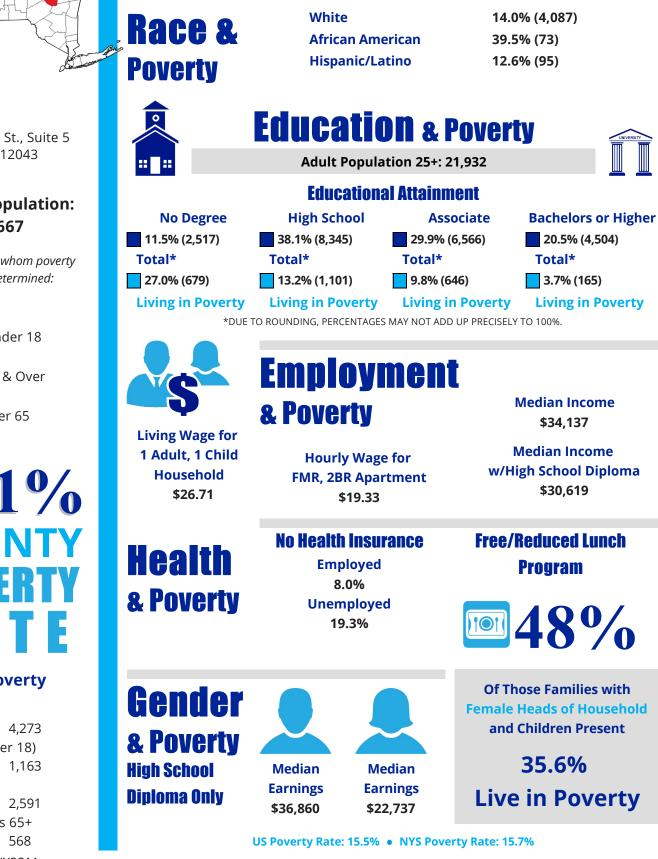


53111150

## Schoharie County

Schoharie County Community Action Program, Inc.

www.sccapinc.org





795 East Main St., Suite 5 Cobleskill, NY 12043 518-234-2568

#### **County Population:** 31,667

Population for whom poverty status is determined: Overall 30.229 Population Under 18 5.787 Population 25 & Over 21,932 Population over 65 5.818

14.1% COUNTY Ε

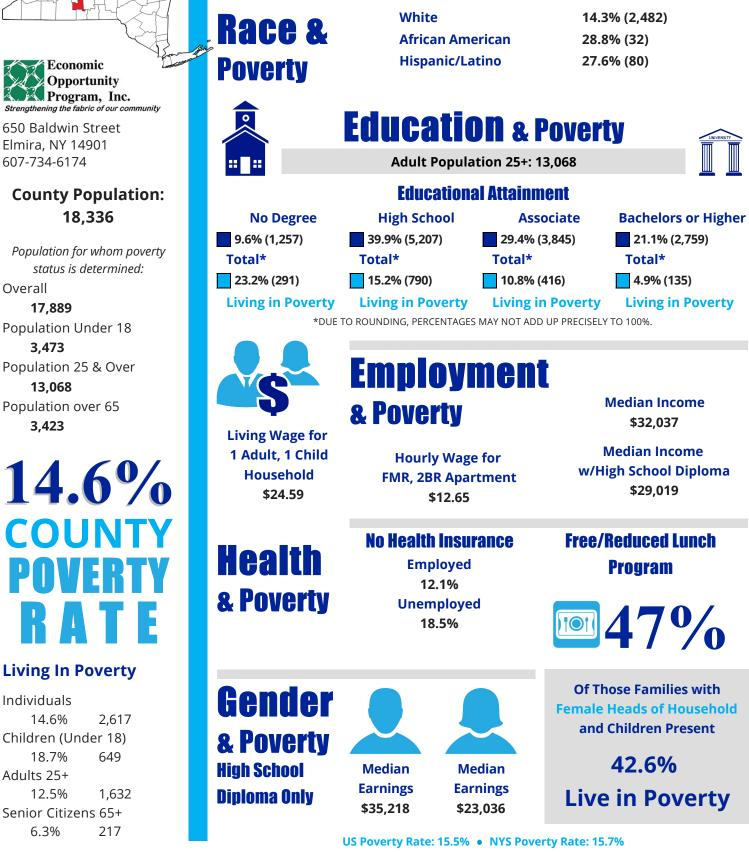
#### Living In Poverty

Individuals 14.1% Children (Under 18) 20.1% Adults 25+ 11.8% Senior Citizens 65+ 9.8% 54 I NYSCAA Community Commons



## Schuyler County

**Economic Opportunity Program, Inc. of Chemung and Schuyler Counties** www.cseop.org



Population for whom poverty status is determined: Overall

607-734-6174

17,889 Population Under 18 3.473 Population 25 & Over 13.068 Population over 65 3.423

14.6% COUNTY F

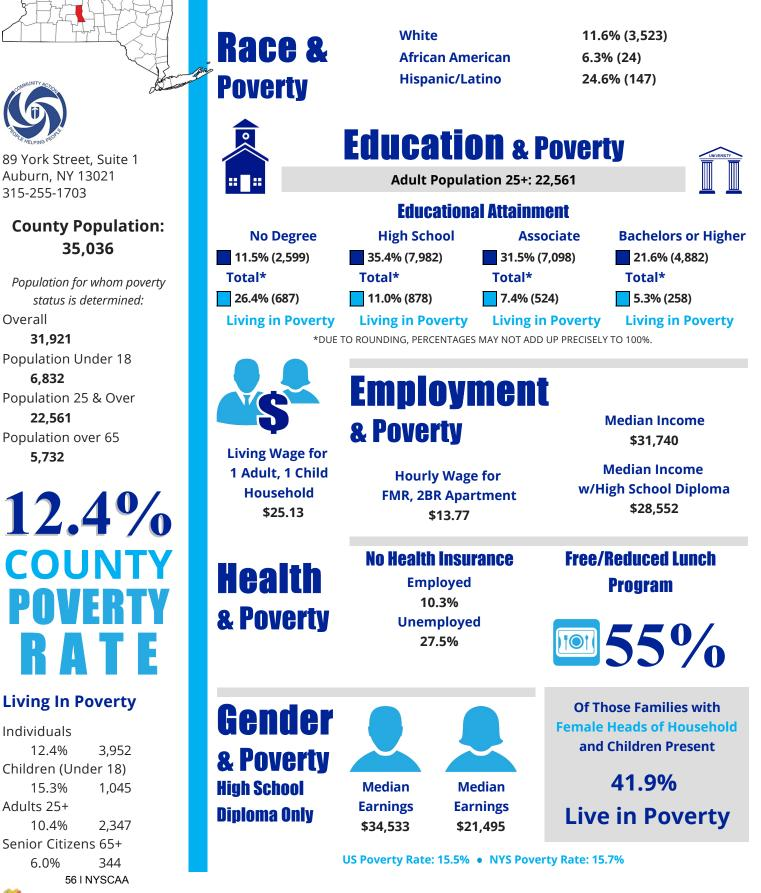
#### **Living In Poverty**

Individuals 14.6% 2,617 Children (Under 18) 18.7% 649 Adults 25+ 12.5% 1,632 Senior Citizens 65+ 6.3% 217

## Seneca County

Cayuga/Seneca Community Action Agency, Inc.

<u>www.cscaa.com</u>

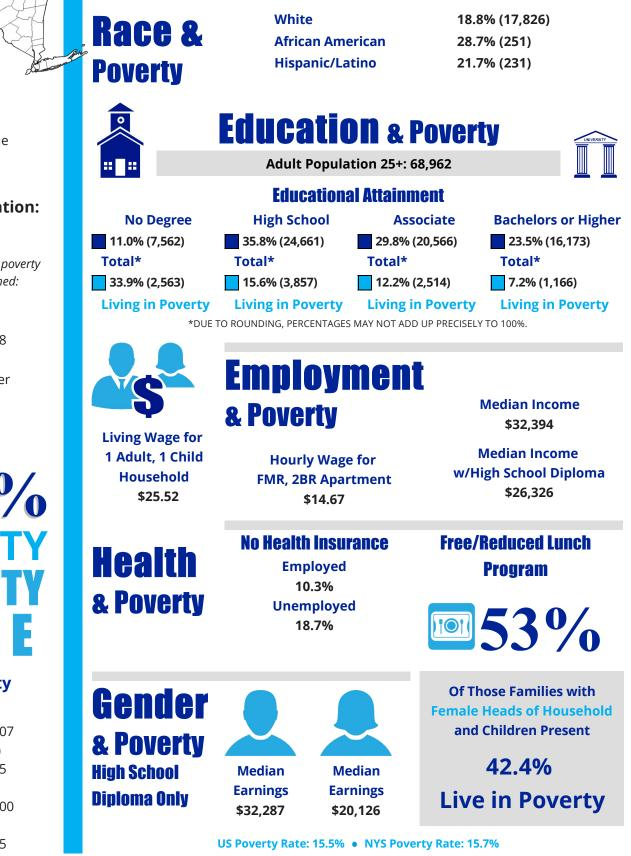


💢 Community Commons

### St. Lawrence County

St. Lawrence County Community Development Program, Inc.

www.slccdp.com



One Commerce Lane Canton, NY 13617 315-386-1102

STIAWRENCE

#### County Population: 111,529

Population for whom poverty status is determined: Overall

**99,505** Population Under 18 **22,124** Population 25 & Over **68,962** Population over 65 **16,223** 

# 19.2% COUNTY POVERTY R A T E

#### **Living In Poverty**

Individuals 19.2% 19,107 Children (Under 18) 27.1% 5,985 Adults 25+ 14.7% 10,100 Senior Citizens 65+ 9.1% 1,475

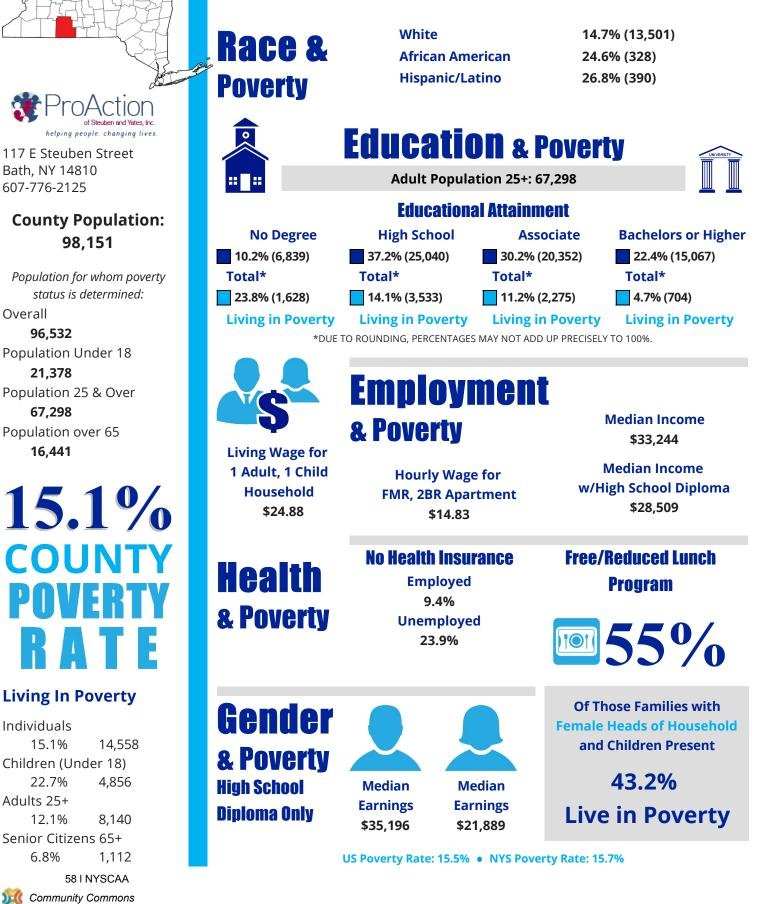
Community Commons

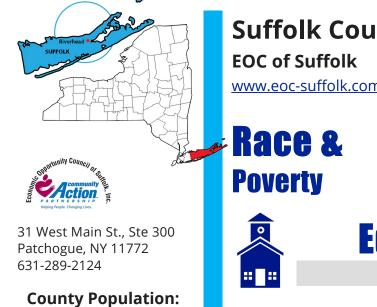
## Steuben County

Pro Action of Steuben and Yates, Inc.

www.proactioninc.org

STEUBEN





**1,498,130** Population for whom poverty status is determined:

Overall **1,468,054** Population Under 18 **328,242** Population 25 & Over **1,011,445** Population over 65 **220,988** 

7.3% COUNTY POVERTY R A T E

#### **Living In Poverty**

Individuals 7.3% 106,499 Children (Under 18) 9.4% 30,701 Adults 25+ 6.4% 65,121 Senior Citizens 65+ 5.8% 12,882

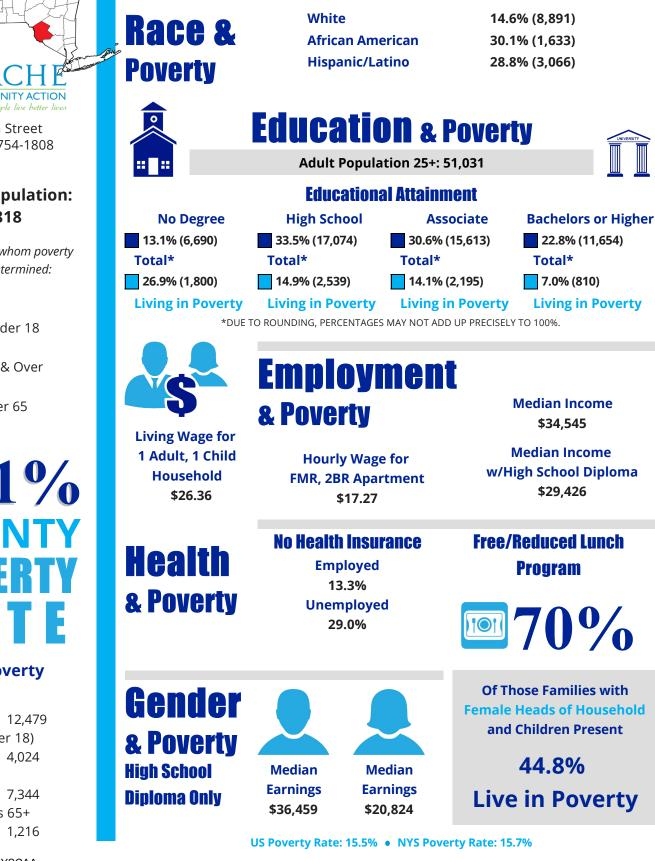
	Suffolk County EOC of Suffolk								
www.eoc-suffolk.c	-								
<b>Race &amp;</b> Poverty	White African Americ Hispanic/Latin								
	<b>Education</b> & Poverty								
	Adult Population	25+: 1,011,445							
	<b>Educational</b>								
No Degree 9.8% (99,029) Total* 16.3% (16,136) Living in Poverty *DUE	7.9% (23,034)Living in Poverty	Associate       Bachelors         26.9% (271,714)       34.7% (35)         Total*       Total*         5.6% (15,214)       3.1% (10,7)         Living in Poverty       Living in Poverty         Y NOT ADD UP PRECISELY TO 100%.	50,610) 737)						
Living Wage for	<b>Employm</b> & Poverty	<b>ent</b> Median Inco \$48,607	me						
1 Adult, 1 Child Household \$32.45	Hourly Wage fo FMR, 2BR Apartm \$30.92	w/lligh Cabaal D							
Health	<b>No Health Insuran</b> Employed 9.4%	ice Free/Reduced Lu Program							
& Poverty	Unemployed 22.6%	<b>39</b>	/0						
<b>Gender</b> & Poverty		Of Those Families Female Heads of Ho and Children Pre	usehold						
& FOVGILY High School Diploma Only	Median Media Earnings Earnin \$45,622 \$28,89	live in Pov	erty						

US Poverty Rate: 15.5% • NYS Poverty Rate: 15.7%



## **Sullivan County**

CACHE (Community Action Commission to Help the Economy, Inc.) www.sullivancountycache.org



63 South Main Street

63 South Main Street Liberty, NY 12754-1808 845-292-5821

#### County Population: 75,818

Population for whom poverty status is determined: Overall 72,922 Population Under 18 16,051 Population 25 & Over 51,031 Population over 65 12,234

17.1% County poverty R A T E

#### Living In Poverty

Individuals 17.1% 12,479 Children (Under 18) 25.1% 4,024 Adults 25+ 14.4% 7,344 Senior Citizens 65+ 9.9% 1,216

> 60 I NYSCAA Community Commons

# TIOGA Ovego

9 Shaldon Gu

9 Sheldon Guile Blvd. Owego, NY 13827 607-687-4222

#### County Population: 49,649

Population for whom poverty status is determined: Overall

**49,200** Population Under 18 **10,810** Population 25 & Over **34,652** Population over 65 **8,690** 

# 11.0% COUNTY POVERTY R A T E

#### **Living In Poverty**

Individuals 11.0% 5,405 Children (Under 18) 14.7% 1,593 Adults 25+ 8.6% 2,989 Senior Citizens 65+ 5.9% 515

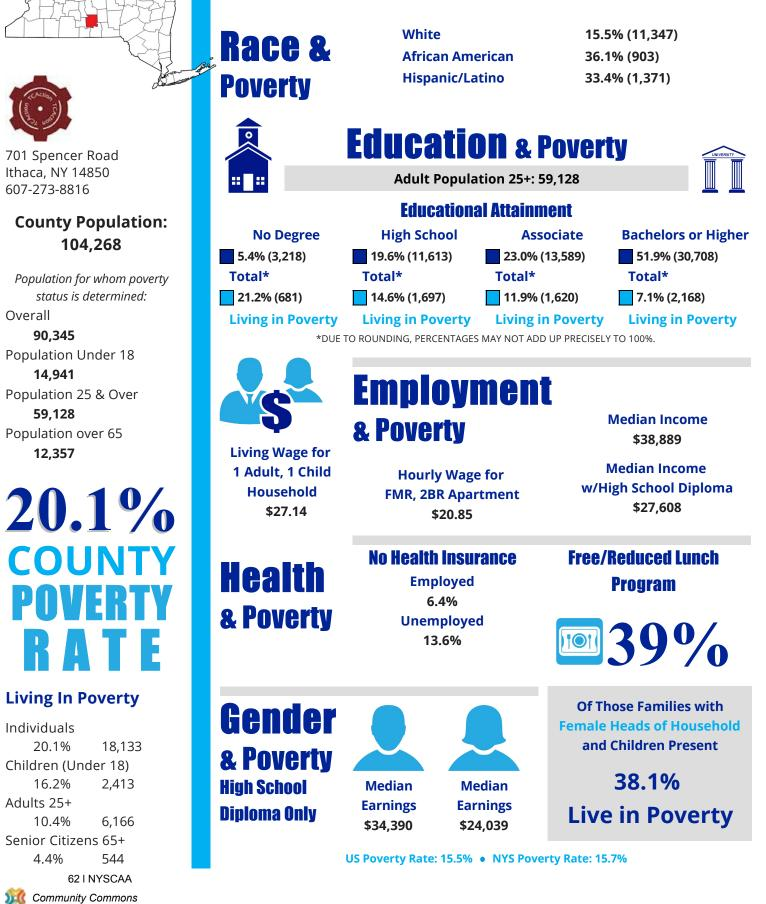
	Tioga County Tioga Opportunities, Inc. www.tiogaopp.org						
		White		10.8%	o (5,168)		
ßa	Race &	African Ame	erican	21.7%	60)		
0	<b>Poverty</b>	Hispanic/La	tino	6.6%	(52)		
	Education & Poverty     Adult Population 25+: 34,652						
		<b>Educationa</b>	<b>I Attainm</b>	ent			
	No Degree	High School	Asso	ociate	Bachelors or H	ligher	
	9.6% (3,326)	35.2% (12,190)	30.0% (1	10,395)	25.2% (8,741)		
	Total*	Total*	Total*		Total*		
	23.9% (794)	10.9% (1,325)	5.6% (57	-	3.3% (291)		
	Living in Poverty	Living in Poverty Living i TO ROUNDING, PERCENTAGES MAY NOT AD		n Poverty Living in Poverty			
	Living Wage for 1 Adult, 1 Child Household \$25.14	Employs & Poverty Hourly Wage FMR, 2BR Apar \$14.02	e for	M M( w/Hig	edian Income \$37,695 edian Income h School Diplo \$30,609		
	Voolth	No Health Insu	<b>ance</b>	Free/Reduced Lunch			
	Health	Employed		Program			
	& Poverty	7.8% Unemployed 22.0%		<b>53%</b>			
	<b>Gender</b> & Poverty			Female H	se Families wir eads of House hildren Presen	hold	
	High School	Median Me	dian	3	33.9%		
	Diploma Only		nings		in Pover	tv	
		\$37,465 \$23	8,289	LIVE		L y	
	US Poverty Rate: 15.5%  • NYS Poverty Rate: 15.7%						



## **Tompkins County**

**Tompkins Community Action, Inc.** 

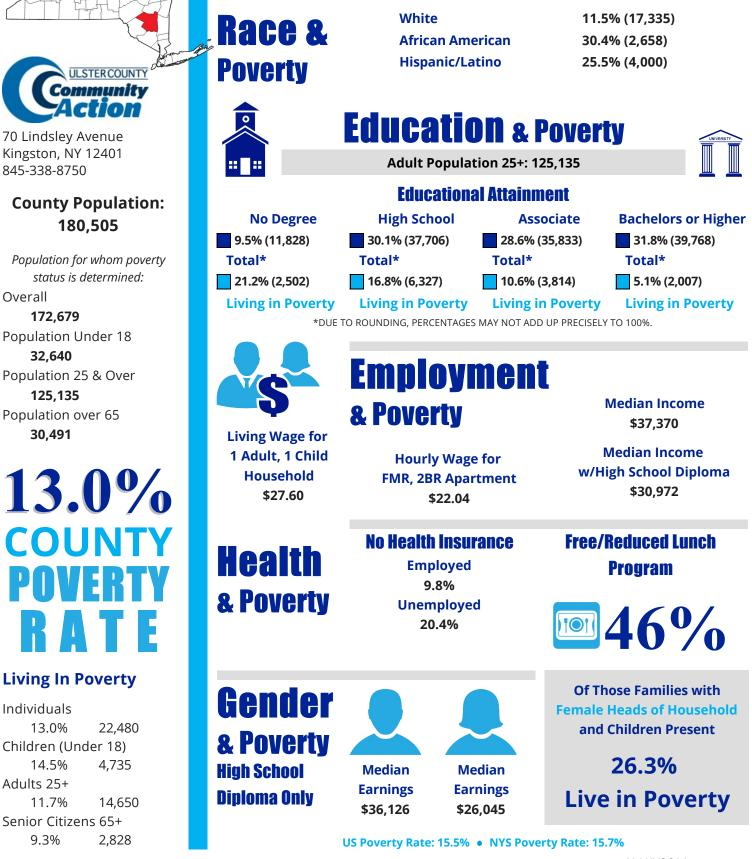
www.tcaction.org

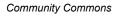


## Ulster County

**Ulster County Community Action, Inc.** 

www.uccac.org



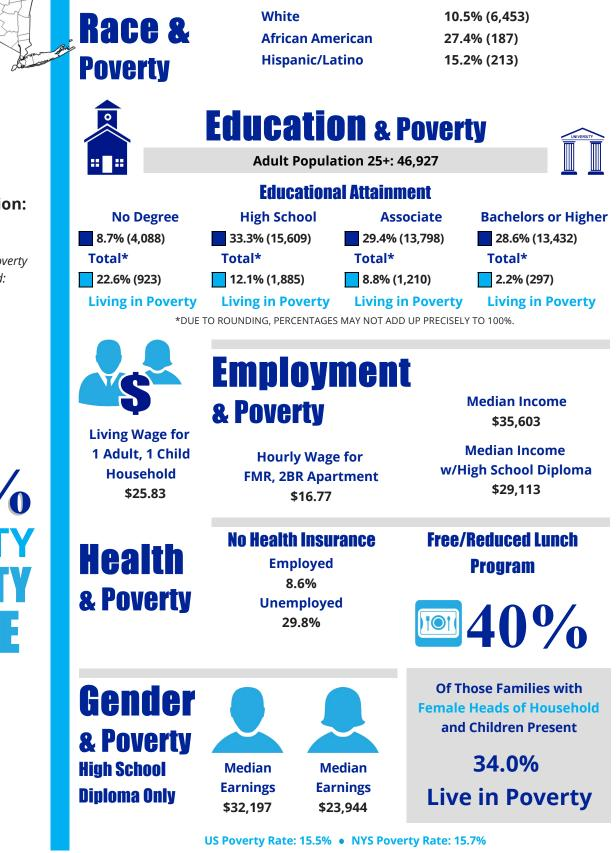


ULSTER

### Warren County

Warren/Hamilton Counties Community Action Agency

www.wahacaa.org





VARREN

190 Maple Street Glens Falls, NY 12801 518-793-0638

#### County Population: 64,911

Population for whom poverty status is determined: Overall

63,997 Population Under 18 12,016 Population 25 & Over 46,927 Population over 65 12,471

# 11.1% COUNTY POVERTY R A T E

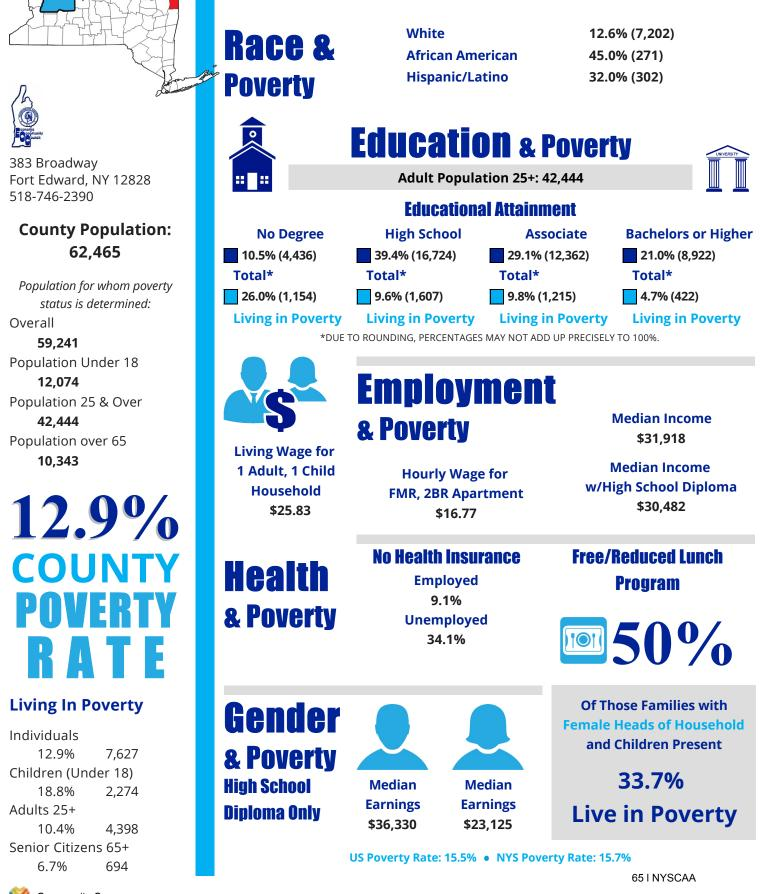
#### **Living In Poverty**

Individuals 11.1% 7,079 Children (Under 18) 16.1% 1,928 Adults 25+ 9.2% 4,315 Senior Citizens 65+ 8.0% 999 64 I NYSCAA Community Commons

## Washington County

Washington County EOC, Inc.

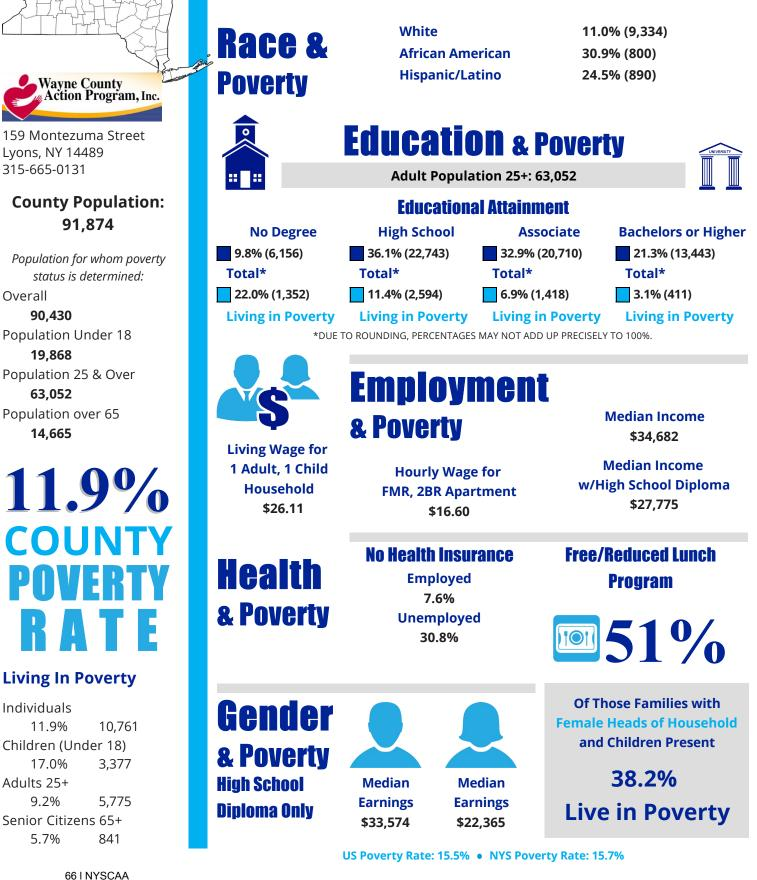
www.washingtoncountyeoc.com



## Wayne County

Wayne County Action Program, Inc.

www.waynecap.org

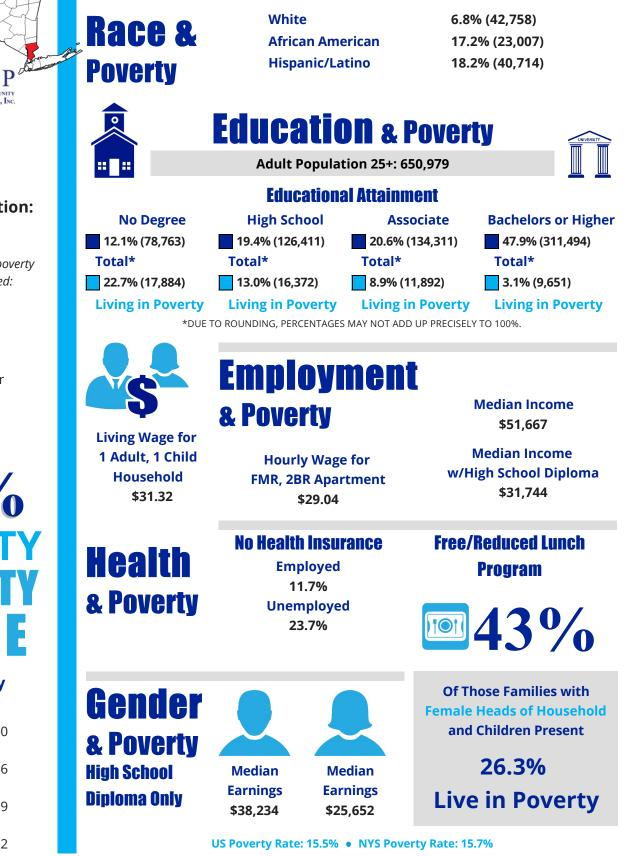




### Westchester County

Westchester Community Opportunity Program, Inc. (WestCOP)

www.westcop.org





2 Westchester Plaza Elmsford, NY 10523 914-592-5600

#### County Population: 969,229

Population for whom poverty status is determined: Overall

**945,758** Population Under 18 **218,852** Population 25 & Over **650,979** Population over 65 **146,149** 

## 9.8% COUNTY POVERTY R A T E

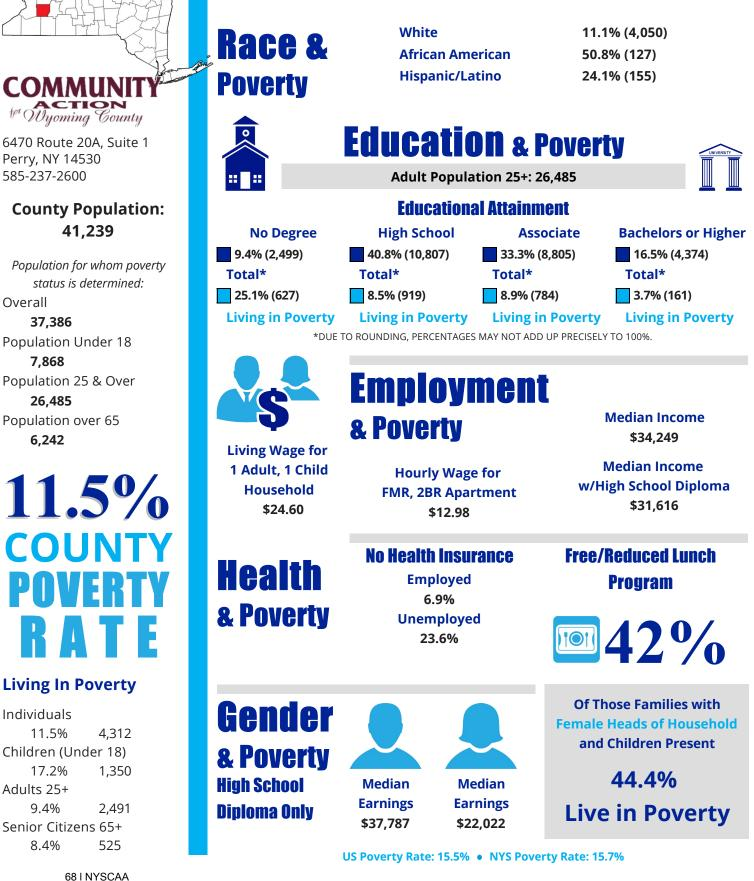
#### **Living In Poverty**

Individuals 9.8% 92,600 Children (Under 18) 12.2% 26,666 Adults 25+ 8.6% 55,799 Senior Citizens 65+ 8.4% 12,232

Community Commons

#### Wyoming County Community Action for Wyoming County

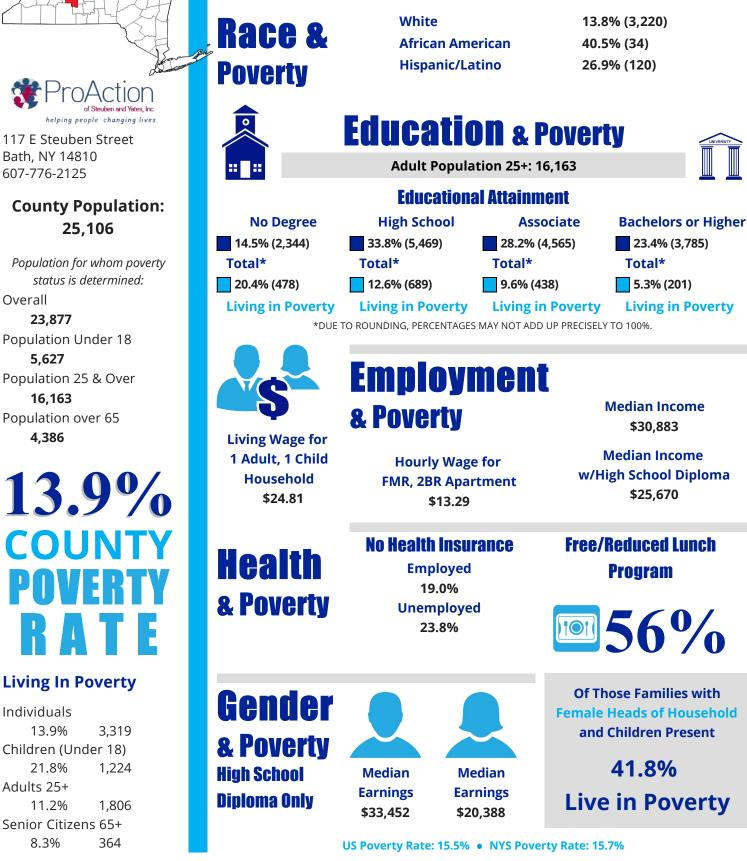
www.wccainc.org



## Yates County

Pro Action of Steuben and Yates, Inc.

www.proactioninc.org



# **City Profiles**



## **City of Albany**

**Albany Community Action Partnership** 

www.albanycap.org

	Race &	White African An	nerican		) (8,899) (9,148)	
ity	Poverty	Hispanic/L			(3,214)	
hip Ave. 2206		Educati				VERSITY
		•	ation 25+: 58,			
ulation:			nal Attainme			
425	No Degree	High School	Assoc	_	Bachelors or Hi	-
	10.2% (5,985) Total*	26.2% (15,423) Total*	26.1% (15 Total*	,358)	37.5% (22,086) Total*	
whom poverty etermined:	39.4% (2,358)	27.2% (4,190)	16.0% (2,4	157)	6.9% (1,533)	
	Living in Poverty	Living in Poverty		- <b>-</b>	Living in Pove	rtv
nder 18		TO ROUNDING, PERCENTAG			•	
5 & Over	S	Employ	ment			
ver 65	Y	& Poverty		IVI (	edian Income \$37,246	
6%					edian Income h School Diplon \$27,077	na
ту		No Health Insu	<b>Irance</b>			
IT	Health	Employee				
<b>IRTV</b>		9.9%				
	& Poverty	Unemploy	ed			
TE		20.8%	_			
overty	Gender			Female H	se Families with eads of Househ hildren Present	old
	& Poverty			anu ci	indren Present	
22,826	High School	Median N	ledian	4	4.6%	
ler 18) 5,310	Diploma Only	-	ornings 27,140	Live	i <mark>n Pover</mark> t	У
10,538 is 65+ 1,344	US Poverty Rate: 15	5.5% • NYS Poverty Ra	nte: 15.7% • Alb	any County	Poverty Rate: 12.9	9%

albany community action partnershi

Albany ALBANY

THE POWER OF CHANG 333 Sheridan A Albany, NY 122 518-463-3175

> **City Popu** 98,4

Population for w status is det Overall 89,256 Population Und 15,922 Population 25 8 58,852 Population ove

11,092

25.6 POVI

#### Living In Po

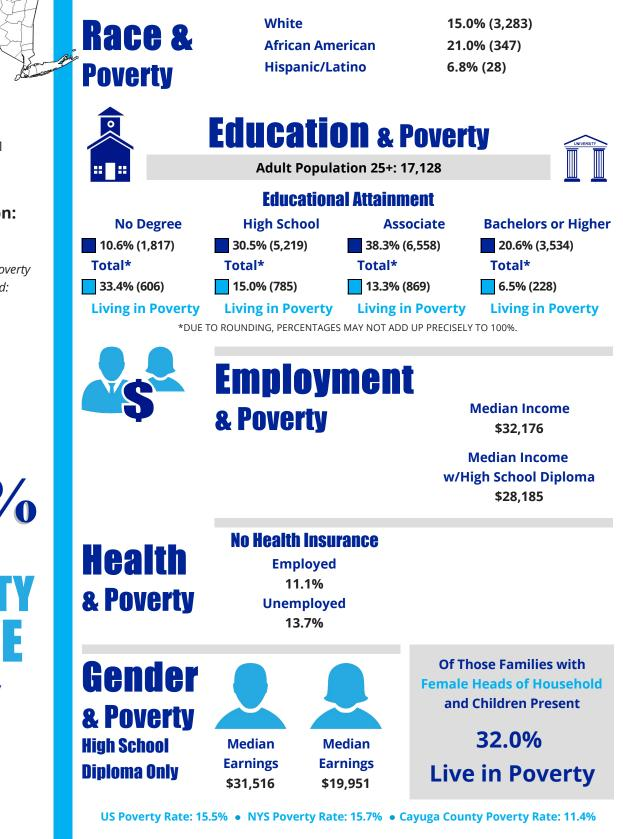
Individuals 25.6% Children (Unde 33.4% Adults 25+ 17.9% Senior Citizens 12.1% 1,344 72 I NYSCAA Community Commons



### City of Auburn

Cayuga/Seneca Community Action Agency, Inc.

<u>www.cscaa.com</u>





CAYUGA

89 York Street, Suite 1 Auburn, NY 13021 315-255-1703

City Population: 27,101

Population for whom poverty status is determined: Overall

24,769 Population Under 18 5,256 Population 25 & Over 17,128 Population over 65 4,089



#### Living In Poverty

Individuals 16.2% 4,008 Children (Under 18) 19.2% 1,008 Adults 25+ 14.5% 2,488 Senior Citizens 65+ 9.5% 387

### **City of Batavia**

**Community Action of Orleans & Genesee** 

www.caoginc.org

H.	Deece	White	16	.8% (2,132)
m	Race &	African Ame		.8% (667)
de	Poverty	Hispanic/La	tino 37	.3% (172)
		Educatio	<b>n &amp; Pove</b>	
		Adult Popula	ation 25+: 9,908	
		Educationa	<b>i Attainment</b>	
:	No Degree	<b>High School</b>	Associate	<b>Bachelors or Higher</b>
	10.6% (1,046)	32.7% (3,240)	32.0% (3,168)	24.8% (2,454)
erty	Total*	Total*	Total*	Total*
	46.2% (483)	18.8% (610)	14.2% (451)	4.1% (101)
	Living in Poverty	Living in Poverty	Living in Poverty	y Living in Poverty
,		_	w/	\$32,550 Median Income High School Diploma
0				\$24,105
v	Health	<b>No Health Insur</b> Employed 9.3%		
	& Poverty	Unemployed 25.9%		
	Gender		Of T Femal	Those Families with e Heads of Household d Children Present
Ĺ	<b>Gender</b> & Poverty	25.9%	Of T Femal an	e Heads of Household d Children Present
	Gender	25.9%	Of T Femal an	e Heads of Household



GENESEE Batavia

409 East State Street Albion, NY 14411 585-589-5606

> **City Population** 15,012

Population for whom pop status is determined Overall

14,513 Population Under 18 3,122 Population 25 & Over 9,908 Population over 65 2,511



#### **Living In Poverty**

Individuals 20.8% 3,018 Children (Under 18) 29.2% 911 Adults 25+ 16.6% 1,645 Senior Citizens 65+ 13.2% 331 74 I NYSCAA Community Commons



### **City of Binghamton**

**Opportunities for Broome, Inc.** 

www.ofbonline.org

Opportunities for Broome, Inc. helping people, changing lives 5 W. State Street Binghamton, NY 13901 607-723-6493	Race & Poverty	White African Ame Hispanic/Lat Educatio Adult Populat	rican ! tino !	26.3% (8,817) 50.2% (2,908) 57.3% (1,948)
City Population: 46,277 Population for whom poverty status is determined: Overall 44,478 Population Under 18	No Degree 14.9% (4,261) Total* 46.0% (1,961) Living in Poverty *DUE T	Educationa High School 32.1% (9,175) Total* 25.3% (2,320) Living in Poverty	Attainment Associate 28.9% (8,247) Total* 19.1% (1,578) Living in Poven	
8,407 Population 25 & Over 28,589 Population over 65 6,874 33.60/0		<b>Employr</b> & Poverty		Median Income \$25,824 Median Income v/High School Diploma \$21,288
CITY POVERTY RATE	<b>Health</b> & Poverty	No Health Insur Employed 11.3% Unemployed 22.4%		
Living In Poverty Individuals 33.6% 14,925 Children (Under 18) 50.1% 4,210 Adults 25+ 23.3% 6,656 Senior Citizens 65+ 12.6% 865	<b>Gender</b> & Poverty High School Diploma Only US Poverty Rate: 15.	Earnings Earn \$24,047 \$19	dian hings ,123	f Those Families with ale Heads of Household and Children Present 57.2% ve in Poverty County Poverty Rate: 17.4%

BROOME

### City of Buffalo

Community Action Organization of Erie County, Inc.

www.caoec.org

Race &	White		20.4% (24,518) 38.3% (36,033) 47.5% (12,977)		
>	African Am Hispanic/L				
Poverty					
	<b>Educati</b>	<b>on &amp;</b> Pove			
		ation 25+: 163,432			
	Education	al Attainment			
No Degree	High School	Associate	<b>Bachelors or Highe</b>		
16.6% (27,042)	27.3% (44,686)	30.7% (50,143)	25.4% (41,561)		
Total*	Total*	Total*	Total*		
43.9% (11,862)	25.6% (11,441)	22.5% (11,293)	10.1% (4,177)		
Living in Poverty	Living in Poverty	Living in Povert	y Living in Poverty		
		w/	Median Income High School Diploma \$25,738		
	No Health Insu	irance			
Health	Employed	1			
_	9.5%	ad a			
<b>9</b> Povertv	Unemploye	zu -			
& Poverty	22.8%				
	22.8%		۲hose Families with		
& Poverty Gender	22.8%	Of			
Gender	22.8%	Of Femal			
<b>Gender</b> & Poverty		Of Femal an	e Heads of Household d Children Present		
Gender	Median M	Of Femal	e Heads of Household		

45 Jewett Ave, Ste 150 Buffalo, NY 14214 716-881-5150

City Population: 258,989

Population for whom poverty status is determined: Overall

250,701 Population Under 18 58,336 Population 25 & Over 163,432 Population over 65 30,030

**31.2%** CITY **POVERTY R A T E** 

#### **Living In Poverty**

Individuals 31.2% 78,270 Children (Under 18) 47.8% 27,893 Adults 25+ 23.7% 38,773 Senior Citizens 65+ 16.3% 4,882 76 I NYSCAA

💢 Community Commons

### City of Canandaigua

Action for a Better Community, Inc.

www.abcinfo.org

HAAI					
	Race &	White		15.6% (1,533)	
	3 PD	African An		29.9% (29)	
TY Contraction	<b>Poverty</b>	Hispanic/I	atino	57.8% (78)	
₩ <b>_!</b> ₩ ¥					
Street 4604		<b>Educati</b>			
4004		Luuvali			
lation:		Adult Popu	ılation 25+: 7,146		
60		Education	nal Attainment		
50	No Degree	<b>High School</b>	Associat	e Bachelors or High	er
hom poverty	5.7% (405)	23.4% (1,671)	31.1% (2,224		
ermined:	Total*	Total*	Total*	Total*	
	30.4% (123)	25.4% (424)	9.9% (219)	4.0% (114)	
ler 18	Living in Poverty	Living in Poverty	•		/
	*DUE <sup>-</sup>	TO ROUNDING, PERCENTAG	ES MAY NOT ADD UP PF	RECISELY TO 100%.	
k Over			_		
		Employ	ment		
r 65				Median Income	
	-	& Poverty		\$34,018	
				Median Income	
5 V/0				w/High School Diploma	
				\$21,169	
Y					
	Hoolth	No Health Ins			
	Health	Employe	d		
	& Poverty	7.1% Unemploy	ed		
		39.6%	cu		
verty	Gender			Of Those Families with	
	uciiuCí		Fe	male Heads of Househol	d
1,680	& Poverty			and Children Present	
r 18) 444	High School	Median N	ledian	38.8%	
<b>-</b> -	_		arnings		
880	Diploma Only	\$27,569 \$	16,417	_ive in Poverty	
65+	US Poverty Rate: 15	5% • NYS Poverty Pa	nte: 15 7% • Ontari	o County Poverty Rate: 10.3%	
221				o county roverty Rate. 10.3%	



ONTARIO

550 East Main Street Rochester, NY 14604 585-325-5116

#### City Population: 10,460

Population for whom pove status is determined: Overall **10,316** Population Under 18 **2,017** Population 25 & Over **7,146** Population over 65 **2,025** 



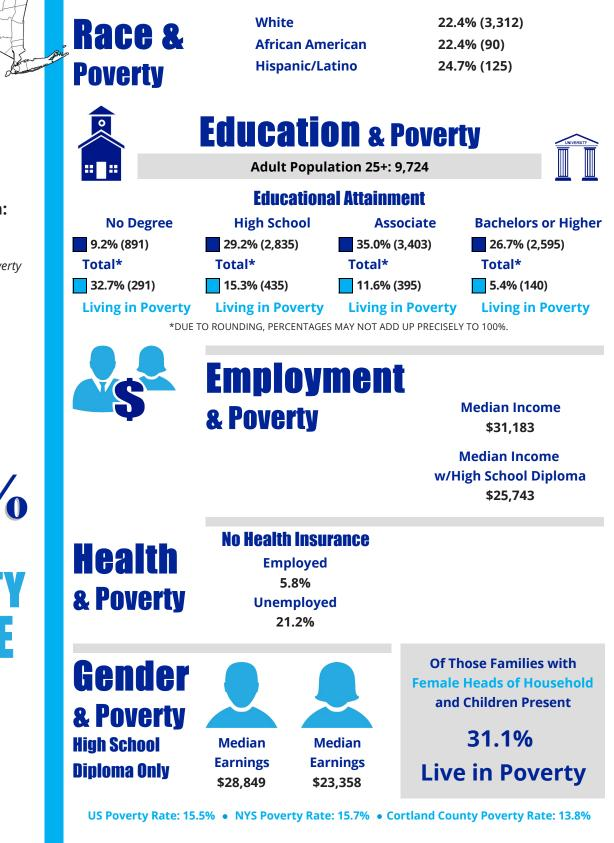
#### Living In Poverty

Individuals 16.3% 1,680 Children (Under 18) 22.0% 444 Adults 25+ 12.3% 880 Senior Citizens 65+ 10.9% 221

### **City of Cortland**

**CAPCO Cortland County Community Action Program, Inc.** 

www.capco.org



ORTLAN

32 N. Main Street Cortland, NY 13045 607-753-6781

> **City Population:** 19,018

Population for whom poverty status is determined: Overall 15,963 Population Under 18 3.084 Population 25 & Over 9,724 Population over 65 2,114

22.4%CITY POVERT

#### **Living In Poverty**

Individuals 22.4% 3,571 Children (Under 18) 22.1% 680 Adults 25+ 13.0% 1,261 Senior Citizens 65+ 15.2% 322 78 I NYSCAA Community Commons

### **City of Elmira Schuyler Counties** www.cseop.org

Economic Opportunity Program, Inc. Strengthening the fabric of our community

650 Baldwin Street Elmira, NY 14901 607-734-6174

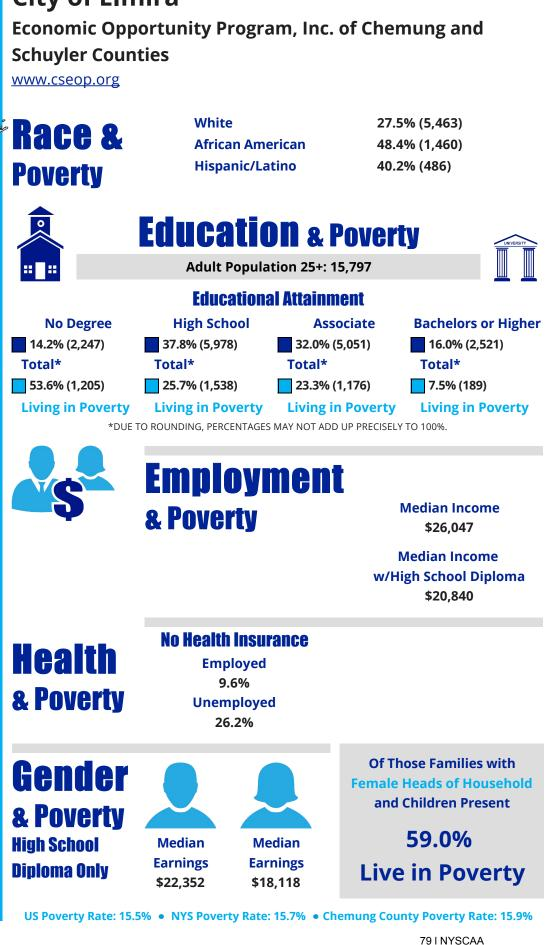
#### **City Population:** 28,583

Population for whom poverty status is determined: Overall 24,948 Population Under 18 6,549 Population 25 & Over 15.797 Population over 65 2,901



#### **Living In Poverty**

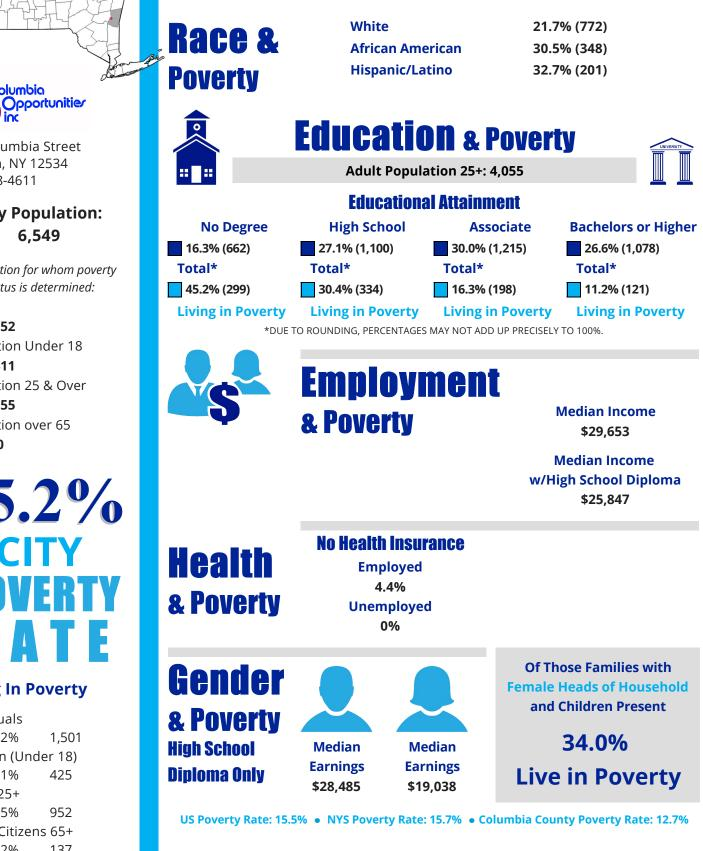
Individuals 31.7% 7,912 Children (Under 18) 41.6% 2,725 Adults 25+ 26.0% 4,108 Senior Citizens 65+ 17.4% 504



### **City of Hudson**

**Columbia Opportunities, Inc.** 

www.columbiaopportunities.org



)pportunities 540 Columbia Street

Hudson, NY 12534 518-828-4611

> **City Population:** 6,549

Population for whom poverty status is determined: Overall 5.952 Population Under 18 1,411 Population 25 & Over 4,055 Population over 65 680

25.2% CITY POVERI

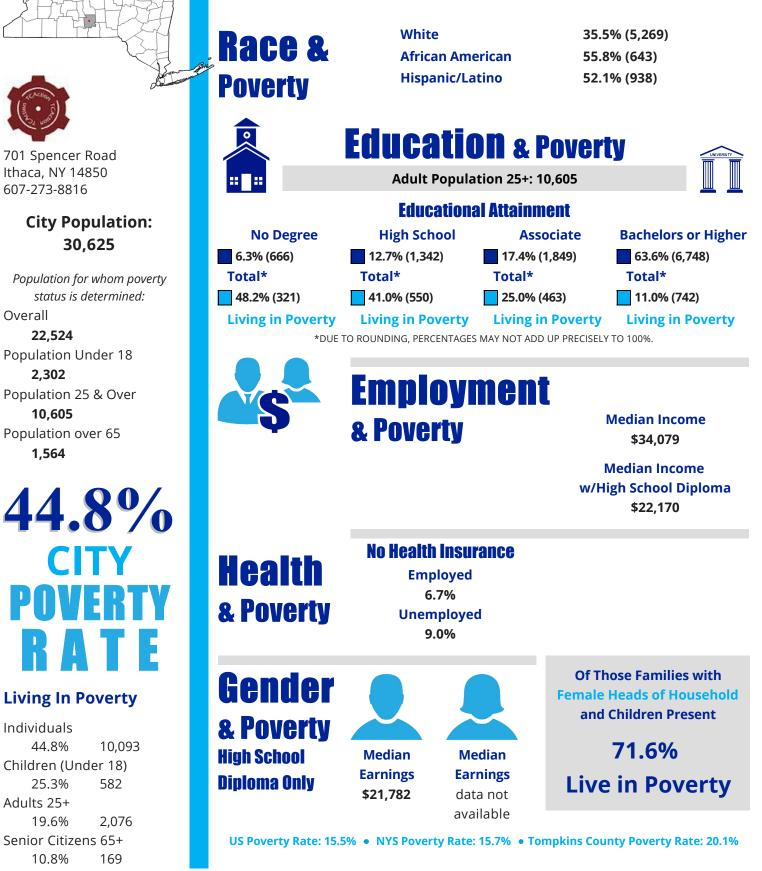
#### Living In Poverty

Individuals 25.2% Children (Under 18) 30.1% Adults 25+ 23.5% Senior Citizens 65+ 20.2% 137 80 I NYSCAA Community Commons

### **City of Ithaca**

**Tompkins Community Action, Inc.** 

www.tcaction.org





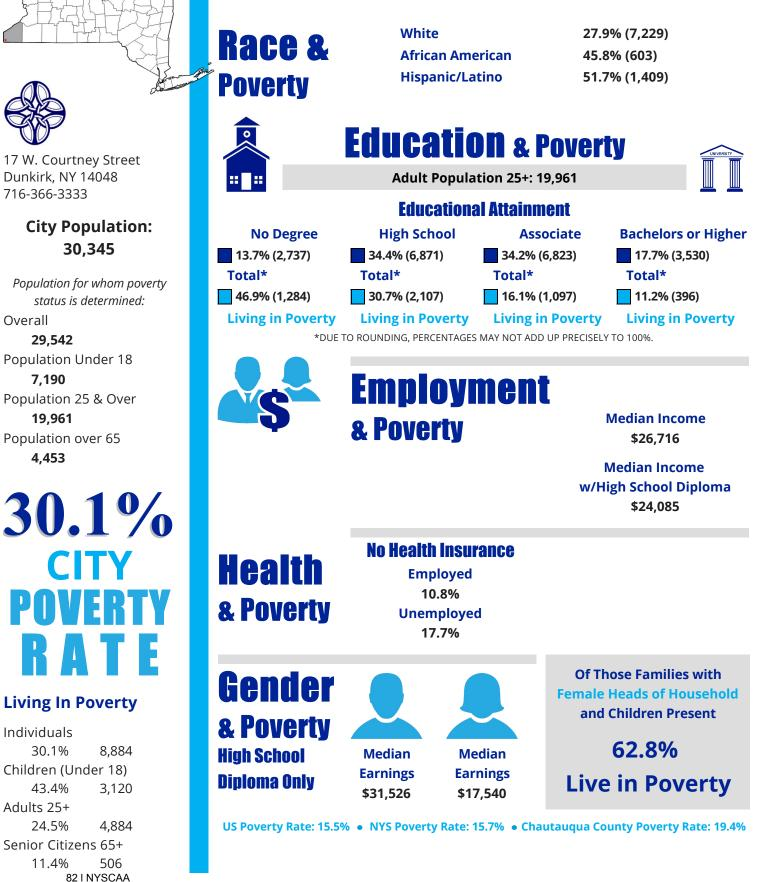
Overall

81 I NYSCAA

### City of Jamestown

Chautauqua Opportunities, Inc.

www.chautauquaopportunities.com



🐹 Community Commons

HAUTAUOUA

### **City of Johnstown**

Fulmont Community Action Agency, Inc.

www.fulmont.org

	_	White	11	5.8% (1,185)
	Race &	African Am		.3% (13)
Frank	1 Ale	Hispanic/La		.6% (8)
d Birder	Poverty			
nty Annex Bldg.		Education	<b>DN &amp; Pove</b>	
2068 1		Adult Popul	ation 25+: 5,880	
·		Education	al Attainment	
pulation:	No Degree	High School	Associate	<b>Bachelors or Higher</b>
,431	10.4% (611)	34.1% (2,007)	31.5% (1,851)	24.0% (1,411)
or whom poverty	Total*	Total*	Total*	Total*
determined:	27.3% (167)	16.5% (332)	12.7% (235)	5.4% (76)
	Living in Poverty	Living in Poverty		
	*DUE 7	TO ROUNDING, PERCENTAGE	S MAY NOT ADD UP PRECIS	ELY TO 100%.
Jnder 18				
		Employ	mont	
25 & Over		LIIIPION	Πσπι	
over 65		& Poverty		Median Income
				\$30,437
				Median Income
			w/	High School Diploma
<b>6%</b>				\$24,297
ΤΥΙ	Hoolth	No Health Insu		
	Health	Employed		
FRTY	& Poverty	10.9%		
	<b><i><u>A</u>FUVGILY</i></b>	Unemploye 33.4%	a	
TE		55.470		
			Of	Those Families with
Poverty	Gender			le Heads of Household
overty				nd Children Present
1.000	& Poverty			
1,290	High School	Median M	edian	24.0%
nder 18) 277	Diploma Only	-	rnings Liv	ve in Poverty
£11		\$26,351 \$2	1,903	empoverty
810	US Poverty Rate: 1	55% • NYS Poverty Pa	te: 15.7% • Fulton Cou	unty Poverty Rate: 16.7%
ens 65+				ancy i over ty hate. 10.770
213				



FULTON Johnst

Park St. Count Fonda, NY 120 518-853-3011

> **City Pop** 8,4

Population for status is d Overall 8,281 Population Ur 1,808 Population 25 5,880 Population ov 1,337



#### Living In P

Individuals 15.6% Children (Und 15.3% Adults 25+ 13.8% Senior Citizen 15.9% 213

### City of Kingston

**Ulster County Community Action, Inc.** 

www.uccac.org

LLH				
	Dara o	White	14.	5% (2,379)
V.	Race &	African Ame	erican 32.	6% (1,252)
DUNTY	Poverty	Hispanic/La	tino 23.	8% (877)
		Educatio	<b>)N &amp; Pover</b>	UNIVERSITY
1			tion 25+: 16,332	
ion:		Educationa	al Attainment	
	No Degree	High School	Associate	<b>Bachelors or Higher</b>
	15.9% (2,596)	32.9% (5,370)	26.9% (4,390)	24.3% (3,976)
n poverty	Total*	Total*	Total*	Total*
ined:	19.5% (505)	19.0% (1,021)	16.0% (702)	3.9% (153)
	Living in Poverty	Living in Poverty	Living in Poverty	Living in Poverty
1.0	*DUE 1	TO ROUNDING, PERCENTAGES	MAY NOT ADD UP PRECISEL	Y TO 100%.
18				
/er		Employ	nont	
		rmhinai	Πσπι	
		<b>&amp; Poverty</b>		Median Income
				\$30,330
				Median Income
			w/F	ligh School Diploma
				\$26,126
		No Health Insu	rance	
	Health	Employed		
TV		13.5%		
	& Poverty	Unemploye	d	
		12.4%		
	Gender			hose Families with
ty	UVIIUUI			Heads of Household
	& Poverty		and	l Children Present
90		Median Me	edian	29.6%
3)	High School		nings	
18	Diploma Only	-	6,534 Live	e in Poverty
51		<i>₽∠J,I</i> ⊣J ₹20	5,537	
31 -	US Poverty Rate: 15	5.5% • NYS Poverty Rat	e: 15.7% • Ulster Cour	ty Poverty Rate: 13.0%
)				



70 Lindsley Avenue Kingston, NY 12401 845-338-8750

ULSTER

City Population: 23,506

Population for whom pover status is determined: Overall 23,113 Population Under 18 5,115 Population 25 & Over 16,332 Population over 65 3,377



#### **Living In Poverty**

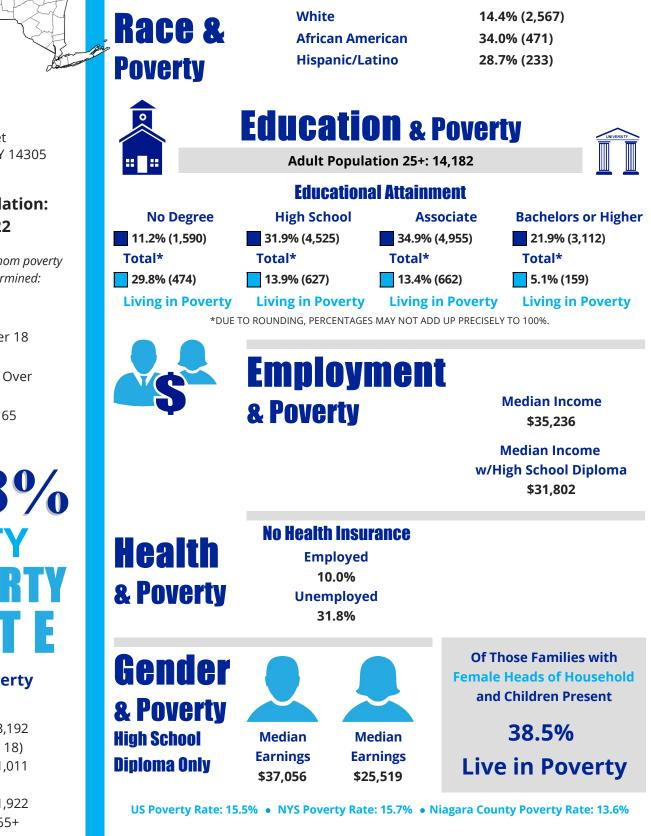
Individuals 18.1% 4,190 Children (Under 18) 29.7% 1,518 Adults 25+ 14.6% 2,381 Senior Citizens 65+ 10.3% 349 84 | NYSCAA

Community Commons

### City of Lockport

Niagara Community Action Program, Inc.

www.niagaracap.org





1521 Main Street Niagara Falls, NY 14305 716-285-9681

City Population: 20,722

Population for whom poverty status is determined: Overall

20,226 Population Under 18 4,322 Population 25 & Over 14,182 Population over 65 2,869



#### **Living In Poverty**

Individuals 15.8% 3,192 Children (Under 18) 23.4% 1,011 Adults 25+ 13.6% 1,922 Senior Citizens 65+ 10.6% 303

### **City of Middletown Regional Economic Community Action Program, Inc.** (RECAP)

www.recap.org



40 Smith Street Middletown, NY 10940 845-342-3978

#### **City Population:** 27,601

Population for whom poverty status is determined: Overall 27,439 Population Under 18 6,501 Population 25 & Over 17,704 Population over 65 3,041



#### **Living In Poverty**

Individuals 16.8% 4,605 Children (Under 18) 26.6% 1,726 Adults 25+ 13.9% 2,464 Senior Citizens 65+ 11.7% 355 86 I NYSCAA Community Commons

<u>mmnecap.org</u>			
	White	15	<b>5.3% (2,014)</b>
Race &	African Ame	rican 13	8.7% (824)
Poverty	Hispanic/Lat	tino 20	).5% (2,189)
	Educatio	) <b>II &amp; Pove</b>	
	Adult Popula	tion 25+: 17,704	
	Educationa	<b>i Attainment</b>	
No Degree	High School	Associate	<b>Bachelors or Higher</b>
16.0% (2,840)	33.0% (5,847)	32.6% (5,772)	18.3% (3,245)
Total*	Total*	Total*	Total*
22.6% (642)	17.9% (1,047)	10.0% (579)	6.0% (196)
Living in Poverty	Living in Poverty	Living in Povert	y Living in Poverty
*DUI	E TO ROUNDING, PERCENTAGES	MAY NOT ADD UP PRECISE	ELY TO 100%.
\$	<b>Employ</b> & Poverty	nent	Median Income \$33,278
		w/	Median Income High School Diploma \$30,509
llaalth	No Health Insur	ance	
Health	Employed		
o Dovortu	13.2%		
<b>&amp; Poverty</b>	Unemployed	ł	
	33.6%		

Gender & Poverty **High School** Median Median **Earnings Earnings Diploma Only** \$31,662 \$28,942

**Of Those Families with** Female Heads of Household and Children Present

46.3% **Live in Poverty** 

US Poverty Rate: 15.5% • NYS Poverty Rate: 15.7% • Orange County Poverty Rate: 12.7%

### **City of Mount Vernon**

Westchester Community Opportunity Program, Inc. (WestCOP)

www.westcop.org

-	Race &	White		1% (2,201)
Le de la contraction de la con	Poverty	African Am Hispanic/La		9% (6,998) 1% (2,773)
	<u></u>	Educatio	DN & Pover	
		Adult Popula	ation 25+: 46,281	
		Education	al Attainment	
rty	No Degree 15.7% (7,283) Total* 25.2% (1,837) Living in Poverty	High School 27.9% (12,928) Total* 19.5% (2,526) Living in Poverty	Associate 27.1% (12,558) Total* 12.3% (1,549) Living in Poverty	Bachelors or Higher 29.2% (13,512) Total* 5.0% (673) Living in Poverty
	\$	<b>Employ</b> & Poverty	ment	Median Income \$36,436
, D			w/ł	Median Income ligh School Diploma \$27,152
7	<b>Health</b> & Poverty	<b>No Health Insu</b> Employed 14.3% Unemploye 29.2%		
	<b>Gender</b> & Poverty High School Diploma Only	Earnings Ear	edian	hose Families with Heads of Household I Children Present 25.1% e in Poverty
	US Poverty Rate: 15.5	% • NYS Poverty Rate:	15.7% • Westchester C	ounty Poverty Rate: 9.8%

2 Westchester Plaza Elmsford, NY 10523 914-592-5600

EST(

VESTCHESTER COMMUNITY OPPORTUNITY PROGRAM, INC.

ESTCHES

City Population: 68,217

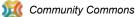
Population for whom pover status is determined: Overall **67,501** Population Under 18 **14,884** Population 25 & Over **46,281** Population over 65

9,201

**16.0%** CITY **POVERTY R A T E** 

#### **Living In Poverty**

Individuals 16.0% 10,807 Children (Under 18) 22.1% 3,286 Adults 25+ 14.2% 6,585 Senior Citizens 65+ 13.4% 1,234



87 I NYSCAA

### **City of New Rochelle**

Westchester Community Opportunity Program, Inc. (WestCOP)

www.westcop.org

	- ARA	<b>Race &amp;</b> Poverty	White African Ar Hispanic/I	nerican	9.2% (4,404) 14.2% (2,049) 17.8% (3,994)
			•	lation 25+: 52,442	
rty		No Degree 16.7% (8,731) Total* 23.5% (2,054) Living in Poverty *DUE 1	Educatio High School 18.9% (9,931) Total* 15.2% (1,507) Living in Poverty		Total* 3.3% (760) rty Living in Poverty
, D			<b>Employ</b> & Poverty		Median Income \$49,597 Median Income w/High School Diploma \$31,401
Y		<b>Health</b> & Poverty	<b>No Health ins</b> Employe 14.2% Unemploy 24.4%	d	
		<b>Gender</b> & Poverty High School Diploma Only	Earnings Ea	Aedian Arnings	of Those Families with male Heads of Household and Children Present 23.6% Ve in Poverty
		US Poverty Rate: 15.59	% • NYS Poverty Rate	e: 15.7% • Westchest	er County Poverty Rate: 9.8%

2 Westchester Plaza Elmsford, NY 10523 914-592-5600

ESTO

Vestchester Community Deportunity Program, Inc

ESTCHES

**City Population:** 79,299

Population for whom povert status is determined: Overall 76,247 Population Under 18 16,632 Population 25 & Over 52,442 Population over 65 11,526



#### **Living In Poverty**

Individuals 11.4% 8,678 Children (Under 18) 14.0% 2,328 Adults 25+ 10.1% 5,318 Senior Citizens 65+ 11.5% 1,325 88 I NYSCAA Community Commons





40 Smith Street Middletown, NY 10940 845-342-3978

#### **City Population:** 28,406

Population for whom poverty status is determined: Overall 27,548 Population Under 18 9,265 Population 25 & Over 15,378 Population over 65 2,371



#### Living In Poverty

Individuals 33.0% 9,085 Children (Under 18) 45.3% 4,197 Adults 25+ 26.3% 4.038 Senior Citizens 65+ 18.3% 434

#### **City of Newburgh Regional Economic Community Action Program, Inc.** (RECAP) www.recap.org White 22.5% (2,203) **Race &** African American 45.4% (3,639) **Hispanic/Latino** 28.6% (3,998) **Poverty Education** & Poverty Adult Population 25+: 15,378 **Educational Attainment No Degree High School** Associate **Bachelors or Higher** 28.6% (4,396) 37.1% (5,706) 22.5% (3,465) 11.8% (1,811) Total\* Total\* Total\* Total\* 36.9% (1,624) 26.6% (1,515) 22.6% (783) 6.4% (116) **Living in Poverty Living in Poverty Living in Poverty** Living in Poverty \*DUE TO ROUNDING, PERCENTAGES MAY NOT ADD UP PRECISELY TO 100%.



### Employment & Poverty

Median Income \$27,844

Median Income w/High School Diploma \$26,382

<b>Health</b> & Poverty	No Health Insurance Employed 26.5% Unemployed 25.9%		
<b>Gender</b> & Poverty High School Diploma Only	Median Earnings \$29,590	Median Earnings \$23,287	Of Those Families with Female Heads of Household and Children Present 55.7% Live in Poverty

US Poverty Rate: 15.5% • NYS Poverty Rate: 15.7% • Orange County Poverty Rate: 12.7%

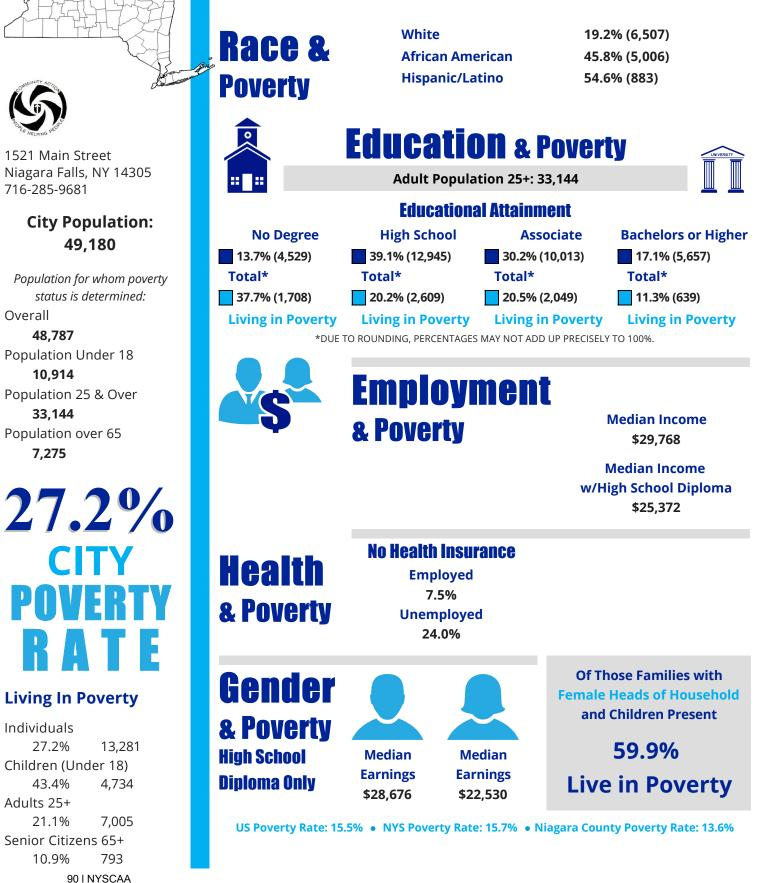
89 I NYSCAA



### City of Niagara Falls

Niagara Community Action Program, Inc.

www.niagaracap.org



 Community Commons

NIAGARA

### City of Norwich

**Opportunities for Chenango, Inc.** 

www.ofcinc.org

LAH -						
	Race &	White			% (1,485)	
Frank	3.Ap	Hispanic	American /Latino		% (47) % (136)	
de de	Poverty	inspanie		55.7	,,,,,,,,,,,,,,,,,,,,,,,,,,,,,,,,,,,,,,,	
			-			
et		Educat	<b>ION</b> & P	overi	V	UNIVERSITY
5			oulation 25+: 4		-	$\overline{\mathbb{M}}$
		Fducatio	onal Attainm	ent		
tion:	No Degree	High School		ociate	Bachelors o	r Higher
	10.9% (480)	34.1% (1,503)	30.3% (1		24.7% (1,09	-
n poverty	Total*	Total*	Total*	,,	Total*	
nined:	44.2% (212)	25.9% (389)	13.0% (1	73)	5.5% (60)	
	Living in Poverty	Living in Pover	ty Living in	Poverty	Living in Po	overty
		TO ROUNDING, PERCENTA			-	
18						
		Employ	mont	•		
ver	<b>V</b>	Employ	ymgmu			
5		& Poverty			Median Incom	ie
)					\$35,058	
				Ν	/ledian Incom	е
				w/Hi	gh School Dip	oloma
					\$25,111	
		No Health Ins	surance			
	Health	Employ	ed			
RTV I	o Dovortv	5.2%				
	& Poverty	Unemplo	oyed			
		0%				
		_		Of Th	ose Families v	with
rtv	Gender				Heads of Hou	
rty	_				Children Pres	
	& Poverty					
570 2)	High School	Median	Median		50.9%	
8) 4	Diploma Only	Earnings	Earnings	Live	in Dovo	rtu
-		\$25,574	\$23,375	Live	in Pove	ity
4	US Poverty Rate: 15.5	5% • NVS Doverty P	ate: 15 7% - Cho	nango Cou	nty Poverty Pat	e. 15 /04
+			ate. 13.770 • Clit		inty Foverty Kdl	C. 13.470
7						



HENANGO

44 West Main Street Norwich, NY 13815 607-334-7114

> City Population: 6,979

Population for whom pove status is determined: Overall **6,699** Population Under 18 **1,656** Population 25 & Over **4,406** 

Population over 65 **1,099** 



#### **Living In Poverty**

Individuals 24.9% 1,670 Children (Under 18) 34.1% 564 Adults 25+ 18.9% 834 Senior Citizens 65+ 10.7% 117

### **City of Oneonta**

**Opportunities for Otsego, Inc.** 

www.ofoinc.org

AH				
A A		White	28	.6% (2,429)
NA.	Race &	African Am	nerican 50	.0% (118)
1 dear	<b>Poverty</b>	Hispanic/L	atino 27	.6% (133)
vities				
EGO				_
)		Euucali	<b>on</b> & Povei	
		Adult Popu	lation 25+: 5,442	
ion:		Education	al Attainment	
				Pashalars or Lighar
	No Degree 5.1% (279)	High School 22.8% (1,243)	Associate 26.6% (1,448)	Bachelors or Higher 45.4% (2,472)
n poverty ined:	Total*	Total*	Total*	Total*
neu.	28.7% (80)	17.1% (213)	11.7% (170)	8.3% (205)
	Living in Poverty	Living in Poverty	<u> </u>	—
18			ES MAY NOT ADD UP PRECISE	
/er		Employ	ment	
		rmhinà		
	<b>_V</b>	& Poverty		Median Income \$30,320
				-
			(	Median Income
/0			W/	High School Diploma \$22,006
				<i>422,000</i>
		No Health Insu	irance	
TV	Health	Employed		
		10.0%		
	& Poverty	Unemploy	ed	
		5.7%		
_				
ty	Gender			۲hose Families with e Heads of Household
	_			d Children Present
97	& Poverty			
3)	High School	Median N	ledian	49.8%
)	Diploma Only	Earnings Ea	irnings	e in Poverty
3		\$25,755     \$ <sup>*</sup>	19,313	chiroverty
-	US Poverty Rate: 15	5.5% • NYS Poverty Ra	ite: 15.7% • Otsego Cou	inty Poverty Rate: 16.3%
2			-	

3 West Broadway Oneonta, NY 13820 607-433-8000

OTSEG

**City Populati** 13,863

Population for whom status is determin Overall 9,305 Population Under 18 1,361 Population 25 & Ove 5,442 Population over 65 1,231



#### **Living In Povert**

Individuals 29.0% 2,69 Children (Under 18) 17.3% 235 Adults 25+ 12.3% 668 Senior Citizens 65+ 8.3% 102

### **City of Oswego**

**Oswego County Opportunities, Inc.** 

www.oco.org

Osvego County Osvego County Osvego County Osvego County Osvego County Osvego County	<b>Race &amp;</b> Poverty	White African An Hispanic/I		27.8% (4,455) 60.1% (152) 53.0% (392)	
239 Oneida Street Fulton, NY 13069 315-598-4717 <b>City Population:</b>		Educati Adult Popu	<b>ON &amp; PO</b> lation 25+: 10,8		
17,880	Educational Attainment				
Population for whom poverty status is determined: Overall <b>17,101</b> Population Under 18 <b>3,454</b>	No Degree 11.5% (1,248) Total* 35.2% (439) Living in Poverty *DUE 1	High School 30.5% (3,313) Total* 25.1% (830) Living in Poverty TO ROUNDING, PERCENTAGE	Associa 29.4% (3,19 Total* 16.1% (514) Living in Po	ateBachelors or Higher26)28.6% (3,103)Total*)5.5% (172)overtyLiving in Poverty	
Population 25 & Over <b>10,860</b> Population over 65 <b>2,316</b>	\$	<b>Employ</b> & Poverty	ment	Median Income \$31,943	
28.9%				Median Income w/High School Diploma \$24,328	
POVERTY R A T E	<b>Health</b> & Poverty	<b>No Health Ins</b> Employe 9.2% Unemploy 14.9%	d		
Living In Poverty Individuals 28.9% 4,948 Children (Under 18) 38.4% 1,326 Adults 25+ 18.0% 1,955 Senior Citizens 65+ 9.6% 222	<b>Gender</b> <b>&amp; Poverty</b> High School Diploma Only US Poverty Rate: 15.	Earnings Ea \$35,227 \$	Aedian arnings 16,843	Of Those Families with emale Heads of Household and Children Present 65.0% Live in Poverty go County Poverty Rate: 18.3%	

### **City of Peekskill**

Westchester Community Opportunity Program, Inc. (WestCOP)

www.westcop.org

				10	40/ (4 025)
	CONS-RE-	<b>Race &amp;</b>	White African Am		4% (1,025) 3% (686)
			Hispanic/La		2% (1,323)
		Poverty	inspanie/La		270(1,323)
			Educatio	DN & Pover	
			Adult Popula	ation 25+: 16,640	
			Education	al Attainment	
		No Degree	<b>High School</b>	Associate	<b>Bachelors or Higher</b>
ty		19.6% (3,264)	30.7% (5,105)	22.2% (3,691)	27.5% (4,580)
		Total*	Total*	Total*	Total*
		19.4% (633)	12.0% (611)	14.6% (537)	3.4% (154)
		Living in Poverty	Living in Poverty	Living in Poverty	
		*DUE T	O ROUNDING, PERCENTAGES	S MAY NOT ADD UP PRECISEL	Y TO 100%.
				_	
			Employ	ment	
					Median Income
			<b>&amp; Poverty</b>		\$35,294
/					Median Income
0					ligh School Diploma
					\$27,002
			No Health Insu	rance	
		Health	Employed		
		o Dovortu	20.1%		
		& Poverty	Unemploye	d	
			31.8%		
				Of T	hose Families with
		Gender			Heads of Household
				and	l Children Present
		& Poverty			20.00/
		High School		edian	26.9%
		Diploma Only	-	rnings Live	e in Poverty
			\$32,018 \$2	5,303	
		US Poverty Rate: 15.59	6 • NYS Poverty Rate:	15.7% • Westchester C	ounty Poverty Rate: 9.8%

2 Westchester Plaza Elmsford, NY 10523 914-592-5600

ESTO

Westchester Community Deportunity Program, Inc

ESTCHES

**City Population:** 23,977

Population for whom poverty status is determined: Overall 23,808

Population Under 18 5,173 Population 25 & Over 16,640 Population over 65 3,428

12.4% CITY POVER FF 

**Living In Poverty** 

Individuals 12.4% 2,950 Children (Under 18) 12.0% 619 Adults 25+ 11.6% 1,935 Senior Citizens 65+ 11.2% 383 94 I NYSCAA Community Commons

### City of Plattsburgh

JCEO of Clinton and Franklin Counties, Inc.

www.jceo.org

nity	<b>Race &amp;</b> Poverty	White African Ame Hispanic/La	erican 37	.9% (3,555) .0% (181) .4% (167)
;		•	DI & Povel tion 25+: 10,774	
rrty	No Degree 10.6% (1,146) Total* 44.1% (505) Living in Poverty *DUE T	High School 24.4% (2,624) Total* 23.4% (614) Living in Poverty TO ROUNDING, PERCENTAGES Employi & Poverty	Associate 31.9% (3,441) Total* 19.0% (653) Living in Poverty MAY NOT ADD UP PRECISE	
0			w/I	Median Income High School Diploma \$24,896
Y	<b>Health</b> & Poverty	No Health Insu Employed 7.5% Unemployed 39.0%		
	<b>Gender</b> & Poverty High School Diploma Only	Earnings Ear	edian	Those Families with e Heads of Household d Children Present 48.3% e in Poverty
	US Poverty Rate: 15	.5% • NYS Poverty Rate	e: 15.7% • Clinton Cou	nty Poverty Rate: 16.1%

54 Margaret Street Plattsburgh, NY 12901 518-561-6310

Plattsburgh

City Population: 19,820

Population for whom pover status is determined: Overall **16,530** Population Under 18 **2,573** Population 25 & Over **10,774** Population over 65 **2,441** 

25.8% CITY POVERTY R A T E

#### **Living In Poverty**

Individuals 25.8% 4,265 Children (Under 18) 33.1% 852 Adults 25+ 17.9% 1,931 Senior Citizens 65+ 6.8% 166



na People. Chanaina Live community []

77 Cannon Street Poughkeepsie, NY 12601 845-452-5104

> **City Population:** 30,511

Population for whom poverty status is determined: Overall 29,720

Population Under 18 6,480 Population 25 & Over 20,013 Population over 65 4,210



#### **Living In Poverty**

Individuals 22.6% 6,722 Children (Under 18) 32.4% 2,101 Adults 25+ 17.7% 3,547 Senior Citizens 65+ 11.1% 465 96 I NYSCAA Community Commons New York State Community Action Association 

www.nyscommunityaction.org

### **City of Poughkeepsie**

**Community Action Partnership for Dutchess County** 

www.dutchesscap.org

Race & Poverty	White African An Hispanic/I		16.5% (2,192) 27.2% (3,058) 29.4% (1,757)		
	Educati Adult Popu				
No Degree	<b>Educatio</b> High School	<b>nal Attainme</b> Assoc		s or Higher	
20.2% (4,047) Total*	28.0% (5,610) Total*	28.3% (5,0 Total*	564) <b>2</b> 3.4% ( Total*	4,692)	
31.9% (1,291)	22.4% (1,256)	13.5% (76	2) 5.1% (2	38)	
Living in Poverty *DUE	Employ & Poverty	SES MAY NOT ADD U			
			Median Inc w/High School \$25,530	Diploma	
<b>Health</b> & Poverty	No Health Inst Employe 18.1% Unemploy 27.4%	d			
<b>Gender</b> & Poverty	Median	Aedian	Of Those Famili Female Heads of F and Children P <b>42.0%</b>	lousehold resent	
High School Diploma Only US Poverty Rate: 15	Earnings Ea	arnings 25,385	Live in Po	verty	

### **City of Rochester**

Action for a Better Community, Inc.

www.abcinfo.org

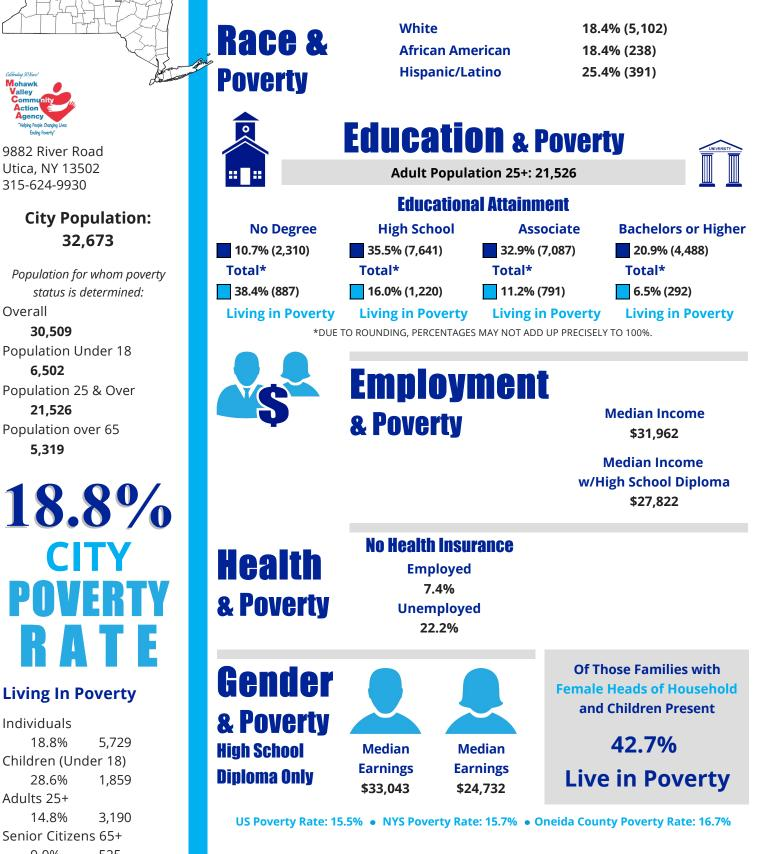
store the second	Race & Poverty	White African Ame Hispanic/La Educatio Adult Populat	erican 3 tino 4	25.0% (22,831) 39.1% (33,011) 42.6% (15,512)
City Population: 210,291 Population for whom poverty status is determined: Overall 201,694 Population Under 18	No Degree 19.1% (24,607) Total* 44.8% (11,026) Living in Poverty	Educationa High School 28.1% (36,237) Total* 27.0% (9,790) Living in Poverty	Attainment Associate 29.2% (37,709) Total* 23.2% (8,757) Living in Pover	Bachelors or Higher 23.7% (30,571) Total* 8.9% (2,709) Living in Poverty
<b>49,131</b> Population 25 & Over <b>129,124</b> Population over 65 <b>19,785</b>	*DUE T	TO ROUNDING, PERCENTAGES		Median Income \$29,014
<b>32.8%</b> CITY <b>POVERTY</b> <b>R A T E</b>	<b>Health</b> & Poverty	<b>No Health Insur</b> Employed 11.6% Unemployed	ance	Median Income r/High School Diploma \$22,930
Living In Poverty Individuals 32.8% 66,239 Children (Under 18) 50.5% 24,798 Adults 25+ 25.0% 32,282 Senior Citizens 65+ 14.7% 2,900	<b>Gender</b> <b>&amp; Poverty</b> High School Diploma Only	Earnings Ear \$25,045 \$21	rdian nings 1,826	Those Families with ale Heads of Household nd Children Present 56.5% Ve in Poverty ounty Poverty Rate: 14.9%

#### Living In Pove

### **City of Rome**

Mohawk Valley Community Action Agency, Inc.

www.mvcaa.com



5.319 18.8% PNVER

ONEID

9882 River Road Utica, NY 13502

315-624-9930

Overall

30,509

6.502

21,526

#### **Living In Poverty**

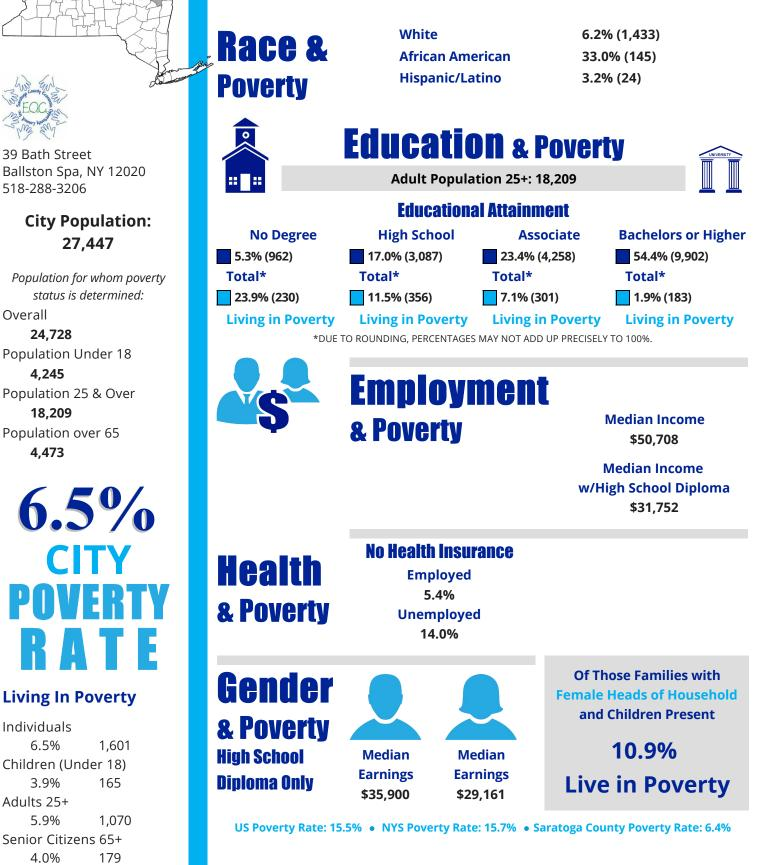
Individuals 18.8% 5.729 Children (Under 18) 28.6% 1,859 Adults 25+ 14.8% 3,190 Senior Citizens 65+ 9.9% 525 98 I NYSCAA Community Commons



### **City of Saratoga Springs**

Saratoga County EOC, Inc.

www.saratogaeoc.org



Overall

### **City of Schenectady**

Schenectady Community Action Program, Inc.

www.scapny.org

H		White		15 8	% (5,826)
S-H	Race &		American		% (4,470)
Jean	Poverty	Hispanio	c/Latino	41.6	% (2,804)
		Educat	<b>ion</b> &	Poveri	URVERSITY
7			oulation 25+:		
ו:		Educati	onal Attainr	nent	
verty	No Degree 16.0% (6,893) Total*	High Schoo 34.3% (14,800) Total*		sociate (12,350)	Bachelors or Highe 21.1% (9,123) Total*
:	24.8% (1,707)	16.4% (2,420)		(2,007)	6.6% (603)
	Living in Poverty	Living in Pove		n Poverty	Living in Poverty
	*DUE T	o rounding, percent			TO 100%.
	-3	& Povert			Median Income \$30,339
6					Median Income gh School Diploma \$22,313
<b>Y</b>	<b>Health</b> & Poverty	No Health In Employ 11.09 Unemplo 25.69	/ed % oyed		
E	Oondor	23.09	/0	Of Th	ose Families with
	<b>Gender</b> & Poverty				Heads of Household Children Present
	High School	Median	Median		52.4%
	Diploma Only	Earnings \$26,269	Earnings \$20,901	Live	in Poverty
	US Poverty Rate: 15.5%	• NYS Poverty Ra	ite: 15.7% • Sch	enectady Co	unty Poverty Rate: 12.0%



913 Albany Street Schenectady, NY 123 518-374-9181

> **City Populati** 65,554

Population for whom status is determin Overall 62,594 Population Under 1 13,617 Population 25 & Ove 43,166 Population over 65 8,206

21.19 CITY POVER L.

#### **Living In Povert**

Individuals 21.1% 13,2 Children (Under 18) 38.3% 5,21 Adults 25+ 15.6% 6,73 Senior Citizens 65+ 10.2% 840 100 I NYSCAA Community Commons



217 S Salina Street, 2nd Floor Syracuse, NY 13202 315-470-3300

#### City Population: 144,350

Population for whom poverty status is determined: Overall **130,985** Population Under 18 **30,702** Population 25 & Over **84,268** Population over 65 **15,497** 



#### Living In Poverty

Individuals 33.6% 44,060 Children (Under 18) 48.2% 14,806 Adults 25+ 25.0% 21,035 Senior Citizens 65+ 15.6% 2,424

City of Syr	acuse			
PEACE, Inc.				
www.peace-caa.o	rg			
	<del>. 0</del>			
Raca o	White		24.0%	(16,996)
Race &	Africa	n American	42.3%	(16,939)
Poverty	Hispar	nic/Latino	44.4%	(5,109)
R	Educa	tion <b>&amp;</b>	Povertv	
		opulation 25+:		
	Educa	tional Attainı	nent	
No Degree	High Scho	ol As	sociate I	Bachelors or Higher
18.8% (15,876)	26.0% (21,86	6) 28.0%	(23,590)	27.2% (22,936)
Total*	Total*	Total*		Total*
45.1% (7,156)	27.3% (5,973)	) 21.9%	(5,172)	11.9% (2,734)
Living in Poverty	Living in Pov	erty Living	in Poverty	Living in Poverty
*DUE	TO ROUNDING, PERCE	NTAGES MAY NOT AD	D UP PRECISELY TO	100%.
	_		_	
	Emplo	ymen	t	
				dian Income
-	& Pover	τγ		\$30,350
			Мо	dian Income
			_	School Diploma
				\$25,580
	No Health	Incuranco		
Health	Empl			
IIVAILII	11.	•		
& Poverty	Unem			
	17.	-		
Gender				e Families with
uchuci				ads of Household
& Poverty			and Ch	ildren Present
_	Median	Median	5	3.8%
High School	Earnings	Earnings		
Diploma Only	\$26,611	\$24,455	Live i	n Poverty
US Poverty Rate: 15.	-	-	nondaga County	y Poverty Rate: 15.2%





2231 Fifth Avenue Troy, NY 12180-2221 518-272-6012

City Population: 49,881

Population for whom poverty status is determined: Overall **45,327** Population Under 18 **9,464** Population 25 & Over **30,065** Population over 65 **5,491** 



#### **Living In Poverty**

Individuals 25.5% 11,541 Children (Under 18) 39.4% 3,725 Adults 25+ 17.8% 5,343 Senior Citizens 65+ 10.3% 564 102 | NYSCAA *Community Commons* 

CEO www.ceoempower	<b>y</b>			
Race & Poverty	White African	American ic/Latino	20.4% (6,6 37.3% (2,8 39.6% (1,7	57)
	Educa	t <b>ion</b> & P	overty	UNIVERSIT
	Adult Po	pulation 25+: 3	0,065	
	Educat	tional Attainm	ent	
No Degree 13.5% (4,044) Total* 33.7% (1,364) Living in Poverty *DUE T		31.7% (9 Total* 17.0% (7 Erty Living in NTAGES MAY NOT ADD	25,531) 25 Tot 1,619) 6.8 Poverty Livi UP PRECISELY TO 100% Median \$33 Median w/High Sch	3% (526) ng in Poverty
<b>Heaith</b> & Poverty	No Health I Emplo 8.2 Unemp 20.8	oyed % loyed	φ2.	/,410
<b>Gender</b> & Poverty			Of Those Fa Female Heads and Childr	
<b>&amp; FUVGILy</b> High School	Median Earnings	Median Earnings	48.8	8%

### City of Utica

Mohawk Valley Community Action Agency, Inc.

<u>www.mvcaa.com</u>

mpp 1					
ZA		White		23.3	% (8,804)
NH.	Race &	African A	merican	44.7	% (4,038)
de	Poverty	Hispanic	/Latino	45.7	% (3,110)
		<b>Educat</b> i	<b>ion</b> & F	overi	UNVERSITY
			ulation 25+: 3		
		Educatio	onal Attainm	ent	
ion:	No Degree	High School		ociate	<b>Bachelors or Higher</b>
	20.6% (7,723)	30.9% (11,570)	31.3% (*		17.2% (6,465)
n poverty	Total*	Total*	Total*		Total*
ined:	42.3% (3,263)	26.1% (3,022)	18.0% (2	2,116)	6.5% (419)
	Living in Poverty	Living in Pover	ty Living ir	Poverty	Living in Poverty
	*DUE 1	TO ROUNDING, PERCENTA	AGES MAY NOT ADD	UP PRECISELY	TO 100%.
8					
ver		Employ	/meni		
					Median Income
	Y	& Poverty			\$26,388
					Aedian Income
					gh School Diploma
0/					\$21,831
/0					
/		No Health Ins	surance		
	Health	Employ	ed		
		11.4%	)		
	& Poverty	Unemplo	-		
		22.5%	)		
				Of Th	ose Families with
41 J	Gender				Heads of Household
ty					Children Present
	& Poverty				
332 3)	High School		Median		56.9%
,) 12	Diploma Only	-	Earnings \$20,217	Live	in Poverty
20	US Poverty Rate: 15	5.5% • NYS Poverty I	Rate: 15.7% • O	neida Count	ty Poverty Rate: 16.7%

9882 River Road Utica, NY 13502 315-624-9930

ONEIDA

Utica

City Population: 61,337

Population for whom poverty status is determined: Overall

**58,714** Population Under 18 **15,130** Population 25 & Over **37,498** Population over 65 **8,518** 



#### Living In Poverty

Individuals 31.2% 18,332 Children (Under 18) 48.5% 7,342 Adults 25+ 23.5% 8,820 Senior Citizens 65+ 14.5% 1,236

20

Community Commons

### **City of Watertown**

**Community Action Planning Council of Jefferson County,** 

www.capcjc.org 🗲 Race & **Poverty** Watertown, NY 13601 315-782-4900 26,997 **No Degree** 

Inc.

African American	28.2% (466)
Hispanic/Latino	46.2% (907)

	Educatio	<b>N &amp; Pover</b>					
Adult Population 25+: 16,634							
<b>Educational Attainment</b>							
No Degree	<b>High School</b>	Associate	<b>Bachelors or Higher</b>				
10.4% (1,726)	32.4% (5,392)	37.5% (6,233)	19.7% (3,283)				
Total*	Total*	Total*	Total*				
45.3% (782)	23.1% (1,246)	14.8% (921)	5.5% (179)				
Living in Poverty	Living in Poverty	Living in Poverty	Living in Poverty				
*DUE T	*DUE TO ROUNDING, PERCENTAGES MAY NOT ADD UP PRECISELY TO 100%.						

### **Employment** & Poverty

Median Income \$29,844

**Median Income** w/High School Diploma \$21,392

<b>Health</b> & Poverty	No Health Insurance Employed 8.9% Unemployed 29.9%		
<b>Gender</b> & Poverty High School Diploma Only	Median Earnings \$27,694	Median Earnings \$18,966	Of Those Families with Female Heads of Household and Children Present 61.1% Live in Poverty

US Poverty Rate: 15.5% • NYS Poverty Rate: 15.7% • Jefferson County Poverty Rate: 14.6%

518 Davidson Street

**City Population:** 

Population for whom poverty status is determined: Overall

26,333 Population Under 18 6,183 Population 25 & Over 16,634 Population over 65 3,208



### **Living In Poverty**

Individuals 24.2% 6,360 Children (Under 18) 39.2% 2,424 Adults 25+ 18.8% 3,128 Senior Citizens 65+ 7.4% 237 104 I NYSCAA Community Commons



### City of White Plains

Westchester Community Opportunity Program, Inc. (WestCOP)

www.westcop.org

~									
James and	Race &	White		8.2% (2,854)					
La martine	navu a	African Am		27.3% (1,858)					
	Poverty	Hispanic/L	atino 15	5.7% (3,115)					
		Educati	ON & Pove	rtv 🔊					
	Adult Population 25+: 40,448								
	Educational Attainment								
	No Degree	High School	Associate	Bachelors or Higher					
rty	13.7% (5,529)	17.4% (7,033)	19.2% (7,753)	49.8% (20,133)					
	Total*	Total*	Total*	Total*					
	22.2% (1,226)	13.3% (934)	8.6% (665)	4.9% (989)					
	Living in Poverty	Living in Poverty	Living in Povert	y Living in Poverty					
	\$	<b>Employ</b> & Poverty	ment	Median Income \$47,234					
/				Median Income					
		w/High School Diploma							
				\$30,588					
Y	<b>Health</b> & Poverty	No Health Insu Employed 17.2% Unemploye 27.7%	1						
	<b>Gender</b> & Poverty High School Diploma Only	Earnings Ea	Femal an	Those Families with le Heads of Household Id Children Present 28.3% Ye in Poverty					
	US Poverty Rate: 15.59	% • NYS Poverty Rate	: 15.7% • Westchester	County Poverty Rate: 9.8%					

2 Westchester Plaza Elmsford, NY 10523 914-592-5600

EST

VESTCHESTER COMMUNITY OPPORTUNITY PROGRAM, INC.

ESTCHES

City Population: 57,925

Population for whom povert status is determined: Overall 56,823 Population Under 18 11,775

Population 25 & Over **40,448** Population over 65 **8,404** 



**Living In Poverty** 

Individuals 11.9% 6,781 Children (Under 18) 18.9% 2,220 Adults 25+ 9.4% 3,814 Senior Citizens 65+ 8.3% 698

#### 💢 Community Commons

105 I NYSCAA

### **City of Yonkers**

Westchester Community Opportunity Program, Inc. (WestCOP)

www.westcop.org

		White	13.	5% (15,213)					
de seres	<b>Race &amp;</b>	African An		23.6% (8,314) 24.2% (17,075)					
6	Poverty	Hispanic/L							
	Education & Poverty         Adult Population 25+: 135,927								
:									
			nal Attainment						
	No Degree	High School	Associate	Bachelors or Higher					
erty	16.7% (22,711)	26.0% (35,348)	25.2% (34,201)	32.1% (43,667)					
	Total*	Total*	Total*	Total*					
	27.9% (6,324)	16.6% (5,862)	12.0% (4,095)	5.1% (2,235)					
	Living in Poverty	Living in Poverty	Living in Poverty	Living in Poverty					
	\$	<b>Employ</b> & Poverty	ment	Median Income \$43,422 Median Income					
0			w/ł	ligh School Diploma \$32,036					
Y	<b>Health</b> & Poverty	<b>No Health Inst</b> Employed 13.7% Unemploy 22.1%	b						
	<b>Gender</b> & Poverty High School	Median M	Female	hose Families with Heads of Household Children Present <b>36.5%</b>					
	Diploma Only	•	Live	e in Poverty					
	US Poverty Rate: 15.5	-	23,501	County Poverty Rate: 9.8%					

Westchester Community Deportunity Program, Inc 2 Westchester Plaza Elmsford, NY 10523

914-592-5600

ESTO

ESTCHES

**City Population:** 199,725

Population for whom pover status is determined: Overall 197,357 Population Under 18

42,968 Population 25 & Over 135,927 Population over 65 31,200



**Living In Poverty** 

Individuals 17.0% 33,471 Children (Under 18) 25.9% 11,147 Adults 25+ 13.6% 18,516 Senior Citizens 65+ 12.4% 3,866 106 I NYSCAA Community Commons

New York State Community Action Association 

www.nyscommunityaction.org

## Village of Hempstead

EOC of Nassau County

www.eoc-nassau.org

		-					
ZA I	Dooo o	White		20.4% (1,471)			
KH.	Race &	African A	Merican	16.5% (4,308)			
James	Poverty	Hispanic	/Latino	24.2% (5,981)			
		Fducat	<b>inn</b> e Pov	ertv			
550	Adult Population 25+: 34,581						
	Educational Attainment						
ion:				Pacholors	or Higher		
	No Degree 30.3% (10,488)	High School 28.7% (9,913)	ASSOCIATE 22.7% (7,836)		or Higher		
n poverty	Total*	Total*	Total*	Total*	,344)		
ined:	24.7% (2,592)	16.9% (1,675)	12.8% (1,005)		8)		
	Living in Poverty	Living in Pover					
		-	AGES MAY NOT ADD UP PRE				
18							
		Employ	mont				
/er	<b>V</b>	Employ	JIIGIIL				
		& Poverty		Median Inco			
				\$30,782			
				Median Inco			
				w/High School D	Diploma		
				\$27,994			
	Hoolth	No Health Ins					
	Health	Employ					
	& Poverty	28.2% Unemployed					
		44.2%	-				
	****. 2 70						
	Oender			Of Those Familie	s with		
ty	Gender		Fer	nale Heads of Ho	ousehold		
-,	o Dovortu			and Children Pr	esent		
033	& Poverty			40.00/			
3)	High School	Median	Median	40.9%			
83	Diploma Only	-	Earnings \$25,512	ive in Pov	verty		
40	LIS Poverty Pater 1	5 5% • NVS Poverty	Rate: 15.7% • Nassau	County Poverty Pr	ate: 6.0%		
÷	US FOVERLY Rate: 1	5.5% • NTS POVERLY	Rate. 15.770 ● NdSSdU	County Poverty Ka	ate. 0.0%		
,							



134 Jackson Street Hempstead, NY 11550 516-292-9710

> City Population: 55,454

Population for whom poverty status is determined: Overall

**54,390** Population Under 18 **14,015** Population 25 & Over **34,581** Population over 65 **5,151** 



#### **Living In Poverty**

Individuals 20.3% 11,033 Children (Under 18) 30.6% 4,283 Adults 25+ 16.3% 5,640 Senior Citizens 65+ 13.5% 693

## A Comparative Look at County Poverty Levels

The ten New York State counties with the greatest number of people living in poverty, from highest to lowest, are: Kings, Bronx, Queens, New York, Erie, Monroe, Suffolk, Westchester, Nassau, and Onondaga. The ten counties with the highest percentage of the population living in poverty, from highest to lowest, are: Bronx, Kings, Montgomery, Tompkins, Chautauqua, Franklin, St. Lawrence, Oswego, New York, and Cattaraugus.

County	Number in Poverty	Rank by Number	Percent in Poverty	Rank by Percent
Albany	37,749	14	12.92%	40
Allegany	7,284	46	17.07%	13
Bronx	427,715	2	30.53%	1
Broome	32,624	16	17.42%	11
Cattaraugus	13,265	29	17.46%	10
Cayuga	8,494	41	11.39%	51
Chautauqua	24,410	19	19.4%	5
Chemung	13,179	30	15.94%	18
Chenango	7,468	45	15.39%	21
Clinton	11,865	32	16.14%	17
Columbia	7,605	44	12.7%	42
Cortland	6,209	50	13.75%	35
Delaware	6,987	49	15.85%	19
Dutchess	25,562	18	9.15%	58
Erie	132,072	5	14.74%	26
Essex	3,638	59	10.07%	56
Franklin	8,706	40	19.23%	6
Fulton	8,861	37	16.7%	14
Genesee	7,245	47	12.45%	44
Greene	5,826	52	12.97%	38
Hamilton	526	62	11.28%	52
Herkimer	8,738	38	14.01%	33
Jefferson	16,236	26	14.58%	29
Kings	587,518	1	22.73%	2
Lewis	3,750	58	14.02%	32
Livingston	8,720	39	14.89%	24
Madison	7,932	42	11.86%	49
Monroe	107,724	6	14.86%	25
Montgomery	10,014	35	20.61%	3
Nassau	80,282	9	6%	61

108 I NYSCAA

County	Number in Poverty	Rank by Number	Percent in Poverty	Rank by Percent
New York	279,847	4	17.62%	9
Niagara	28,523	17	13.62%	36
Oneida	36,789	15	16.67%	15
Onondaga	68,285	10	15.19%	22
Ontario	10,898	33	10.29%	55
Orange	46,342	12	12.65%	43
Orleans	6,089	51	15.58%	20
Oswego	21,100	21	18.31%	8
Otsego	9,106	36	16.32%	16
Putnam	5,061	54	5.16%	62
Queens	334,149	3	14.63%	27
Rensselaer	19,064	23	12.37%	46
Richmond	60,530	11	12.94%	39
Rockland	46,128	13	14.51%	30
Saratoga	14,193	28	6.43%	60
Schenectady	18,055	25	11.96%	47
Schoharie	4,273	56	14.14%	31
Schuyler	2,617	61	14.63%	28
Seneca	3,952	57	12.38%	45
St. Lawrence	19,107	22	19.2%	7
Steuben	14,558	27	15.08%	23
Suffolk	106,499	7	7.25%	59
Sullivan	12,479	31	17.11%	12
Tioga	5,405	53	10.99%	54
Tompkins	18,133	24	20.07%	4
Ulster	22,480	20	13.02%	37
Warren	7,079	48	11.06%	53
Washington	7,627	43	12.87%	41
Wayne	10,761	34	11.9%	48
Westchester	92,600	8	9.79%	57
Wyoming	4,312	55	11.53%	50
Yates	3,319	60	13.9%	34

This data from the US Census Bureau's American Communities Survey (ACS) report S1701 - Poverty Status in the Past 12 Months, 2012 - 2016 five year estimates. (factfinder2.census.gov)

Albany Albany Community Action Partnership 333 Sheridan Ave Albany, New York, 12206 http://www.albanycap.org (518) 463-3175

Allegany ACCORD Corporation 84 Schuyler Street Belmont, New York, 14813 http://www.accordcorp.org/ (585) 268-7605

Bronx New York City Department Of Youth And Community Development 2 Lafayette Street, 18th Floor New York, New York, 10007 http://www.nyc.gov/html/dycd/ (646) 343-6450

Broome Opportunities for Broome, Inc. 5 West State St. Binghamton, New York, 13901 http://www.ofbonline.org (607) 723-6493

Cattaraugus Cattaraugus Community Action, Inc. 25 Jefferson Street Salamanca, New York, 14779 http://www.ccaction.org/ (716) 945-1041

Cayuga Cayuga/Seneca Community Action Agency, Inc. 89 York Street, Suite 1 Auburn, New York, 13021 http://www.cscaa.com (315) 255-1703

Chautauqua Chautauqua Opportunities, Inc 17 W. Courtney Street Dunkirk, New York, 14048 http://www.chautauquaopportunities.com/ (716) 366-3333 Chenango Opportunities for Chenango, Inc. 44 West Main Street Norwich, New York, 13815 http://www.ofcinc.org/ (607) 334-7114

Clinton JCEO of Clinton and Franklin Counties, Inc. 54 Margaret Street Plattsburgh, New York, 12901 http://www.jceo.org/ (518) 561-6310

Columbia Columbia Opportunities, Inc. 540 Columbia St. Hudson, New York, 12534 http://www.columbiaopportunities.org/ (518) 828-4611

Cortland Cortland County Community Action Program, Inc. / CAPCO 32 North Main Street Cortland, New York, 13045 http://www.capco.org/ (607) 753-6781

Delaware Delaware Opportunities, Inc. 35430 State Highway 10 Hamden, New York, 13782 http://www.delawareopportunities.org/ (607) 746-1600

Dutchess Community Action Partnership for Dutchess County 77 Cannon Street Poughkeepsie, New York, 12601 http://www.dutchessCAP.org (845) 452-5104 Erie Community Action Organization of Erie County, Inc. 45 Jewett Ave, Ste 150 Buffalo, New York, 14214 http://www.caoec.org/ (716) 881-5150

Essex Adirondack Community Action Programs, Inc. 7572 Court Street, Suite 2, P.O. Box 848 Elizabethtown, New York, 12932 http://acapinc.org (518) 873-3207

Franklin JCEO of Clinton and Franklin Counties, Inc. 54 Margaret Street Plattsburgh, New York, 12901 http://www.jceo.org/ (518) 561-6310

Fulton Fulmont Community Action Agency, Inc. Park St. County Annex Bldg., P.O. Box 835 Fonda, New York, 12068 http://www.fulmont.org/index.shtml (518) 853-3011

Genesee Community Action of Orleans & Genesee 409 East State Street Albion, New York, 14411 http://www.caoginc.org (585) 589-5606

Greene Community Action of Greene County, Inc. 7856 Route 9W Catskill, New York, 12414 http://www.cagcny.org (518) 943-9205

Hamilton Warren-Hamilton Counties Community Action Agency 190 Maple Street Glens Falls, New York, 12801 http://www.wahacaa.org/ (518) 793-0638 Herkimer Mohawk Valley Community Action Agency, Inc. 9882 River Road Utica, New York, 13502 http://www.mvcaa.com/ (315) 624-9930

Jefferson Community Action Planning Council of Jefferson County, Inc. 518 Davidson Street Watertown, New York, 13601 http://www.capcjc.org (315) 782-4900

Kings New York City Department Of Youth And Community Development 2 Lafayette Street, 18th Floor New York, New York, 10007 http://www.nyc.gov/html/dycd/ (646) 343-6450

Lewis Lewis County Opportunities, Inc. 8265 State Rte. 812 Lowville, New York, 13367 http://www.lewiscountyopportunities.com (315) 376-8202

Livingston Office of Workforce Development 6 Court Street, Room 305 Geneseo, New York, 0 http://co.livingston.state.ny.us/planning.htm (585) 243-7550

Madison Community Action Partnership For Madison County, Inc. 3 East Main Street, PO Box 249 Morrisville, New York, 13408 http://www.capmadco.org/ (315) 684-3144

Monroe Action for a Better Community, Inc. 550 East Main Street Rochester, New York, 14604 http://www.abcinfo.org/ (585) 325-5116 Monroe PathStone 400 East Avenue Rochester, New York, 14607 http://pathstone.org/ (585) 340-3300

Montgomery Fulmont Community Action Agency, Inc. Park St. County Annex Bldg., P.O. Box 835 Fonda, New York, 12068 http://www.fulmont.org/index.shtml (518) 853-3011

Nassau EOC of Nassau County 134 Jackson Street Hempstead, New York, 11550 http://www.eoc-nassau.org/ (516) 292-9710

New York New York City Department Of Youth And Community Development 2 Lafayette Street, 18th Floor New York, New York, 10007 http://www.nyc.gov/html/dycd/ (646) 343-6450

New York City New York City Department Of Youth And Community Development 2 Lafayette Street, 18th floor New York, New York, 10007 http://www.nyc.gov/html/dycd/ (646) 343-6450

Niagara Niagara Community Action Program, Inc. 1521 Main Street Niagara Falls, New York, 14305 http://www.niagaracap.org (716) 285-9681

Oneida Mohawk Valley Community Action Agency, Inc. 9882 River Road Utica, New York, 13502 http://www.mvcaa.com/ (315) 624-9930 Onondaga PEACE, Inc. 217 S Salina Street, 2nd Floor Syracuse, New York, 13202 http://www.peace-caa.org/ (315) 470-3300

Ontario Action for a Better Community, Inc. 550 East Main Street Rochester, New York, 14604 http://www.abcinfo.org/ (585) 325-5116

Orange RECAP 40 Smith Street Middletown, New York, 10940 http://www.recap.org/ (845) 342-3978

Orleans Community Action of Orleans & Genesee 409 East State Street Albion, New York, 14411 http://www.caoginc.org (585) 589-5606

Oswego Oswego County Opportunities, Inc. 239 Oneida Street Fulton, New York, 13069 http://www.oco.org/ (315) 598-4717

Otsego Opportunities for Otsego, Inc. 3 West Broadway Oneonta, New York, 13820 http://www.ofoinc.org/ (607) 433-8000

Putnam Westchester Community Opportunity Program, Inc. 2 Westchester Plaza Elmsford, New York, 10523 http://www.westcop.org/ (914) 592-5600

111 I NYSCAA

Queens New York City Department Of Youth And Community Development 2 Lafayette Street, 18th Floor New York, New York, 10007 http://www.nyc.gov/html/dycd/ (646) 343-6450

Rensselaer CEO 2331 Fifth Avenue Troy, New York, 0 http://www.ceoempowers.org/ (518) 272-6012

Richmond New York City Department Of Youth And Community Development 2 Lafayette Street, 18th Floor New York, New York, 10007 http://www.nyc.gov/html/dycd/ (646) 343-6450

Rockland WestCOP at Rockland Community Action Partnership 37 Clove Avenue Haverstraw, New York, 10927 http://www.westcop.org/ (845) 553-9118

Saratoga Saratoga County EOC, Inc. 39 Bath Street, PO Box 169 Ballston Spa, New York, 12020 http://www.saratogaeoc.org/ (518) 288-3206

Schenectady Schenectady Community Action Program, Inc. 913 Albany Street Schenectady, New York, 12307 http://www.scapny.org (518) 374-9181

Schoharie Schoharie County Community Action Program, Inc. 795 East Main St Suite 5 Cobleskill, New York, 12043 http://www.sccapinc.org (518) 234-2568 Schuyler Economic Opportunity Program of Chemung and Schuyler Counties 650 Baldwin Street Elmira, New York, 14901 http://www.cseop.org/ (607) 734-6174

Seneca Cayuga/Seneca Community Action Agency, Inc. 89 York Street, Suite 1 Auburn, New York, 13021 http://www.cscaa.com (315) 255-1703

St. Lawrence St. Lawrence County Community Development Program, Inc. One Commerce Lane Canton, New York, 13617 http://www.slccdp.org (315) 386-1102

Statewide PathStone 400 East Avenue Rochester, New York, 14607 http://pathstone.org/ (585) 340-3300

Steuben Pro Action of Steuben and Yates, Inc. 117 E Steuben Street Bath, New York, 14810 http://www.proactioninc.org/ (607) 776-2125

Suffolk EOC of Suffolk 31 West Main St., Ste 300 Patchogue, New York, 11772 http://www.eoc-suffolk.com/ (631) 289-2124

Sullivan CACHE, Inc. / Community Action Commission to Help the Economy, Inc. 63 South Main Street Liberty, New York, 0 http://www.sullivancountycache.org/ (845) 292-5821 Tioga Tioga Opportunities, Inc. 9 Sheldon Guile Blvd. Owego, New York, 13827 http://www.tiogaopp.org/ (607) 687-4222

Tompkins Tompkins Community Action, Inc. 701 Spencer Road Ithaca, New York, 14850 http://www.tcaction.org (607) 273-8816

Ulster Ulster County Community Action, Inc. 70 Lindsley Avenue Kingston, New York, 12401 http://www.uccac.org/ (845) 338-8750

Warren Warren-Hamilton Counties Community Action Agency 190 Maple Street Glens Falls, New York, 12801 http://www.wahacaa.org/ (518) 793-0638

Washington Washington County EOC, Inc. 383 Broadway Fort Edward, New York, 12828 http://www.washingtoncountyeoc.com (518) 746-2390

Wayne Wayne County Action Program, Inc 159 Montezuma Street Lyons, New York, 14489 http://www.waynecap.org/ (315) 665-0131

Westchester Westchester Community Opportunity Program, Inc. 2 Westchester Plaza Elmsford, New York, 10523 http://www.westcop.org/ (914) 592-5600 Westchester Yonkers Community Action Program, Inc. 20 South Broadway, Suite 420 Yonkers, New York, 10701 http://www.YonkersCAP.org/ (914) 423-5905

Wyoming Wyoming County Community Action, Inc. 6470 Route 20A, Suite 1 Perry, New York, 14530 http://www.wccainc.org/ (585) 237-2600

Yates Pro Action of Steuben and Yates, Inc. 117 E Steuben Street Bath, New York, 14810 http://www.proactioninc.org/ (607) 776-2125

#### Maps:

On each county profile page, the map of NYS is included, with the county highlighted in red. The inset map shows the county map with the county seat noted. On city profile pages, the map of NYS is again included, with the county highlighted in grey and the cities noted in red. Inset map is the county, with cities noted.

#### **Population Data:**

The population is the official count of people from the US Census Bureau's (USCB) BO1003 report.

The Population for Whom Status is Determined reflects the size of census samples and is provided in USCB report S1701.

#### **Poverty Data:**

The poverty rate includes all individuals living in poverty. The numbers are then broken down in three other categories: children under 18, adults over 25 and adults over 65.

The percentage of each group living in poverty is followed by the number of individuals that percentage represents.

Families in Poverty Data is from USCB Report S1702 and indicates the percentage of all families with a female head of household and at least one child under 18 who is living in poverty.

ALL Census Reports cited are from the American Communities Survey FIVE year estimates (2012 - 2016). Access these reports at: <u>factfinder2.census.gov</u>



#### Please see <u>census.gov</u> for more specific definitions for any of the data sourced from USCB reports.

### Race & Poverty Data

Data on race is based on self-identification. There are a minimum of five categories from which to select, including White and Black/African American. People are able to selfidentify as more than one race. People who identify their origin as Hispanic, Latino or Spanish may be of any race. The data is from USCB Report S1701.



**Education & Poverty Data** 



The top numbers provided, next to the dark blue squares, indicate the total for each category, as a percentage of the entire population and number of individuals. The number below, next to the lighter square, shows the percentage of all people in that category living in poverty and total number of individuals that indicates. This data is from USCB Report S1701.

### Income & Poverty Data



**Median Income** - Total income is the sum of the amounts reported for wage/salary income, self employment income, interest, dividends, rental income, royalty income, income from estates or trusts, Social Security or Railroad Retirement income, Supplementary Social Security, public assistance or welfare payments, retirement/survivor/disability pensions and all other income. The data is from USCB Report S1501.

Living Wage - The wage listed is the wage an individual would need to earn as the sole provider for a household consisting of themselves and one child based on the typical expenses in that county or city. This wage is a minimum estimate of the cost of living for a low wage family. Data from Massachusetts Institute of Technology Living Wage Calculator (livingwage.mit.edu), released in January, 2018.

**Hourly Wage -** The hourly rate listed is that which one person would need to earn working year round, 40 hours per week in order to afford a two bedroom apartment at the fair market rate (FMR) for that county, assuming 30% of income is spent on housing. Data is provided by the National Low Income Housing Coalition's report: Out of Reach 2016 (www.nlihc.org).

# Health & Poverty

Based on self reporting this includes people who have: insurance from a current/former employer, insurance purchased directly from an insurance company, Medicare, Medicaid, Medical Assistance, any government assistance plan for people with low income or disability, TRICARE or military health care, VA, Indian Health Service or any other type of health insurance or health coverage plan. Data from USCB Report S2701.

# Free/Reduced



Of students who attend public schools where National School Lunch Program (NSLP) is o ered, the percentage of enrollment that is eligible for free or reduced lunches. This does not represent those attending charter schools or schools that do not administer NSLP. Data from New York State Education Department (NYSED), reporting students eligible for NSLP during January 2017.

**Female Head of Household** Of all households with a female head of household and children under 18, this is the percentage living in poverty. The data is from USCB Report S1702.



114 I NYSCAA Community Commons

## **Resources & Partners**



NYSCAA (New York State Community Action Association) was created in 1987 to provide New York State Community Action Agencies with information,

professional development and technical assistance to enhance their capacity to serve as effective, responsive community resources. Through statewide legislative advocacy, training and technical assistance, peer support, networking, information technology services, capacity building, recognition and information exchange NYSCAA serves the collective interests of its members. NYSCAA convenes an annual Symposium on Poverty and Economic Security as well as a statewide professional development conference and is the lead for national R.P.I.C. for Region 2, NY, NJ, PR & USVI.



The Community Action Partnership is the nonprofit, national membership organization representing the interests of the 1,100 Community Action Agencies (CAAs) across the country that annually help 17 million low-income Americans achieve economic security. To learn more, visit www. communityactionpartnership.org.



New York State, Department of State, Division of Community Services administers the Community Services Block Grant [CSBG] program in New York State. The Governor, in accordance with current federal statute, designated DOS as lead agency for CSBG

administration. DCS provides direction and support for local development and implementation of comprehensive, integrated services in accordance with the mission of CSBG and in compliance with applicable state and federal statutes and regulations. For more information, visit DOS.NY.GOV/DCS.



Community Commons is a place where data, tools, and stories come together to inspire change and improve communities. We provide public access to thousands of meaningful data layers that allow mapping and reporting capabilities so you can thoroughly explore community health. As a mission driven organization, the technology and resources that we develop directly provide innovation for the future. We aim to make our custom tools publicly available whenever possible and our partners understand and support this public-good mission.



New York State Annual Poverty Report

## New York State Community Action Association

Karla Digirolamo, CEO, New York State Community Action Association kdigirolamo@nyscommunityaction.org

**Contact Us:** 

New York State Community Action Association 2 Charles Blvd, Guilderland, New York, 12084 518-690-0491 info@nyscommunityaction.org

Funding support for this report comes from the Community Services Block Grant provided to New York State Community Action Association by the New York State Department of State, Division of Community Services



Copyright @ 2018 New York State Community Action Association